

2023-2024 BOARD OF EDUCATION SUPERINTENDENT'S BUDGET RECOMMENDATION Crystal Hill, Interim Superintendent • March 28, 2023

## Overview

An Open Letter from the Superintendent	1
Executive Summary	
Charlotte-Mecklenburg Board of Education	3
Vision, Mission, Core Beliefs and Commitments	4
CMS Goals and Guardrails	5
CMS Organization Chart	7
Proposed Budget – Sources and Uses	8
Proposed Budget – Comparison to Prior Year	9
Budget Process Calendar	10

## Proposed Operating Budget

Summary of Changes to 2022-23 Base Budget	
Proposed Program Changes	
Departmental Budgets by Funding Source	
Revenue Categories by Funding Source	
Proposed Budget by Revenue Category	
Fund Descriptions and Structure	
Expenditures by Funding Source	
Detail Expenditures by Funding Source	
Aligning Resources to Excellence Pillars	

## **Proposed County Appropriation**

Detail of Changes to 2022-23 County Appropriation	
Proposed County Appropriation by Function and Category	
Proposed County Appropriation by Major Function	40-47

## Capital Outlay/Leases

Fund Description	. 48
Schedule of Revenues and Expenditures	. 49
Lease/Installment Contracts & Debt Management	

## **Enterprise Programs**

School Nutrition Services	
Program Description	52
Schedule of Revenues, Expenses and Changes	53
Comparison of Meal Prices	54
After-School Enrichment Program	
Program Description	55
Schedule of Revenues, Expenses and Changes	

## **Results and Accountability**

Academic Achievement5	8-65
Understanding the Budget	66
School Budget and Fiscal Control	
Budget Process, Administration and Management7	7-80

## **Trends and Statistics**

Key Statistics	
Student Population Trends	83-87
Six Year Enrollment Comparison by Grade Level	
Six Year Expenditure Comparison	
Comparative Expenditures by Funding Source	91
Comparative Expenditures Percentage by Funding Source	
Comparative Expenditures by Major Function	93
Instruction Takes Top Priority	94
Comparative Expenditures by Object Code	95
Primary Investment In Our People	
Summary of Staffing	97
Summary of Staffing Details	

## Administrative & Central Support

Organizational Chart	
Administrative & Central Support Totals: Expenditures	
Administrative & Central Support Totals: Sources and Uses	
Office of the Superintendent of Schools	
Office of General Counsel and Board Services	
Office of Compliance and Ethics	
Financial Services	
Chief of Staff	
Community Relations & Engagement	
Communications Services	
Human Resources Services	
Technology Services	
Student Technology Services/Placement/Records	122-123

## **Operational Service**

Organizational Chart	125-126
Operational Services Totals: Expenditures	128
Operational Services Totals: Sources and Uses	129
Chief of Operations	130-131
Graphic Production Center	
Building Services	
Real Estate & Architecture	
Planning	
Inventory Management	140-141
Safety, Environmental Health, and Risk Management	
Transportation	144-145
CMS Police Department	146-147
Community Use of Facilities	
Enterprise Funds Program Support	

## Learning Services

Organizational Chart	
Learning Services Totals: Expenditures	156
Learning Services Totals: Sources and Uses	157
Academic Services	
Department Educational Leadership	160-161
Office of Equity and School Performance	162-163
Learning and Teaching Pre-K-5	164-165
Elementary Curriculum	166-167
K-12 Literacy	168-169
North Carolina Pre-K Program	170-171
Bright Beginnings Pre-K Program	172-173
Learning and Teaching 6-12	174-175
Secondary Curriculum	176-177
Advanced Studies	178-179
Virtual Learning & Media Services	
Drivers Education	
Fine Arts	184-185
Learning Communities	
Federal Programs	
Exceptional Children Services	190-191
Student Services/Student Wellness and Academic Support	192-193
Multilingual Learners	194-195
Athletics, Health and Physical Education	196-197
Student Discipline and Behavior Support	198-199
Accountability Services	200-201
Career and Technical Education	202-203
ROTC Program	204

## Schools

Schools: Expenditures	
Schools: Sources and Uses	
School Administration Support Services	
Classroom Teachers	
Support Positions	
Assistants	
Charter Schools	211

# Federal COVID Response Funding

ESSER Progress Update – Excerpts from Board Presentation	213-223
ESSER I, II, III – COVID Funding Updates	224-231

## Appendices

Glossary of Terms	233-239
2022-23 School Allotment Formulas (Non-personnel)	
School Allotment Formulas	
State Teacher Salary Schedule – Non-NBPTS	
State Teacher Salary Schedule – NBPTS	249-250
State Psychologist Salary Schedule	
ASEP, Tutor, Title I, and AVID Program Salary Schedule	
Coaching Stipends Comparative Data	

# **Overview**



## CHARLOTTE-MECKLENBURG BOARD OF EDUCATION

An open letter from the interim superintendent

Dear Charlotte-Mecklenburg Schools community,

As we approach the 2023-2024 school year, I want to take a moment to share with you our plans and priorities for the upcoming year. At Charlotte-Mecklenburg Schools, our mission is to be the leader in educational excellence so students can reach their full potential. To achieve this mission, we have prepared an operating budget that puts excellence at the forefront and meets the most important needs of our students.

Our leadership team started by evaluating the systems and initiatives needed to achieve our goals and guardrails. We aligned our work to the four pillars of excellence: academic excellence, people excellence, operational excellence, and engagement excellence. By doing so, we are developing a district culture of organizational excellence that ensures student success, empowers our employees, and streamlines our operations, while nurturing an interconnected ecosystem of families, community, organizations, and corporations.

We understand that it is important to include all stakeholders in the preparation of our budget. That's why we expanded the scope of engagement opportunities, so families, staff, partners, community, and board of education members could participate. We listened to their input, values, and concerns, and their voices were essential in determining our priorities and project resources.

In our budget development process, we evaluated our current investments and redirected funding where necessary. To maximize our resources, we looked first to our state allocations and one-time COVID relief funding. Most of the new investments using the federal relief funding are targeted toward addressing student needs and in support of academic excellence. To fully execute our plan of action, our budget requires an increase in the appropriation from Mecklenburg County of \$39 million. This funding will allow us to maintain our current level of services while supporting student growth, new schools, employee investment, and new investments to improve risk management and enhance cyber defense.

All residents of Mecklenburg County deserve visibility into our budget and associated initiatives. That's why we publish all initiatives for the 2023-24 school year in our Charlotte-Mecklenburg Schools Annual Plan. Each initiative will have clear objectives and associated metrics, and all initiatives will be monitored on a regular cadence with reporting available on our district's website.

We have developed the strategies necessary to deliver on the success of our students as measured by the goals and guardrails. Approval of the proposed budget is vital for meeting those goals and delivering on our commitment to excellence. We will continue to work tirelessly to provide our students with the education they deserve and prepare them for a successful future.

Thank you for your continued support and partnership.

Sincerely,

Dr. Crystal Hill Interim Superintendent Charlotte-Mecklenburg Schools

As the U.S. continues to emerge from the COVID-19 crisis, so does Charlotte-Mecklenburg Schools. While the pandemic presented numerous challenges for students, educators and families, Charlotte-Mecklenburg Schools remains steadfast in its commitment to providing a high-quality education to all students. As we move forward, the district is addressing post-pandemic deficiencies while molding a unified vision for the district.

Our aim is to create an innovative, inclusive, student-centered environment that supports the development of independent learners. This vision is rooted in the belief that all students have the potential to succeed, and that it is the district's responsibility to provide the resources and support necessary to make this a reality.

To achieve this vision, the district is focused on several key initiatives, prioritizing the well-being of students, educators, and families. This includes providing resources and support for mental health, as well as addressing any academic gaps that may have emerged during the pandemic.

In order to achieve the best outcomes, district leadership has aligned projects and initiatives with four pillars of excellence – academic excellence, people excellence, operational excellence and engagement excellence. These pillars are designed to create a culture that meets the greatest needs of students, empowers employees, optimizes operations, and invests in families and the community. Together, they form the foundation of the district's commitment to organizational excellence and student success.

The proposed 2023-2024 operating budget was prepared with this vision in mind and incorporates the best thinking of staff, families, partners and community members. The district is requesting an increase of \$39 million from Mecklenburg County to support four areas: sustaining operations, investing in our employees, student growth and additional space, and program expansion and new initiatives.

• **Sustaining operations**: The district seeks \$757,610 to maintain the same level of services it currently provides. These funds will cover contract increases for School Resource Officers and rising fuel costs.

• **Investing in our employees**: This investment will allow CMS to provide the same salary increase for locally paid staff as the state will provide for state paid employees and to make pay adjustments to keep the district competitive in hiring. It will also cover anticipated state-mandated increases in the employer-paid portions of health insurance and retirement rates. The total request for employee investment comes to \$28.8 million.

• **Student growth and additional space**: CMS requests \$6.8 million to pay for the increase in charter school enrollment. The request also includes \$1.6 million, which will cover staffing and operating costs for two new schools. The total request for student growth and additional space is \$8.4 million.

• **Program expansion and new initiatives**: The district requests a total of \$1.1 million, of which \$839,677 will go towards Enhanced Cyber Defense and \$214,803 will provide support in the Office of Compliance and Ethics.

The proposed budget reflects a commitment to the success and well-being of every student of Charlotte-Mecklenburg Schools. Investing in student achievement is the best investment in the future of the community. We look forward to continuing to work with you to provide the best possible education for our students.



# Charlotte-Mecklenburg Board of Education



Chairperson, At-Large Elyse Dashew 704-591-1594 elysec.deshew@cms.k12.nc.us



Vice Chairperson, District 4 Stephanie Sneed 980-240-2028 stephaniem.sneed@cms.k12.nc.us



At-Large Jennifer De La Jara 980-272-1965 Jennifer1.delajara@cms.k12.nc.us



At-Large Lenora Sanders-Shipp 980-202-1823 I1.sanders-shipp@cms.k12.nc.us



District 1 Melissa Easley 980-236-0711 melissam.easley@cms.k12.nc.us



District 2 Thelma Byers-Bailey 980-343-6207 thelmab.bailey@cms.k12.nc.us



District 3 Gregory "Dee" Rankin 980-343-9932 gregoryd.rankin@cms.k12.nc.us



District 5 Lisa C. Cline 980-343-0661 lisac.cline@cms.k12.nc.us

### **Board of Education Office**

600 E. Fourth Street • Charlotte, NC 28202 980-343-5139 (Office) • 980-343-7128 (Fax) Courier #836



District 6 Summer L. Nunn 704-228-6582 summerl.nunn@cms.k12.nc.us



Elyse C. Dashew, Chairperson, At-Large elysec.dashew@cms.k12.nc.us

Stephanie Sneed, District 4, Vice Chairperson stephaniem.sneed@cms.k12.nc.us

> Jennifer De La Jara, At-Large Jennifer1.delajara@cms.k12.nc.us

Lenora Sanders Shipp, At-Large I1.sanders-shipp@cms.k12.nc.us

Melissa Easley, District 1 melissam.easley@cms.k12.nc.us

Thelma Byers-Baily, District 2 thelmab.bailey@cms.k12.nc.us

Gregory "Dee" Rankin, District 3 gregoryd.rankin@cms.k12.nc.us

> Lisa C. Cline, District 5 lisac.cline@cms.k12.nc.us

Summer L. Nunn, District 6 summerl.nunn@cms.k12.nc.us

# 🖘 VISION 🖘

The vision of Charlotte-Mecklenburg Schools is to lead the community in educational excellence, inspiring intellectual curiosity, creativity, and achievement so that all students reach their full potential.

# 🖘 MISSION 🛸

The mission of Charlotte-Mecklenburg Schools is to create an innovative, inclusive, student-centered environment that supports the development of independent learners.

# 🛸 CORE BELIEFS 🛸

## We believe that:

- Public education is essential to democracy and necessary for economic opportunity, mobility and the broader public good.
- We are responsible for building and maintaining a high performing school district.
- Each student is uniquely capable and deserves an engaging, relevant, and challenging educational experience.
- Our principals and teachers make the critical difference in student achievement and building a positive school community.
- The school system, families and communities are necessary partners in ensuring the academic, social, emotional and behavioral success of our students.

## Based on these Core Beliefs, we are committed to:

- Providing a clear Theory of Action and an effective Superintendent to lead its implementation.
- Ensuring that all students achieve their full potential.
- Ensuring that each student has an effective teacher.
- Ensuring that an effective principal leads every school.
- Giving all students access to a well-rounded, rigorous curriculum that is evidence-based and data-informed.
- Preparing all students to be successful in institutions of higher learning or the workforce.
- Creating safe and orderly working and learning environments.

- Securing and allocating the necessary resources to pursue our vision and mission.
- Operating effectively and efficiently with fiscal accountability.
- Embracing our community's diversity and using it to enhance the educational environment.
- Providing and encouraging engagement opportunities for all students' families.
- Partnering with community members to maximize student learning.




Charlotte-Mecklenburg Government Center | 600 East Fourth Street, Fifth Floor | Charlotte, NC 28202 | 980-343-5139 | 980-343-7128 fax

# **GOALS AND GUARDRAILS**


## GOALS

### **3RD GRADE ENGLISH/LANGUAGE ARTS**



The percent of Black and Hispanic 3rd grade students combined who score at the College and Career Ready (CCR) level - a 4 or 5 - in English Language Arts (ELA) will increase from 15.9% in October 2021 to 50%, by October 2024.

### **HIGH SCHOOL MATH I**



The percent of high school students who score at the College and Career (CCR) level - a 4 or 5 - in Math 1 (grades 9-12) will increase from (4.5%) in October 2021 to 25% in October 2024.

### **HIGH SCHOOL ENDORSEMENTS**

2022: 36.7% 2024: 75%

The percent of graduates earning a state high school endorsement will increase from 61.2% in June 2021 to 75% by June 2024.



The percent of schools who met or exceeded expected Educator Value Added Assessment System (EVAAS) growth will increase from 71.7% in October 2019 to 95% by October 2024.

## **GUARDRAILS**



## EQUITABLE TREATMENT

The superintendent will not allow inequitable treatment of students.

- » Decrease the percent of teachers teaching out of certification from 13.8% to 10% by June 2024.
- >> Increase the percent of schools with a substitute teacher fill rate of 70% or higher from 5.6% to 25% by June 2024.
- » Decrease Out-of-School Suspension (OSS) disproportionately for Black students from 31.4 percentage points to 23 percentage points.



### ACCESS TO COURSE OFFERINGS THAT ARE RICH, DIVERSE AND RIGOROUS

The superintendent will not deprive students of access to a curriculum that is rich, diverse, and rigorous.

- » Increase the percent of high school graduates taking and passing at least one college-level course (Advanced Placement (AP)/ International Baccalaureate (IB)/Dual Enrollment/Cambridge and/ or a 300 or 400 level Career and Technical Education (CTE) course) from 58% to 75% by June 2024.
- » Increase the percent of students in grades 6-12 participating in a World Languages course from 35.6% in middle school and 50% in high school, respectively, to 50% in middle school and 55% in high school by June 2024.
- Increase the percent of students in grades 6-12 participating
   taking one or more Visual or Performing Arts courses from 77.6%
   in middle school and 38.2% in high school to 80% in middle
   school and 40% in high school by June 2024.

### SOCIAL-EMOTIONAL HEALTH, WELLNESS AND DEVELOPMENT

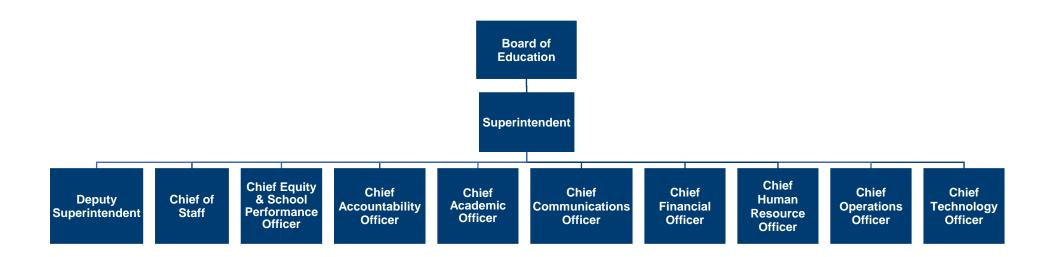
The superintendent will not neglect student social/emotional health and development.

- » Increase the percent of students reporting a positive self-perception of their self-efficacy on the Fall Panorama Screener from 61% (in Grades 3-5) and 43% (in Grades 6-12) to 68% (in Grades 3-5) and 50% in (Grades 6-12) in September 2023.
- » Increase the percent of students reporting a positive self-perception of their self-management on the Fall Panorama Screener from 72% (in Grades 3-5) and 70% (in Grades 6-12) to 75% (in Grades 3-5) and 80% (in Grades 6-12) in September 2023.
- » Increase the percent of students reporting a positive self-perception of their engagement in school on the Fall Panorama Screener from 66% (in Grades 3-5) and 30% (in Grades 6-12) to 72% (in Grades 3-5) and 40% (in Grades 6-12) in September 2023.



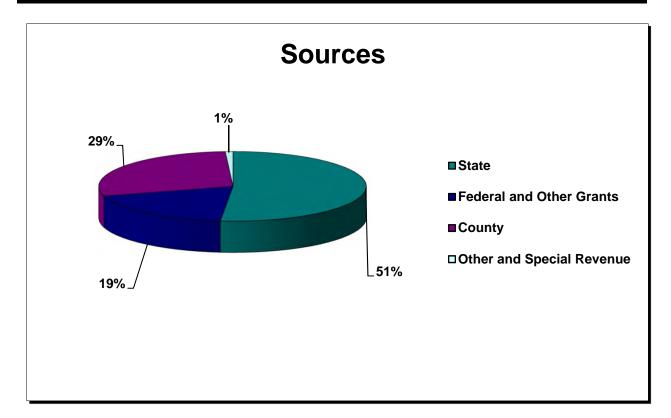
This page left blank intentionally.

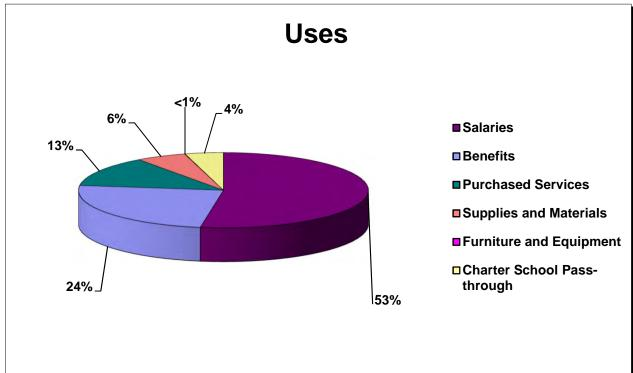
# ORGANIZATIONAL CHART CMS LEADERSHIP





# 2023-24 PROPOSED BUDGET: SOURCES AND USES





## 2023-24 PROPOSED CURRENT EXPENSE BUDGET: COMPARISON TO PRIOR YEAR

		<u></u>	
	2023-24 Proposed Budget	2022-23 Adopted Budget	% Change
REVENUES			
State of North Carolina	\$ 1,075,906,815	\$ 1,020,795,485	5.4%
Federal and Other Grants	396,894,726	545,917,140	-27.3%
Mecklenburg County Appropriation	596,915,849	557,956,214	7.0%
Other and Special Revenue	19,384,867	18,480,147	<u>4.9%</u>
TOTAL REVENUES	<u>\$ 2,089,102,257</u>	<u>\$2,143,148,986</u>	-2.5%
EXPENDITURES			
Instructional			
Regular Instructional	888,052,635	884,521,261	0.4%
Special Populations	231,948,032	238,985,701	-2.9%
Alternative Programs and Services	233,582,868	285,737,725	-18.3%
Co-Curricular	7,123,904	6,920,552	2.9%
School-Based Support	117,253,870	116,387,121	<u>0.7%</u>
Total Instructional	1,477,961,308	1,532,552,360	-3.6%
Instructional Support			
Support and Development	15,658,690	14,162,087	10.6%
Special Population Support and Development	4,607,810	4,527,489	1.8%
Alternative Programs Support and Development	10,939,861	10,139,690	7.9%
System-wide Pupil Support	4,960,038	4,867,529	<u>1.9%</u>
Total Instructional Support	36,166,398	33,696,795	7.3%
Operations			
Technology Support	20,361,708	23,221,664	-12.3%
Operational Support	285,441,117	277,801,437	2.8%
Financial and Human Resource Services	29,748,936	29,083,784	2.3%
Accountability	6,864,160	11,921,970	-42.4%
Community Services	605,878	1,003,416	-39.6%
Nutrition Services	812,242	3,626,521	-77.6%
Unbudgeted Funds	1,060,648	24,595,839	-95.7%
Other	19,615,295	9,353,331	<u>109.7%</u>
Total Operations	364,509,985	380,607,961	-4.2%
Leadership			
Policy, Leadership and Public Relations	22,705,178	21,666,551	4.8%
School Leadership Services	98,580,519	92,260,915	<u>6.8%</u>
Total Leadership	121,285,697	113,927,466	6.5%
Charter School Pass-through	89,178,868	82,364,404	8.3%
TOTAL EXPENDITURES	<u>\$ 2,089,102,257</u>	<u>\$ 2.143.148.986</u>	<u>-2.5%</u>

# 2023-24 Budget Process Calendar

Nov 14-18	Budget Kick Off Meetings with Fund Owners
Dec 5-13	Facilitated Budget Work Sessions
Dec 13	Principal's Leadership Advisory Team (PLAT) – Feedback on budget engagement process
Jan 5-Feb 8	Cabinet Strategy/Budget Work Sessions
Jan 10	Principal's Leadership Advisory Team (PLAT) – Prioritization of Cases for Investment
Jan 24	Report to the Board of Education – Strategic Planning & Resource Alignment: Budget Process & Landscape
Feb 9	Executive Staff Meeting – Budget feedback
Feb 23	Community Engagement Session - Grand Oak Elementary School (10:00 am)
Feb 27	Community Engagement Session - Oaklawn Language Academy (6:00 pm)
Mar 3	Board of Education Budget Work Session - COVID Funding Update (1:00 pm)
Mar 7	Principals Budget Engagement Sessions
Mar 13	Superintendent's Teacher Advisory Council (STAC) – Budget feedback
Mar 21	Principal's Leadership Advisory Team (PLAT) and Leadership Meeting – Budget Update
Mar 28	Superintendent presents 2023-2024 Budget Recommendation (6:00 pm)
Mar 29 - Apr 6	Community Engagement – via video on website
Mar 30	Community Engagement Session – Hickory Grove Elementary School (7:00 pm)
Apr 4	Board of Education Budget Work Session (3:00 pm) Public Hearing on Superintendent's Budget Recommendation (6:00 pm)
Apr 6	Community Engagement Session – Quail Hollow Middle School (12:00 pm)
Apr 25	Board of Education approves 2023-2024 Budget Request (6:00 pm Location: CMGC)
May 11	Board of Education's 2023-2024 Proposed Budget presentation to the Board of County Commissioners (2:30 pm)
May 18	County Manager presents Recommended Operating and Capital Budgets to Board of County Commissioners (Location CMGC)
May 24	Public Hearing on the Mecklenburg County Budget (Location CMGC)
June 6	Board of County Commissioners adopt 2023-2024 Budget (Location CMGC)
TBD	2023-2024 Operating Budget finalized and approved by Board of Education

# Proposed Operating Budget



## 2023-2024 PROPOSED CURRENT EXPENSE BUDGET: SUMMARY OF CHANGES FROM 2022-2023 BASE BUDGET

	State	County	Federal and Other Grants**	Other and Special Revenue	Total
2022-2023 ADOPTED BUDGET	\$ 1,020,795,485	\$ 557,956,214	\$ 545,917,140	\$ 18,480,147	\$ 2,143,148,986
REVISIONS TO 2022-2023 ADOPTED BUDGET					
Revisions to Adopted Budget*	10,231,413		(156,336,434)	793,305	(145,311,716)
Sub-Total	10,231,413	-	(156,336,434)	793,305	(145,311,716)
2022-2023 BASE BUDGET	1,031,026,898	557,956,214	389,580,706	19,273,452	1,997,837,270
I. SUSTAINING OPERATIONS					
A. Program Continuation		757,610	-		757,610
Sub-Total	-	757,610	-	-	757,610
II. INVESTING IN OUR EMPLOYEES					
A. Salaries and Benefits	44,122,533	28,779,471	7,314,020	111,415	80,327,439
Sub-Total	44,122,533	28,779,471	7,314,020	111,415	80,327,439
III. STUDENT GROWTH AND ADDITIONAL SPACE					
A. Enrollment Growth	757,384	6,814,464	-	-	7,571,848
B. Additional Facility Space	-	1,553,610	-	-	1,553,610
Sub-Total	757,384	8,368,074	-	-	9,125,458
IV. PROGRAM EXPANSION AND NEW INITIATIVES					
A. Enhanced Cyber Defense	-	839,677		-	839,677
B. Office of Compliance Support	-	214,803		-	214,803
C. Core Practices (Academics)	-	-	4,466,778	-	4,466,778
D. Recruitment Bonus & Critical Shortage Pay	-	-	3,338,467	-	3,338,467
E. Custodial Equipment Replacement	-	-	835,796	-	835,796
F. Expanded Learning	-	-	359,742	-	359,742
G. Instructional Coaching Institute			654,500		654,500
H. Student Wellness	-	-	99,685	-	99,685
I. Specialized Student Support - Multilingual Learners (ML)	-	-	5,137,886	-	5,137,886
J. Comprehensive Instructional Professional Learning	-	-	3,628,500	-	3,628,500
Realignments of Existing Resources to Strategic Initatives			(18,521,354)	<u> </u>	(18,521,354)
Sub-Total	-	1,054,480	-	-	1,054,480
TOTAL 2023-2024 PROPOSED CURRENT EXPENSE BUDGET	<u>\$ 1,075,906,815</u>	<u>\$    596,915,849</u>	<u>\$    396,894,726</u>	<u>\$ 19,384,867</u>	<u>\$    2,089,102,257</u>

\* Includes state revisions, reduction for prior year one-time fund balance appropriation and revenue adjustments to the 2022-2023 Adopted Budget.

\*\* Temporary federal COVID relief funding carried over from fiscal year 2022-2023 is reflected in the federal budget (\$227.4M).

### I. SUSTAINING OPERATIONS

Change Reference: I.A.

Explanation of Change	Description	State Cost	County Cost	Federal Cost
A. Program Continuation				
<ol> <li>School Resource Officer CMS contracts with the City of Charlotte and surrounding towns to provide school resource officers at middle and high schools.</li> </ol>	Contracted Services		685,610	
Due to rising compensation and other costs, the contract rates are projected to increase. Funding is requested to cover these rate increases as well as rising fuel costs for our police fleet.	Supplies and Materials		72,000	
Total Program Continuation		<u> </u>	<u> </u>	<u> </u>
II. INVESTING IN OUR EMPLOYEES				
Change Reference: II.A.				
Explanation of Change	Description	State Cost	County Cost	Federal Cost
A. <u>Salaries and Benefits</u>				
1. <u>Salary Increase</u> It is anticipated the state will provide at least an average salary increase of three percent for teachers and other certified staff, principals, and non-certified staff. The state will provide funding to cover these increases for state paid staff; therefore, local funding is requested to provide the same salary increase for locally paid positions so all staff receive the three percent increase.		25,931,922	6,778,881	4,234,797
2. Market Study Pay Increase In 2021-2022, CMS adjusted salaries for several position groups based on attrition, vacancy rates, and market conditions. This year, CMS continues to recommend targeted adjustments to salaries based upon the same criteria to remain competitive with hiring in our region. Since the onset of the pandemic and now post-pandemic, the competition for talent has become intense with private and not for profit corporations offering staggering sign-on bonuses, enhanced benefit packages, tuition reimbursement, and increased starting salaries. Currently, the minimum starting wage in CMS is \$15/hour. To remain a competitive employer, we must continue to implement prioritized salary adjustments. CMS principals are currently paid on average approximately 10% below their peers in other similarly sized districts across the country. Prioritizing principal pay equity, both internally and externally, is key to retaining strong instructional leaders who are vital to driving positive student outcomes. Overall, the principal and non-certified staff increases support one of the four overarching district strategies to attract and retain top talent district-wide.			10,125,971	

### **II. INVESTING IN OUR EMPLOYEES**

Change Reference: II.A. (continued)

E	xplanation of Change	Description	State Cost	County Cost	Federal Cost
3.	<u>County Local Supplement Increase</u> Recruiting and retaining highly qualified teachers continues to be a key priority for the district. In order to remain competitive with other North Carolina school districts, improve our ability to attract	Salaries and Benefits		5,970,664	
	and retain high quality teachers and also address the rising cost of housing and other living expenses, the local supplement needs to be increased. The local supplement which is funded by the county for all teachers and certified staff is our best option to differentiate pay for these positions and improve our competitive status across the state. This increase will provide another step toward much needed increases in teacher compensation overall.				
	Funds are requested to increase the county local supplement by 5 percent.				
4.	<u>Health Insurance Rate Increase</u> It is estimated that the employer-paid portion of the state health insurance rate will increase from \$7,397 to \$8,004 annually, which represents an 8.2% increase. The state will pay this increase for state paid staff; however, local funding is needed to cover the estimated increase for locally funded positions.	Salaries and Benefits	8,304,962	1,704,449	1,227,520
5.	Retirement Rate Increase The employer-paid portion of the state retirement plan rate is anticipated to increase from 24.50% to 26.04% of eligible earnings. The state will pay this increase for the state paid staff, however, funding is requested to cover this increase for locally funded positions.	Salaries and Benefits	9,885,649	4,199,506	1,851,703
	Total Investing In Our Employees		44.122.533	28.779.471	7.314.020
II. ST	UDENT GROWTH AND ADDITIONAL SPACE				
Chang	ge Reference: III.A.				
E	xplanation of Change	Description	State Cost	County Cost	Federal Cost
A. <u>Er</u>	nrollment Growth				
1.	<u>Charter School Enrollment Growth</u> Based on the projected increase in charter school student enrollment, funding is required for the increase in the per pupil pass-through payments made to charter schools for Mecklenburg county students. Charter school enrollment is expected to increase by 1,815 students.	Other		6,814,464	

### III. STUDENT GROWTH AND ADDITIONAL SPACE

### Change Reference: III.B.

Explanation of Change		Description	State Cost	County Cost	Federal Cost
8. Additional Facility Space					
well as the P.A.C.E. Glob School and Central Piedmon required to provide instructi elementary schools. Fundin and benefits for this staff.	mentary schools in August 2023 as al Academy at E.E. Waddell High at Early College. Additional staffing is on and support services at the new g is requested to cover the salaries This request also includes the local locally paid positions. Additional ows:	Salaries and Benefits	757,384	362,266	-
Position Type Principal Assistant Principal Media Coordinator Facilitator Psychologist Total	State         Local           2.0				
coming on line will result facilities. In order to prop	hools and a major facility renovation in 231,329 total square feet in our erly maintain this additional square at a minimum of \$5.15 per sq. ft. to			416,524 323,861 450,959	
<u>Position Type</u> Custodian Custodian Head I Total	Local 6.0 2.0 8.0				
	Total Additional Space		757,384	<u>1,553,610</u>	<u> </u>
PROGRAM EXPANSION AND	NEW INITIATIVES				
ange Reference: IV.A.					
Enhanced Cyber Defense     Cybersecurity is one of the mos     security challenges we face as	t serious economic and national a nation.	Salaries and Benefits		253,432	
are needed to monitor data traf	rotocols, data protection, and online o purchase cybersecurity tools,	Supplies and Materials		586,245	

### Change Reference: IV.B.

	Explanation of Change	Description	State Cost	County Cost	Federal Cost
В.	<u>Office of Compliance and Ethics</u> The Office of Compliance and Ethics was created by the Board of	Salaries and Benefits		201,803	
	Education in Nov. 2019 through Board policy B-OCE. The Board is charged by law with overseeing the operation of the public schools located in Mecklenburg County and must provide a framework necessary to enable effective oversight.			13,000	
	Assessing district-wide risk, prioritizing, and developing risk mitigation strategies are the foundation of compliance oversight. Staff support is needed for this function that includes the development and implementation of an enterprise risk management system and monitoring activities. Funding is requested for a Director of Compliance Risk and Monitoring, a position upgrade to Director of Compliance and Ethics, and permanently funding a part-time secretary.				
Ch	ange Reference: IV.C.				
Ch	ange Reference: IV.C. Explanation of Change	Description	State Cost	County Cost	Federal Cost
		Description	State Cost	County Cost	Federal Cost

World Languages Curricular Resources: This investment will Supplies and Materials 182,000 support student success and their continuation in future world language courses. The number of students enrolling in and completing a world language course in middle and high school would increase as well as the number of students completing an advanced world language course in high school. Federal funding is being allocated to support the alignment of the Edpuzzle library for 46 courses in the district's eight primary world languages courses, featuring video-dependent proficiency tasks for all proficiency ranges. This resource will also support students' (50,000) ability to develop proficiency in interpretive listening within another language.

Book Creator: Book Creator provides a student-facing, Supplies and Materials independent skills block practice station rotation. Activities are aligned to the English Learner Education microphase (fluency, word work, independent reading and writing). Book Creator supports the teacher's ability to provide differentiated learning for all students in the classroom efficiently (teachers not having to create things for themselves) and cost-effectively (no paper copies). K-2 students will master reading foundational skills at a faster rate; therefore, closing the achievement gap. Federal funding will be allocated to purchase this software.

95,000

### Change Reference: IV.C. (continued)

Explanation of Change	Description	State Cost	County Cost	Federal Cost
<b>District Benchmark Assessments</b> : Benchmark assessments will be used across tested content areas as a measure of student mastery for just-in-time continuous instruction toward mastery. Federal funding will be allocated for this assessment tool.	Supplies and Materials			769,650
Advanced Placement (AP) Precalculus Curricular Resources: Textbooks are needed for AP precalculus course in high schools. Federal funding will be allocated to provide textbooks for AP precalculus courses and would allow students who enroll in 9th grade Math I to have an AP option.	Supplies and Materials			500,000
<b>FAFSA (Free Application for Federal Student Aid) College</b> <b>Readiness Support:</b> FAFSA completion is an expectation for any student entering their senior year. Creation of a FAFSA Coordinator position would support schools in building systems and processes that would assist student in completing FAFSA applications. Federal funding is being provided to partially fund a coordinator position for the first year of implementation of this support. This effort is in partnership with the CMS Foundation and external funding partners.	Salaries and Benefits			20,129

### Change Reference: IV.D.

	Explanation of Change	Description	State Cost	County Cost	Federal Cost
D.	<b>Recruitment Bonus &amp; Critical Shortage Pay</b> Nationwide, there is a critical shortage of teachers as well as teachers in specific areas. We see this reflected in CMS with higher turnover and vacancies in specific teaching areas. CMS is also considering the data from Educator Prep Programs that shows how many new teacher candidates are graduating in specific teaching areas. During the 2022-2023 school year, CMS offered critical shortage areas (secondary math, secondary science, and K-12 Exceptional Children (EC)). Turnover data revealed that the critical shortage incentive may be helping as two of the three critical shortage areas (K-12 EC and secondary science) had lower turnover in 2022-2023 than in 2021-2022. CMS turnover data and national trends reveal a need to include secondary English/language arts (ELA) teachers and K-12 Multilingual Learner (ML) teachers in the critical shortage recruitment and retention incentives for 2023-2024. As a way to attract and retain qualified teachers in the five teaching areas outlined above, federal funding is being allocated to provide a \$2,500 recruitment bonus for new hires.	Salaries and Benefits			3,338,467

Explanation of Change	Description	State Cost	County Cost	Federal Cost
Change Reference: IV.E.				
<ul> <li>E. <u>Custodial Equipment Replacement</u></li> <li>To better disinfect high traffic restrooms and flooring throughout schools, prevent the spread of disease, and decrease the amount of</li> </ul>	Supplies and Materials			417,898
time custodians spend cleaning using traditional methods, federal funding is being allocated for this project that will replace and/or update floors, restrooms, and custodial equipment at 70 schools.	Equipment			417,898
Change Reference: IV.F.				
<b>F.</b> <u>Expanded Learning</u> Central support is needed to coordinate programs that provide students with additional instructional time and learning opportunities. The Expanded Learning Department will support extended day programming, tutoring programs, summer programs, and partnerships. Federal funding is being allocated to provide this support.	Salaries and Benefits			359,742
Change Reference: IV.G.				
<b>G.</b> <u>Instructional Coaching Institute</u> Professional development is needed to enact the CMS Coaching Framework. This will ensure there is a consistent approach to coaching adults and school staff for improved student achievement. Coaching Institute participants will demonstrate the skills and competencies needed to effectively coach adults. Federal funding is being allocated to provide this staff development.	Contracted Services			654,500
Change Reference: IV.H.				
H. <u>Student Wellness</u> The Hospital Social Worker will serve families of CMS students for whom a hospital stay is a part of their treatment and healing plan. This additional support position is needed due to the increase in students receiving homebound services. This position will be a family-centered liaison between CMS and the hospital, who will coordinate and communicate with both organizations to ensure educational services are provided to hospitalized students, and their overall educational needs are being met. Federal funding is being allocated for this position.	Salaries and Benefits			99,685

### Change Reference: IV.I.

	Explanation of Change	Description	State Cost	County Cost	Federal Cost
I.	<b>Specialized Student Support - Multilingual Learners (ML)</b> As a result of the rapid growth in Multilingual Learner enrollment, the following investments are needed in supports of language acquisition and interpretation services:				
	<b>ML Teacher Positions:</b> The ML enrollment is outpacing the number of ML teachers. Multilingual Learners English language acquisition will increase with more targeted and integrated language instruction. The addition of 41 ML teacher positions and 20 ML Guest Teachers will decrease the student to teacher ratio for ML students and provide students with more targeted and integrated language instruction. Federal funding is being allocated to add these positions.	Salaries and Benefits			4,650,086
	Lexia Learning Digital Program: Resources that support language acquisition for multilingual learners are needed. This includes an adaptive blended learning program that supports the English language acquisition of ML students through academic conversations, integrating speaking, listening and grammar in the subjects of math, science, social studies, general knowledge and biographies. This also includes a formative platform to monitor student language acquisition progress toward proficiency. Multilingual learners English language acquisition will increase with more targeted and integrated language instruction and tools to monitor progress. Federal funding is being allocated to provide these resources.	Supplies and Materials			287,800
	Interpretation for Direct Services for Multilingual Learners: Interpretation services will provide non-fluent English speakers with translation services when receiving non-instructional support from providers such as counselors, social workers, psychologists, nurses, dietitians, etc. The translation services for students would ensure that all non-fluent English speakers understand the direct services they have access to so they can benefit from the non-instructional support services. Federal funding is being allocated to provide this support.	Contracted Services			. 200,000
Ch	ange Reference: IV.J.				
J.	<b>Comprehensive Instructional Professional Learning</b> Federal funding is being provided to establish a comprehensive system of professional learning that will support the effort to bridge the knowing-doing gap by applying macro-level learning (knowledge and skill development) into micro-level learning (practices necessary for full implementation in the classroom) by intentionally including multiple roles (teachers, instructional leaders, school leaders, district leaders) in aligned, synchronized learning. All instructional staff will have access to the learning for all students.	Contracted Services			3,628,500
	Realignments of Existing Resources to Strategic Initiatives		-	-	(18,521,354)
	Total Program Expansion and New Initiatives		<u> </u>	1,054,480	<u> </u>
	Grand Total		<u>44,879,917</u>	<u>38,959,635</u>	7,314,020

## 2023-2024 PROPOSED CURRENT EXPENSE BUDGET: DEPARTMENTAL BUDGETS BY FUNDING SOURCE

DIVISION	STATE	COUNTY	FEDERAL/ SPECIAL REVENUE/ OTHER	TOTAL
ADMINISTRATIVE & OTHER SERVICES				
Office of the Superintendent of Schools	202,896	580,400	-	783,296
Office of General Counsel and Board Services	-	3,986,217	-	3,986,217
Office of Compliance and Ethics	-	609,804	-	609,804
Financial Services	372,023	11,340,608	2,860,676	14,573,307
Chief of Staff	164,101	1,656,686	1,104,497	2,925,284
Community Relations & Engagement	-	548,718	1,104,500	1,653,218
Communications Services	-	2,596,592	-	2,596,592
Human Resources Services	583,938	12,867,772	16,585,040	30,036,750
Technology Services	1,758,876	19,320,569	2,993,518	24,072,963
Student Information Systems/ Placement/Records	-	1,316,372	-	1,316,372
Subtotal	3,081,834	54,823,738	24,648,231	82,553,803
OPERATIONAL SERVICES				
Chief of Operations	164,101	415,458	-	579,559
Graphic Production Center	-	1,166,386	-	1,166,386
Building Services	26,189,635	86,470,575	55,131,776	167,791,986
Real Estate & Architecture	-	1,810,066	105,622	1,915,688
Planning	-	626,137	-	626,137
Inventory Management	16,279,092	5,924,465	-	22,203,557
Safety, Environmental Health & Risk Management	789,534	1,144,678	-	1,934,212
Transportation	76,094,917	13,655,062	129,180	89,879,159
CMS Police Department	14,773,204	6,038,910	-,	20,812,114
Community Use of Facilities	-	-	533,933	533,933
Enterprise Funds Program Support	49,370	-	600,000	649,370
Subtotal	134,339,852	117,251,737	56,500,511	308,092,100
LEARNING SERVICES				
Academic Services	3,074,584	3,461,202	17,371,206	23,906,991
Department of Educational Leadership	-	1,045,004	1,779,544	2,824,548
Office of Equity and School Performance	_	1,319,033	1,032,639	2,351,672
Learning and Teaching PreK-5	-	242,924	-	242,924
Elementary Curriculum	-	792,664	492,095	1,284,759
K-12 Literacy	2,477,076	701,128	3,587,359	6,765,563
North Carolina Pre-K Program	_, , 0	-	16,850,419	16,850,419
Bright Beginnings Pre-K Program	-	14,422,155	19,511,124	33,933,279
Learning and Teaching 6-12	-	467,718	769,650	1,237,368
Secondary Curriculum	-	2,645,372	1,047,952	3,693,324
Advanced Studies	8,781,703	3,209,800	121,053	12,112,556

## 2023-2024 PROPOSED CURRENT EXPENSE BUDGET: DEPARTMENTAL BUDGETS BY FUNDING SOURCE

DIVISION	STATE	COUNTY	FEDERAL/ SPECIAL REVENUE/ OTHER	TOTAL
LEARNING SERVICES (continued)				
Virtual Learning and Media Services	139,369	1,010,179	1,000,000	2,149,548
Drivers Education	3,906,861	2,337	-	3,909,198
Fine Arts	-	1,298,753	280,000	1,578,753
Learning Communities	1,858,567	5,828,816	1,088,217	8,775,600
Federal Programs	-	-	174,835,678	174,835,678
Exceptional Children Services	105,191,247	14,546,860	55,592,645	175,330,752
Student Services/Student Wellness & Academic Sup.	2 050 472	4 900 451	10 500 007	20 201 210
Multilingual Learners	2,959,472 26,652,994	4,823,451 12,200,243	12,508,287 11,029,890	20,291,210
Multilingual Learners Athletics, Health, and Physical Education	20,052,994	5,422,588	1,845,941	49,883,127 7,268,529
Student Discipline & Behavior Support	- 1,580,686	5,422,588 1,144,893	2,303,728	5,029,307
Accountability Services	498,854	4,679,320	732,318	5,910,492
Career and Technical Education	498,834 57,494,913	9,914,564	2,867,126	70,276,602
ROTC Program	57,494,915	4,317,147	1,850,074	6,167,221
Subtotal	214,616,324	93,496,151	328,496,944	636,609,420
SCHOOL PERFORMANCE SERVICES				
SCHOOLS DIVISION				
School Admin. Support Services	96,572,643	75,543,595	6,633,906	178,750,144
Classroom Teachers	539,755,508	128,169,500	-,,	667,925,008
Support Positions	52,325,880	31,434,432	-	83,760,312
Assistants	35,214,774	7,017,828	-	42,232,602
Charter School Pass-through	-	89,178,868	-	89,178,868
Subtotal	723,868,804	331,344,223	6,633,906	1,061,846,934
TOTAL	\$ 1,075,906,815	\$ 596,915,849	\$ 416,279,593	\$ 2,089,102,257

## 2023-2024 PROPOSED REVENUE BUDGET: REVENUE CATEGORIES BY FUNDING SOURCE

REVENUE CATEGORY	STATE	COUNTY	FEDERAL/ SPECIAL REVENUE/ OTHER	TOTAL
Classroom Teachers	\$ 511,773,410	\$-	\$-	\$ 511,773,410
Central Office Administration	3,736,020	Ψ <u>-</u>	Ψ -	3,736,020
Non-Instructional Support Personnel	50,455,299	-	-	50,455,299 *
K-5 Program Enhancement	28,274,086	-	-	28,274,086
School Building Administration	38,384,074	-	-	38,384,074
School Psychologist	3,807,334	-	-	3,807,334
Instructional Support Personnel - Certified	56,813,925	-	-	56,813,925
Non-Contributory Employee Benefits	9,565,714	-	-	9,565,714
Driver Training	3,906,861	-	-	3,906,861
Career & Technical Ed Months of Employment	55,251,869	-	-	55,251,869
Career & Technical Ed Program Support	2,243,044	-	-	2,243,044
School Technology Fund	1,676,919	-	-	1,676,919
Summer Reading Camps	1,661,269	-	-	1,661,269
Advanced Teaching Roles	106,604	-	-	106,604
Disadvantaged Student Supplemental Funding	6,093,504	-	-	6,093,504
Teacher Assistants	47,134,852	-	-	47,134,852
Highly Qualified NC Teaching Graduate	96,885	-	-	96,885
Behavioral Support	355,253	-	-	355,253
Children with Disabilities	81,159,162	-	-	81,159,162
Academically/Intellectually Gifted	8,508,576	-	-	8,508,576
Multilingual Learners	25,631,878	-	-	25,631,878
High School Learn and Earn	900,000	-	-	900,000
Transportation of Pupils	73,734,076	-	-	73,734,076
Classroom Materials/Supplies	333,444	-	-	333,444 *
Children w/Special Needs	1,411,783	-	-	1,411,783
Assistant Principal Interns	63,353	-	-	63,353
Assistant Principal Intern - MSA Student	245,651	-	-	245,651
At-Risk/Alternative Schools	41,649,649	-	-	41,649,649
School Connectivity	1,476,496	-	-	1,476,496
Early Grade Reading Proficiency	2,688,900	-	-	2,688,900
Special Position Allotment	138,555	-	-	138,555
State Textbook Allotment	9,128,374	-	-	9,128,374 *
Textbook and Digital Resources	7,500,000	-	-	7,500,000 *
Mecklenburg County		596,915,849	-	596,915,849
Career & Technical Ed Program Improvement		-	2,127,930	2,127,930
IDEA VI-B - Preschool Handicapped		-	944,269	944,269
ESEA Title I - Basic		-	69,331,593	69,331,593
North Carolina Pre-K		-	16,850,419	16,850,419
IDEA Title VI-B		-	39,113,786	39,113,786
IDEA VI B - Special Education State Improvement Grant		-	8,000	8,000
ESEA Title I-School Improvement-Targeted Support and		-	1,572,488	1,572,488
IDEA VI-B Special Needs		-	190,950	190,950
IDEA Preschool Targeted Assistance		-	14,993	14,993
Title II - Improving Teacher Quality		-	9,296,428	9,296,428

## 2023-2024 PROPOSED REVENUE BUDGET: REVENUE CATEGORIES BY FUNDING SOURCE

REVENUE CATEGORY	STATE	COUNTY	FEDERAL/ SPECIAL REVENUE/ OTHER	TOTAL
Title III - Language Acquisition			3,739,630	3,739,630
Title I - School Improvement		-	5,923,739	5,923,739
Title VII – Indian Education Grant		-	14,000	14,000
ESEA Title IV - Student Supp. & Acad. Enrichment		-	5,451,365	5,451,365
CRRSA ESSER II - K-12 Emergency Relief Fund		-	21,673,452	21,673,452
CRRSA ESSER II - School Nutrition		-	75,000	75,000
CRRSA ESSER II - Learning Loss Funding		-	2,249,952	2,249,952
CRRSA ESSER II - Summer Career Accelerator Program		-	1,735,063	1,735,063
CRRSA ESSER II - Competency-based Assessment		-	861,429	861,429
ARP – ESSER III - American Rescue Plan		-	188,000,000	188,000,000
ARP – ESSER III – HOMELESS I		-	105,964	105,964
ARP – ESSER III – HOMELESS II		-	996,078	996,078
ARP - IDEA Section 611 Grants to States		-	3,183,673	3,183,673
ARP - IDEA Preschool Grants		-	75,428	75,428
ARP - ESSER III - Summer Career Accelerator Programs		-	3,378,584	3,378,584
ARP ESSER III - Math Enrichment Programs ARP ESSER III - Identify & Locate Missing Students		-	2,539,037 693,323	2,539,037 693,323
ARP - ESSER III - Cyberbullying & Suicide Prevention			1,243,337	1,243,337
ARP - ESSER III - Gaggle Grant			295,000	295,000
ARP ESSER III - School Improvement/Leadership Grant		-	300,000	300,000
ARP - ESSER III - Driver Training		-	22,611	22,611
21st Century Grant		-	399,557	399,557
Teacher in Residence		-	13,000	13,000
DSS Reimbursement		-	609,165	609,165
ROTC Reimbursement		-	1,907,326	1,907,326
Medicaid Reimbursements		-	11,150,000	11,150,000
Regional Alternative Licensing Center		-	144,458	144,458
County Bond Reimbursement		-	415,520	415,520
Burroughs Wellcome Fund		-	25,857	25,857
CMS Foundation		-	222,322	222,322
Athletics		-	1,565,000	1,565,000
Rental of School Property		-	900,000	900,000
P-Card Rebate		-	50,000	50,000
Indirect Costs		-	12,809,867	12,809,867
Tuition & Fees		-	500,000	500,000
Interest Earned on Investment		-	1,400,000	1,400,000
Restitution		-	40,000	40,000
Police Sales		-	20,000	20,000
Graphics		-	500,000	500,000
Fund Balance		-	1,600,000	1,600,000
TOTAL	\$ 1,075,906,815	\$ 596,915,849	\$ 416,279,593 \$	2,089,102,257

Includes impact of planned ABC transfers.

Position Allotment - Funds are used to pay the amount required to hire a specific number of certified teachers and other educator positions based on the state salary schedule, without being limited to a specific dollar amount.

Dollar Allotment - Funds are used to hire employees or purchase goods for a specific purpose, but must stay within the allotted dollar amount.

Categorical Allotment - Funds are used to purchase all services necessary to address the needs of a specific population or service. The local school system must operate within the allotted funds. These funds may be used to hire personnel, to provide a service, or to purchase supplies and materials for the specific population or service only.

### 001 **Classroom Teachers**

Provides guaranteed funding for salaries for classroom teachers, including Program Enhancement Teachers. To qualify as a classroom teacher and to be charged against this allotment, an individual must spend a major portion of the school day providing classroom instruction and shall not be assigned to administrative duties in either the central or school offices.

### Central Office Administration 002

Provides funding for salaries and associated benefits for central office administration. These funds may be used for personnel including: Superintendent, Directors/Supervisors/Coordinators, Associate and Assistant Superintendents, Finance Officers, Child Nutrition Supervisors/Managers, Community Schools Coordinators/Directors, Athletic Trainers, Health Education Coordinators, Maintenance Supervisors and Transportation Directors.

#### 003 Non-Instructional Support Personnel

Provides funding for non-instructional support personnel, associated benefits and liability insurance. These funds may be used at the central office or at individual schools for personnel including: Clerical Assistants, Custodians, Duty Free Period and Substitute Teachers.

### 004 K-5 Program Enhancement Teachers

Provides guaranteed funding for salaries for kindergarten to fifth grade Program Enhancement Teachers.

#### 005 **School Building Administration**

Provides funding for salaries and associated benefits for principals and assistant principals.

#### 006 School Psychologists

Provides funding for salaries for certified school psychologist personnel to implement locally designed initiatives that provide mental health services for students and staff.

### 007 Instructional Support Personnel – Certified

Provides funding for salaries and associated benefits for certified instructional support personnel who provide service to students who are at risk of school failure and their families. The funds may be used for personnel including: Media Specialist, Counselor, Psychologist, Social Worker, Student Services Specialist, Hearing Officer and Media Assistant.

#### 009 Non-Contributory Employee Benefits

Provides funding for salaries and associated benefits to provide for annual leave, short-term disability and longevity.

### 012 **Driver Training**

Provides funding for making available public education to all students on driver safety and training.

### 013 **Career & Technical Education - Months of Employment**

Provides funding for salaries and associated benefits for classroom teachers of secondary students who elect to enroll in Career and Technical Education programs.

### 014 Career & Technical Education - Program Support

Provides funding to assist in expanding, improving, modernizing, and developing quality Career and Technical Education programs.

### 015 School Technology Fund

Provides funding for the development and implementation of a local school technology plan.

### \$511,773,410

### \$3,736,020

\$50,455,299

# \$38,384,074

\$3,807,334

\$28,274,086

## \$56,813,925

## \$3,906,861

### \$55,251,869

## \$2,243,044

\$1,676,919

\$9,565,714

### 016 Summer Reading Camps

Funding to provide additional educational programs outside of the instructional calendar to any 3rd grade student who does not demonstrate reading proficiency and any first or second grade student who demonstrates reading comprehension below grade level as identified through administration of formative and diagnostic assessments in accordance with G.S. 115C-83.6.

### 022 **Advanced Teaching Roles**

Provides funding to develop and support highly effective teachers, to increase the access to effective and highlyeffective teachers for students in low-achieving and high-poverty schools relative to their higher-achieving and lowerpoverty peers.

### 024 **Disadvantaged Student Supplemental Funding**

Provides funding to support the needs of disadvantaged students.

### 027 **Teacher Assistants**

Provides funding for salaries and associated benefits for teacher assistants in regular and self-contained classrooms.

### 028 Highly Qualified NC Teaching Graduate

A supplement paid to new teachers who are highly qualified.

### 029 **Behavioral Support**

Provides funding for Assaulting and Violent Children programs which provide appropriate educational programs to students under the age of 18 who suffer from emotional, mental, or neurological disabilities accompanied by violent or assaulting behavior.

### 032 **Children with Disabilities**

Provides funding for the special educational needs and related services of children with disabilities. These funds are to be used for children with disabilities, preschool handicapped, group homes, foster homes or similar facilities.

### 034 Academically or Intellectually Gifted

Provides funding for academically or intellectually gifted students and may be used only (i) for academically or intellectually gifted students, (ii) to implement the plan developed under G.S. 115C-150.7; (iii) for children with special needs; or (iv) in accordance with an accepted school improvement plan, for any purpose so long as that school demonstrates it is providing appropriate services to academically or intellectually gifted students assigned to that school in accordance with the local plan developed under G.S. 115C-150.7.

### 054 Multilingual Learners

Provides funding to support students who have limited proficiency in English. The funds shall be used to supplement local current expense funds and shall not supplant local current expense funds.

### 055 High School Learn and Earn

Provides funding to create rigorous and relevant high school options that provide students with the opportunity and assistance to earn an associate degree or two years of college credit by the conclusion of the year after their senior year in high school.

### 056 Transportation of Pupils

Provides funding for all "yellow bus" transportation related expenses for eligible school age (K-12) students for travel to and from school and between schools. Examples of these expenses are contract transportation, transportation personnel (other than Director, Supervisor, and Coordinator), bus drivers' salaries, benefits, fuel, and other costs as defined in the Uniform Chart of Accounts including expenses for contract transportation when furnishing transportation by yellow bus for eligible school age (K-12) students for travel to and from school and between schools becomes impracticable.

# \$106,604

## \$6,093,504

\$96,885

## \$355,253

## \$81,159,162

### \$8,508,576

## \$900,000

\$73,734,076

\$25,631,878

\$1,661,269

# \$47.134.852

### 061 **Classroom Materials/Instructional Supplies/Equipment**

Provides funding for instructional materials and supplies, instructional equipment, and testing support.

#### 063 Children with Disabilities – Special Funds

Provides funding for the special educational needs and related services of children with disabilities. These funds are to be used for community residential centers and developmental day care facilities.

#### 066 **Assistant Principal Intern**

Provides funding for stipends to full-time students working on a master's degree in school administration programs who are serving in an approved intern program.

#### 067 Assistant Principal Intern - MSA Student

Provides funding for stipends to full-time students working on a master's degree in school administration programs who are serving in an approved intern program.

#### 069 At-Risk Student Services/Alternative Schools

Provides funding for identifying students likely to drop out and to provide special alternative instructional programs for these at-risk students. Also provides funding for summer school instruction and transportation, remediation, alcohol and drug prevention, early intervention, safe schools, and preschool screening. These funds may not be used to supplant dropout prevention programs funded from other state or federal sources.

073	School Connectivity	\$1,476,496
	Provides funding to support the enhancement of the technology infrastructure for public schools.	
085	Early Grade Reading Proficiency	\$2,688,900
	Provides funding to purchase devices to be used with diagnostic assessment in grades K-3.	
096	Special Position Allotment	\$138,555

Provides funding for salary and associated benefits for local teacher on loan to the state.

#### 130 State Textbook Allotment

Provides funding for purchase of prescribed textbooks purchased for pupils or group of pupils, and furnished free to them. Funding is reflected in the Other Local Category. Note: this is reflected under other local revenue as required by statute.

#### 131 Textbook and Digital Resources

Used to transfer funds for textbooks and digital resources not purchased through the Textbook Warehouse.

### Mecklenburg County

Provides funding to support the education of all children throughout Mecklenburg County in the amount approved by the Board of County Commissioners.

#### 017 **Career & Technical Education – Program Improvement**

Provides funding to assist in developing the academic, career and technical skills of secondary and postsecondary students who elect to enroll in career and technical education programs.

#### 049 **IDEA VI-B** – Preschool Handicapped

Provides funds to initiate and expand preschool special education programs for children with disabilities ages 3-5.

#### 050 ESEA Title I – Basic

Provides funding to supplement and provide special help to educationally deprived children from low income families.

\$1.411.783

\$333,444

## \$63,353

\$245,651

\$41,649,649

## \$9,128,374

# \$7,500,000

## \$596,915,849

## \$2,127,930

### \$944.269

\$69,331,593

### 413 North Carolina Pre-K

Provides funding for high quality educational experiences in order to enhance Kindergarten readiness for four-yearolds who are at risk of school failure.

#### 060 **IDEA Title VI-B**

Provides funding to initiate, expand, and continue special education to handicapped children ages 3 through 21.

#### 082 IDEA VI B – Special Education State Improvement Grant

The Special Education State Improvement Grant (State Personnel Development Grant) provides personnel development and program support services to significantly improve the performance and success of students with disabilities in local education agencies (LEA), charter schools and state-operated programs in North Carolina. Funds support the implementation of researched based practices in reading/writing and/or mathematics using sites and centers established by grant recipients.

#### 115 ESEA Title I-School Improvement-Targeted Support and Improvement

\$1,572,488 To provide assistance for schools, which have been identified as schools in need of Targeted Support and Improvement (TSI) under the State's federally-approved plan for the Every Student Succeeds Act (ESSA). These funds will be available to support planning activities to include necessary training and support of the leadership team and the school improvement team.

#### **IDEA VI-B Special Needs** 118

The Individuals with Disabilities Education Act 2004 provides funds to local education agencies, charter schools and state-operated programs for specific areas of need for students with disabilities. These targeted areas include the establishment and coordination of reading/writing coordinators and training, math coordinators and training, early literacy activities, Positive Behavior Interventions and Support coordinators and training, Responsiveness to Instruction coordinators and training, related services support, autism and low incidence support and training.

### 119 **IDEA Preschool Targeted Assistance**

The Individuals with Disabilities Education Act 2004 provides funds to local education agencies specific areas of need for students with disabilities. These targeted areas include the establishment and coordination of preschool demonstration classes and preschool assessment centers, preschool program network consultants and training, improving preschool LRE opportunities for handicapped preschoolers, and improving LEA family involvement activities.

### 103 Title II – Improving Teacher Quality

Provides funding to help increase the academic achievement of all students by ensuring that all teachers are highly qualified to teach.

### 104 **Title III – Language Acquisition**

Provides funding to assist children who are Limited English Proficient (LEP), including immigrant children and youth, develop high levels of academic attainment in English and meet the same state academic content and student achievement standards as all children. Also, provide assistance to LEAs/Charter Schools in building their capacity to establish, implement, and sustain language instructional educational programs and programs of English language development for LEP children.

### 105 **Title I – School Improvement**

To provide assistance for schools, which have been identified as schools in need of Comprehensive Support and Improvement (CSI) under the State's federally-approved plan for the Every Student Succeeds Act (ESSA).

### \$16,850,419

\$39.113.786

\$8,000

## \$190,950

## \$14,993

## \$3,739,630

\$9,296,428

### \$5,923,739

27

# PROPOSED BUDGET BY REVENUE CATEGORY

## 310 Title VII – Indian Education Grant

Funding to meet the unique cultural, language, and educational needs of Indian students and ensure that all students meet the challenging State academic standard. Funds support such activities as culturally-responsive after-school programs, Native language classes, early childhood education, tutoring, and dropout prevention.

## 108 ESEA Title IV - Student Support & Academic Enrichment

Funding to promote equitable access to educational opportunity, including holding all students to high academic standards, ensuring meaningful action is taken to improve the lowest-performing schools and schools with underperforming student groups, and providing more children with access to high-quality preschool.

## 171 CRRSA ESSER II - K-12 Emergency Relief Fund

The Elementary and Secondary School (K-12) Emergency Relief Fund, authorized by Section 313 of the Coronavirus Response and Relief Supplemental Appropriations (CCRSA) Act 2021 is intended to assist eligible public school units during and after the coronavirus pandemic. Funds are available through September 30, 2023.

## 174 CRRSA ESSER II - School Nutrition

To support the recruitment and retention of personnel who are/will be employed directly in the provision on School Nutrition services.

## 176 CRRSA ESSER II - Learning Loss Funding

To provide funds for in-person K-12 Summer Bridge Programs to address learning loss and provide enrichment activities in the summer.

## 177 CRRSA ESSER II - Summer Career Accelerator Program

To provide funding for Summer Career Accelerator programs for students in grades 6-12 to address learning loss related to COVID-19.

## 178 CRRSA ESSER II - Competency-based Assessment

Funding is provided for licenses for the State approved competency based assessment tool, iReady.

## 181 ARP – ESSER III - American Rescue Plan

The American Rescue Plan (ARP) school district allocations may be used for any authorized activity under ESEA, IDEA, Perkins, and Adult Education programs as well as for other authorized expenditures similar to those allowable under the CARES Act. The bill continues to include allowable uses of funds for pandemic response, implementing health protocols, school repair and improvements to reduce risks of viral transmission, environment health hazards, and for student health needs, maintenance, replacement, and upgrading indoor air quality systems as well as window and door replacement is also expressly authorized. Funds are available through September 30, 2024.

## 183 ARP – ESSER III – HOMELESS I

Funds are provided for LEA's with 50 or more homeless students to address the urgent needs of homeless children and youth stemming from the impacts of the novel coronavirus pandemic – including academic, social, emotional, and mental health needs.

## 184 ARP – ESSER III – HOMELESS II

Funds are provided to address the urgent needs of homeless children and youth stemming from the impacts of the novel coronavirus pandemic – including academic, social, emotional, and mental health needs

### \$5,451,365

\$21,673,452

\$14,000

\$2,249,952

\$75,000

## \$1,735,063

### \$861,429

\$188,000,000

## ¢5 454 201

## \$105,964

### \$996,078

### 185 **ARP - IDEA Section 611 Grants to States**

Provides funding to initiate, expand, and continue special education and related services to children with disabilities ages 3 through 21.

### 186 **ARP - IDEA Preschool Grants**

Provides funds to initiate and expand preschool special education and related services programs for children with disabilities ages 3-5.

#### 188 ARP - ESSER III - Summer Career Accelerator Programs

Provides funding to mitigate cyberbullying, monitor student internet activity, monitor classroom educational devices, and assist with suicide prevention services.

### 189 ARP ESSER III - Math Enrichment Programs

Provides funding to mitigate cyberbullying, monitor student internet activity, monitor classroom educational devices, and assist with suicide prevention services.

#### 191 ARP ESSER III - Identify & Locate Missing Students

Provides funding to mitigate cyberbullying, monitor student internet activity, monitor classroom educational devices, and assist with suicide prevention services.

#### 192 **ARP - Cyberbullying and Suicide Prevention Grants**

Provides funding to mitigate cyberbullying, monitor student internet activity, monitor classroom educational devices, and assist with suicide prevention services.

#### 193 **ARP - Gaggle Grants**

Provides funding to contract with Gaggle.Net, Inc. for technology to mitigate cyberbullying, monitor student internet activity, and assist with suicide prevention services.

### 195 **ARP ESSER III - School Improvement/Leadership Grant**

Provides funding to mitigate cyberbullying, monitor student internet activity, monitor classroom educational devices, and assist with suicide prevention services.

#### 205 ARP - ESSER III - Driver Training

Provides funding to mitigate cyberbullying, monitor student internet activity, monitor classroom educational devices, and assist with suicide prevention services.

#### 110 **21st Century Grant**

The purpose is to establish 21st Century Community Learning Center (21st CCLC) programs that provide students with afterschool academic and enrichment opportunities, along with activities designed to complement the regular school day. An emphasis must be on providing literacy and math strategies, as well as a broad array of additional services that may include the following: youth development activities, drug and violence prevention, counseling and mentoring, art, music and character education.

#### 083 **Teacher in Residence**

Provides funding for operating expenses reimbursed by DPI for coordination of regional projects for instructional personnel.

\$693.323

## \$295.000

## \$300,000

# \$3,378,584

\$3.183.673

# \$1,243,337

# \$22,611

## \$399,557

## \$13.000

\$2,539,037

\$75.428

812/813	DSS Reimbursement         \$609,165           Provides funding to allow local school districts to be reimbursed under the federal Medicaid program for a portion on the administrative cost associated with providing school based health services.
301	ROTC Reimbursement\$1,907,326Provides funding for salaries and associated benefits for ROTC classroom teachers.
305/306	Medicaid Reimbursements \$11,150,000 Provides funding to allow local school districts to be reimbursed under the federal Medicaid program for a portion on the administrative cost associated with providing school based health services.
499	Regional Alternative Licensing Center\$144,458Provides funding to assist lateral entry teachers in NC to achieve a full professional educator's license.\$144,458
980	County Bond Reimbursement\$415,520Provides funding for salaries and associated benefits for positions supporting the capital program.
811	<u>Burroughs Wellcome Fund</u> \$25,857 Provides funding to support creative science enrichment activities for 9th-12th grade students and also provides opportunities for professional development and collaboration for math and science teachers.
889	<u>CMS Foundation</u> \$222,322 The CMS Foundation works to generate financial investment to support Charlotte-Mecklenburg Schools and develop a community-wide culture of schoolanthropy—the support of public education.
815	Athletics \$1,565,000 Provides funding for the support and operations of the district's middle schools athletics program.
	Rental of School Property         \$900,000           Provides funding for the operational costs of using school facilities after school hours and on the weekend.
	<u>P-Card Rebate</u> \$50,000 Provides funding for the cost necessary for the functioning of the District as a whole, but which cannot be directly assigned to one service.
	Indirect Costs \$12,809,867 Provides funding for the cost necessary for the functioning of the District as a whole, but which cannot be directly assigned to one service.
	Tuition & Fees       \$500,000         Provides funding for the education of students residing outside of Mecklenburg County but enrolled in the school district.
	Interest Earned on Investments \$1,400,000 Provides funding for the cost necessary for the functioning of the District as a whole, but which cannot be directly assigned to one service.

## **Restitution**

Provides funding for the repair or replacement of District property destroyed due to the negligence of an individual.

### Police Sales

Provides funding for the cost necessary for the functioning of the District as a whole, but which cannot be directly assigned to one service.

\$40,000

\$20,000

# PROPOSED BUDGET BY REVENUE CATEGORY

## **Graphics**

## \$500,000

Provides funding from the excess of the assets of a fund over its liabilities and reserves at the beginning or ending of a fiscal year for the one-time purchases of services or equipment.

## Fund Balance

## \$1,600,000

Provides funding from the excess of the assets of a fund over its liabilities and reserves at the beginning or ending of a fiscal year for the one-time purchases of services or equipment.

## **Governmental Funds**

**General Fund**: The General Fund is the general operating fund of the Board. The General Fund accounts for all financial resources except those that are required to be accounted for in another fund. This fund is the "Local Current Expense Fund," which is mandated by State law [G.S. 115C-426].

**State Public School Fund**: The State Public School Fund includes appropriations from the Department of Public Instruction for the current operating expenditures of the public school system.

**Federal Grants Administered Through the State Fund:** The Federal Grants Administered Through the State Fund is used to account for grant monies from the US Department of Education that pass through the state and allotted to the LEAs.

**Direct Federal Grants Fund**: The Direct Federal Grants Fund is used to account for grant monies administered through the US Department of Education, US Department of Health and Human Services and other federal grants from various government agencies.

**Special Revenue Fund**: The Special Revenue Fund is used to account for and report the proceeds of specific revenue sources that are restricted or committed to expenditures for specified purposes including local, state, and federal government grants and private donations received from individual and corporate donors.

**Individual Schools Fund:** The Individual Schools Fund includes revenues and expenditures of the activity funds of the individual schools. The primary revenue sources include funds held on the behalf of various clubs and organizations, receipts from athletic events, and proceeds from various fund raising activities. The primary expenditures are for athletic teams, club programs, activity buses, and instructional needs.

**Capital Projects Fund**: The Capital Projects Fund accounts for financial resources to be used for the acquisition and construction of major capital facilities (other than those financed by proprietary funds and trust funds). It is mandated by State law [G.S. 115C-426]. Capital projects are funded by Mecklenburg County appropriations and proceeds of Mecklenburg County bonds issued for public school construction.

## Enterprise Funds

After School Enrichment Program: The After School Enrichment Program fund is used to account for instructional services provided to students beyond the regular school day.

**Child Nutrition Program**: The Child Nutrition Program fund is used to account for the food service program within the school system.

## Fund Balance

The Board of Education recognizes its fiduciary responsibility to adopt a balanced budget and will seek to do so by considering all cost savings and efficiency options as well as maximizing the use of all funding sources. If projected expenditures exceed projected revenue, budget redirections or reductions may become necessary. One-time solutions, including the use of fund balance reserves, will be considered with caution and appropriately factored in to mitigate the impact of budget shortfalls. The board's use of fund balance reserves is consistent with district priorities.

# CHARLOTTE-MECKLENBURG BOARD OF EDUCATION 2023-2024 PROPOSED CURRENT EXPENSE BUDGET: EXPENDITURE BY FUNDING SOURCE

		T		T		T		
		2023-24		2023-24		2023-24		2023-24
		Proposed		Proposed	_	Proposed		Proposed
		State		County	Federal/Special			Total
		Funds	A	ppropriation	Re	evenue/Other		Budget
EXPENDITURES								
Instructional	•		•	405 744 400	•	00 175 001	•	
Regular Instructional	\$	668,832,611	\$	185,744,162	\$	33,475,861	\$	
Special Populations		138,667,908		28,224,669		65,055,455		231,948,032
Alternative Programs		28,733,840		21,388,013		183,461,015		233,582,868
Co-Curricular		-		5,559,105		1,564,799		7,123,904
School-Based Support		64,709,345		30,459,777		22,084,748		117,253,870
Total Instructional		900,943,704		271,375,726		305,641,878		1,477,961,308
Instructional Support								
Support and Development		628,284		11,329,311		3,701,095		15,658,690
Special Pop. Support and Development		2,275,378		2,184,102		148,330		4,607,810
Alternative Prog Support and Development		449,967		1,947,830	8,542,064			10,939,861
System-wide Pupil Support		155,244		4,617,947		186,847		4,960,038
Total Instructional Support		3,508,873		20,079,190		12,578,336		36,166,398
		0,000,070		20,070,100		12,070,000		00,100,000
Operations								
Technology Support		1,684,162		17,761,046		916,500		20,361,708
Operational Support		104,797,826		114,551,090		66,092,201		285,441,118
Financial and Human Resource Services		710,802		24,989,003		4,049,131		29,748,936
Accountability		141,103		5,970,654		752,403		6,864,160
Community Services		-		-		605,878		605,878
Nutrition Services		49,370		-		762,872		812,242
Unbudgeted Funds		-		-		1,060,648		1,060,648
Indirect Costs		-				19,615,295		19,615,295
Total Operations		107,383,263		163,271,793		93,854,929		364,509,985
Leadership								
Policy, Leadership and Public Relations		2,275,873		16,987,711		3,441,594		22,705,179
School Leadership Services		61,795,103		36,022,561		762,855		98,580,519
Total Leadership		64,070,976		53,010,272		4,204,449		121,285,698
		04,070,970		55,010,272		4,204,449		121,200,090
Charter School Pass-through				89,178,868				89,178,868
TOTAL EXPENDITURES	<u>\$</u>	1,075,906,815	\$	596,915,849	\$	416,279,593	\$	2,089,102,257

# 2023-2024 PROPOSED CURRENT EXPENSE BUDGET: DETAIL EXPENDITURES BY FUNDING SOURCE

		State		State County		Federal/Special Revenue/Other		Grand Total	
Salaries									
Board Member Salary/Exp. Allowance	\$	-	\$	258,462	\$	-	\$	258,462	
Superintendent		143,872		157,568		-		301,440	
Assoc. Supt./Chief Officer		467,047		753,511		-		1,220,558	
Director/Supervisor		1,492,784		11,386,692		1,926,820		14,806,296	
Principal		16,722,689		7,279,704		-		24,002,393	
Assistant Principal		11,018,630		11,929,114		89,795		23,037,539	
Area/Assistant Superintendent Bonus		1,043,734		1,145,162 990,000		175,292		2,364,188 990,000	
Administration	\$	30,888,756	\$	33,900,213	\$	2,191,907	\$	66,980,876	
	Ψ	2.87%	Ψ	5.68%	Ψ	0.53%	Ψ	3.21%	
Teacher		454,135,207		25,478,273		34,488,236		514,101,716	
ROTC Instructor		-		2,053,009		1,405,878		3,458,887	
Extended Contracts		-		333,174		-		333,174	
Social Worker/Counselor/ Media Spec.		34,574,028		12,020,060		6,187,280		52,781,367	
Speech Pathologist/Audiologist		11,780,863		244,761		-		12,025,624	
Psychologist		5,318,690		1,852,834		1,352,055		8,523,579	
Deans/Facilitators		12,133,804		12,491,151		8,305,325		32,930,280	
Supplementary Pay		59,827		94,199,645		10,091,784		104,351,256	
Substitute - Certified		324,082		9,552,134		1,095,429		10,971,645	
Bonus		-		-		6,445,245		6,445,245	
Additional Responsibility Stipend		28,285		3,037,237		7,539,338		10,604,860	
Staff Development Pay		411,753	<b></b>	397,879	<b></b>	3,933,574	<b></b>	4,743,206	
Professional Educator	\$	518,766,539 48.22%	\$	<u>161,660,157</u> 27.08%	\$	80,844,144 19.42%	\$	<u>761,270,840</u> 36.44%	
Teacher/Media Assistant		30,963,574		7,088,966		11,672,805		49,725,345	
Tutor		1,547,336		7,000,900		1,724,260		3,271,596	
Interpreter/Translator		111,448		534,408		2,101,237		2,747,093	
Physical/ Occupational Therapist		4,878,465		36,120		_,,		4,914,585	
School-based Non-certified Support		2,416,873		1,635,244		7,825,466		11,877,583	
Monitors		1,412,329		2,537,612		-		3,949,941	
Non-Cert. Instructor - Driver/Alt Ed		326,214		-		14,296,458		14,622,672	
Resource Officer/Campus Sec.		5,305,558		1,388,043		-		6,693,601	
Instructional Support Non-certified	\$	46,961,797	\$	13,220,393	\$	37,620,226	\$	97,802,416	
		4.36%		2.21%		9.04%		4.68%	
Office Support		15,867,081		11,578,760		1,138,338		28,584,179	
Technician- Technology		-		6,049,921				6,049,921	
Administrative Specialist		1,293,388		22,430,725		5,397,143		29,121,256	
Staff Development Pay	<b>*</b>	-	<u>_</u>	23,855	¢	-	<u> </u>	23,855	
Technical and Administrative Support	\$	<u>17,160,469</u> 1.59%	\$	40,083,261 6.72%	\$	6,535,481 1.57%	\$	<u>63,779,211</u> 3.05%	

# 2023-2024 PROPOSED CURRENT EXPENSE BUDGET: DETAIL EXPENDITURES BY FUNDING SOURCE

	h [					n (r	
Description	State		County	Federal/Special Revenue/Other			Grand Total
Driver	28,810,748		4,128,513		-		32,939,261
Driver Overtime/Additional Pay	-		1,166		113,500		114,666
Custodian	15,386,879		14,819,178		-		30,206,057
Skilled Trades	11,048,277		15,312,688		96,460		26,457,425
Operational Support Manager	-		307,643		-		307,643
One-time Bonus	-		-		6,568,476		6,568,476
Longevity Pay	2,970,267		611,845		269,890		3,852,002
Overtime Pay	356,025		637,097		203,016		1,196,138
Annual Leave	3,487,214		748,786		-		4,236,000
Disability Pay	679,492		94,183		-		773,675
Staff Development Pay	64,999		571		-		65,570
Salary Differential	-		1,128,164		247,438		1,375,602
Operational Support and Other	\$ 62,803,900	\$	37,789,834	\$	7,498,780	\$	108,092,514
	5.84%		6.33%		1.80%		5.17%
Total Salaries	\$ 676,581,460	\$	286,653,858	\$	134,690,538	\$	1,097,925,857
	62.88%		48.02%		32.36%		52.55%
Employee Benefits							
Employer's Social Security	51,425,918		21,524,521		10,904,055		83,854,494
Employer's Retirement	171,740,755		73,897,715		33,699,212		279,337,682
Employer's Hospitalization Ins.	109,872,411		20,405,397		16,122,017		146,399,825
Employer's Workers' Comp. Ins.	-		-		758,314		758,314
Employer's Unemployment Ins.	-		306,000		-		306,000
Employer's Life Insurance	-		162,539		1,000,994		1,163,533
Total Employee Benefits	\$ 333,039,084	\$	116,296,172	\$	62,484,593	\$	511,819,848
	30.95%		19.48%		15.01%		24.50%
Total Salaries/Employee Benefits	\$ 1,009,620,544	\$	402,950,030	\$	197,175,131	\$	1,609,745,705
	93.84%	<u> </u>	67.51%	Ψ	47.37%	Ψ	77.05%
Non-personnel Costs	0010170		0110170				
Contracted Services	15,186,015		15,840,180		91,375,787		122,401,982
Workshop Expenses	272,055		2,043,950		17,200,436		19,516,441
Advertising Cost	272,000						
Printing and Binding Fees	- 7,500		89,603 50,873		5,000 263,397		94,603 321,770
<b>u</b>			50,873				
Reproduction Costs Other Prof & Tech Services	37,600 2,250		1,070,665		78,500 96,000		1,186,765 98,250
Public Utilities - Electric Services	2,250		-				24,173,262
Public Utilities - Natural Gas	-		12,327,375 3,202,118		11,845,887		3,202,118
Public Utilities – Water and Sewer	-		6,911,863		-		
Waste Management	-				255,391		7,167,254
	-		1,024,609		- 32,222,678		1,024,609
Contracted Repairs & Maintenance	24,500		17,048,819		32,222,018		49,295,997
Rentals/Leases Pupil Transportation - Contracted	- 5,638,942		642,824 2,986,918		- 63,374		642,824 8,689,234
	-,000,012		_,,,,,,,,,,,,,,,,,,,,,,,,,,,,,,,,,,,,,,		50,011		2,200,201

# 2023-2024 PROPOSED CURRENT EXPENSE BUDGET: DETAIL EXPENDITURES BY FUNDING SOURCE

Travel Reimbursement76,750Field Trips165,000Telephone/Telecommunication141,796Postage6,779	) ;	92,946 994,176				Grand Total	
Field Trips165,000Telephone/Telecommunication141,796	) ;			153,448		323,144	
•		337,170		194,778		1,353,954	
Postage 6.770		1,725,821		424,638		2,292,255	
5		169,438		1,500		177,717	
Employee Education Reimbursement 86,000	)	5,000		45,000		136,000	
Membership Dues and Fees 166,142	2	846,464		626,000		1,638,606	
Liability Insurance -		3,184,088		1,271,814		4,455,902	
Vehicle Liability Insurance 128,000	)	20,235		-		148,235	
Property Insurance -		1,730,160		924,485		2,654,645	
Fidelity Bond Premium -		19,879		-		19,879	
Other Insurance and Judgments -		71,500		89,500		161,000	
Indirect Cost -		-		19,613,167		19,613,167	
Unbudgeted Funds - Total Purchased Services \$ 21,939,329	<u> </u>	-	ሱ	1,060,648	¢	1,060,648	
Total Purchased Services         \$ 21,939,329           2.04%	) <u>\$</u>	72,099,504 12.08%	\$	<u>177,811,428</u> 42.71%	\$	271,850,260 13.01%	
Supplies and Materials 20,093,404	I	12,704,730		28,724,737		61,522,871	
State Textbooks 9,128,374		12,704,730		20,724,737		9,128,374	
Other Textbooks 2,417,517		1,761,710		647,500		4,826,727	
Library Books 82,291		372.709		-		455,000	
Computer Software and Supplies 774,366		5,585,854		2,144,434		8,504,654	
Repair Parts, Grease, and Anti-Freeze 568,153		4,551,920		1,148,623		6,268,696	
Gas/Diesel Fuel 7,842,291		1,457,122		-		9,299,413	
Oil 110,188		30,599		-		140,787	
Tires and Tubes 228,998	3	575,896		-		804,894	
Food Purchases -PreK/Extend. Day 35,133	3	337,535		82,882		455,550	
Furniture & Equipment - Inventoried 55,365	5	2,935,992		6,796,841		9,788,198	
Computer Equipment - Inventoried 2,788,661		2,179,769		1,157,428		6,125,858	
Total Supplies and Materials \$ 44,124,741	\$	32,493,836	\$	40,702,445	\$	117,321,022	
4.10%		5.44%		9.78%		5.62%	
Equipment - Capitalized 181,661		84,114		479,138		744,913	
Computer Hardware - Capitalized -		109,497		111,451		220,948	
License and Title Fees 40,540		-		-		40,540	
Total Equipment and Vehicles \$ 222,201	\$	193,611	\$	590,589	\$	1,006,401	
0.02%		0.03%		0.14%		0.05%	
Transfers to Charter Schools		89,178,868		-		89,178,868	
Total Fund Transfers \$ -	\$	89,178,868	\$	-	\$	89,178,868	
0.00%		14.94% -		0.00%		4.27%	
- Grand Total \$ 1,075,906,815	5 \$	- 596,915,849	\$	- 416,279,593	¢	2,089,102,257	
<b>Grand Total</b> <u><b>4</b> 1,073,300,813</u> 100.00%	φ	100.00%	Ψ	100.00%	Ψ	100.00%	

## 2023-2024 PROPOSED CURRENT EXPENSE BUDGET: ALIGNING RESOURCES TO EXCELLENCE PILLARS (in millions)

		STATE	COUNTY	FEDERAL	OTHER/ SPECIAL	TOTAL PROPOSED OPERATING BUDGET
ACADEMIC EXCELLENCE	Delivering a student-first environment by creating student and family services and experiences that are unparalleled	\$ 554.6	\$ 212.8	\$ 194.3	\$ 0.5	\$ 962.2
PEOPLE EXCELLENCE	Build and strengthen culture and further our commitment of excellence for all CMS employees	\$ 223.4	\$ 124.1	\$ 47.5	\$ 0.9	\$ 395.9
OPERATIONAL EXCELLENCE	Optimize operational processes through aligned systems and tools that achieve desired results	\$ 244.1	\$ 236.1	\$ 115.5	\$ 17.5	\$ 613.2
ENGAGEMENT EXCELLENCE	Leading the way through an interconnected ecosystem of families, community, corporations, and organizations	\$ 53.7	\$ 24.0	\$ 39.7	\$ 0.4	\$ 117.8

# Proposed County Appropriation



2022-23 ADOPTED BUDGET	\$ 557,956,214
2022-23 BASE BUDGET	\$ 557,956,214
I. SUSTAINING OPERATIONS	
A. Program Continuation	
1. School Resource Officers - contract rate and fuel increases	\$ 757,610
Total Sustaining Operations	\$ 757,610
II. INVESTING IN OUR EMPLOYEES	
A. Salaries and Benefits	
1. Salary Increases - anticipated state increases	
Teachers and other certified staff - estimated at average of 3%	2,372,622
Assistant principals - estimated at average of 3%	458,178
Principals - estimated at 3%	194,430
Non-certified staff - estimated at 3%	3,753,651
2. Market and Equity Pay Adjustments - principals and non-certified support staff	10,125,971
3. County Local Supplement Increase - increase in supplement for teachers and certified staff	5,970,664
4. Health Insurance increase - currently \$7,397, estimated at \$8,004	1,704,449
5. Retirement Rate Increase - currently 24.5%, estimated at 26.04%	 4,199,506
Total Investing In Our Employees	\$ 28,779,471
III. STUDENT GROWTH AND ADDITIONAL SPACE	
A. 1. Charter School Enrollment Growth - 1,815 new students	 6,814,464
Total Student Enrollment Growth Costs	\$ 6,814,464
B. New Schools and Additional Facility Space	
1. Staffing for Two New Elementary Schools	362,266
2. Maintenance and Operating Costs for Two New Schools and Added Square Footage	 1,191,344
Total New School and Additional Facility Space Costs	\$ 1,553,610
Total Student Growth and Additional Space Costs	\$ 8,368,074
IV. PROGRAM EXPANSION AND NEW INITIATIVES	
A. Enhanced Cyber Defense	839,677
B. Office of Compliance and Ethics	 214,803
Total Program Expansion and New Initiatives	\$ 1,054,480
2023-2024 PROPOSED COUNTY APPROPRIATION	\$ 596,915,849
CHANGE FROM PRIOR YEAR APPROPRIATION	\$ 38,959,635

# 2023-2024 PROPOSED CURRENT EXPENSE BUDGET: PROPOSED COUNTY APPROPRIATION

	Salaries and Benefits			Purchased Services
EXPENDITURES				
Regular Instructional	\$	165,035,120	\$	5,079,552
Special Populations		25,442,100		2,044,245
Alternative Programs		20,036,314		409,902
School Leadership Services		35,523,844		-
Co-Curricular		3,389,110		1,962,705
School-Based Support		27,685,098		2,217,452
Support and Development		10,322,500		820,577
Special Population Support and Development		1,927,146		195,523
Alternative Programs Support and Development		1,922,070		21,110
Technology Support		11,008,132		2,401,747
Operational Support		59,708,840		46,691,084
Financial and Human Resource Services		17,180,225		7,243,951
Accountability		5,216,285		440,421
System-wide Pupil Support		4,283,128		63,301
Policy, Leadership and Public Relations		14,270,118		2,507,934
Charter School Pass-through		-		-
TOTAL EXPENDITURES	\$	402,950,030	<u>\$</u>	72,099,504
PERCENTAGE OF TOTAL		67.51%		12.08%

Note: The description for each category is on the following pages 40-47.

# CHARLOTTE-MECKLENBURG BOARD OF EDUCATION 2023-2024 PROPOSED CURRENT EXPENSE BUDGET: PROPOSED COUNTY APPROPRIATION

S	upplies and Materials	Furniture and Equipment	Charter School Pass-through	Total	% of Total Budget
\$	15,500,751	\$ 128,739	-	\$ 185,744,162	31.12%
	738,324	-	-	28,224,669	4.73%
	941,797	-	-	21,388,013	3.58%
	498,717	-	-	36,022,561	6.03%
	207,290	-	-	5,559,105	0.93%
	557,227	-	-	30,459,777	5.10%
	186,234	-	-	11,329,311	1.90%
	61,433	-	-	2,184,102	0.37%
	4,650	-	-	1,947,830	0.33%
	4,351,167	-	-	17,761,046	2.98%
	8,086,294	64,872	-	114,551,090	19.19%
	564,827	-	-	24,989,003	4.19%
	313,948	-	-	5,970,654	1.00%
	271,518	-	-	4,617,947	0.77%
	209,659	-	-	16,987,711	2.85%
	-		89,178,868	89,178,868	<u>14.94</u> %
\$	32,493,836	<u>\$ 193,611</u>	\$ 89,178,868	\$ 596,915,849	<u>100.00</u> %
	5.44%	0.03%	14.94%	100.00%	

## **Instructional Services**

Instructional services include the costs of activities dealing directly with the interaction between teachers and students. Teaching may be provided for students in a school classroom, in another location such as a home or hospital, and in other learning situations such as those involving co-curricular activities. It may also be provided through some other approved medium. Included here are the costs of salaries and benefits for teachers, instructional assistants, instructional leadership and support staff, as well as contracted instructional services, instructional supplies, materials, and equipment, professional development, and any other cost related to direct instruction of students.

Costs of activities involved in evaluating, selecting, and implementing textbooks and other instructional tools and strategies, curriculum development, demonstration teaching, and delivering staff development are also included here. Any site-based instructional supervisor or coordinator coded to this function should spend at least 75% of his/her time on these duties.

## 5100 <u>Regular Instructional Services</u>

## \$185,744,162

Costs of activities that provide students in grades K-12 with learning experiences to prepare them for activities as workers, residents, and family members. They include costs of those individuals responsible for providing school curriculum development and coordination as well as lead teachers for regular instructional services. (Not included are those programs designed to improve or overcome physical, mental, social and/or emotional impediments to learning.)

## Regular Curricular Services

Costs of activities which are organized into programs of instruction to provide students with learning opportunities to prepare for and achieve personal, health, and career objectives.

## **CTE Curricular Services**

Costs of activities that provide students with the opportunity to develop the knowledge, skills and attitudes needed for training in a specialized field of employment (or occupational field), and are not on the college preparatory track.

## 5200 Special Populations Services

## \$28,224,669

Costs of activities for identifying and serving students (in accordance with state and federal regulations) having special physical, emotional, or mental impediments to learning. Also included are those students identified as needing specialized services such as limited English proficiency and gifted education. They include costs of those individuals responsible for providing school curriculum development and coordination as well as lead teachers for special populations services. (Certain categories of funds require that expenditures coded here must be in addition to regular allotments such as classroom teachers, textbooks, etc.) These programs include pre-kindergarten, elementary, and secondary services for the following groups of students.

## Children With Disabilities Curricular Services

Costs of activities for students identified as being mentally impaired, physically handicapped, emotionally disturbed, those with learning disabilities, physical therapy, or other special programs for student with disabilities.

## Children With Disabilities CTE Curricular Services

Costs of activities for students identified as being mentally impaired, physically handicapped, emotionally disturbed, or those with learning disabilities, requiring specialized CTE programs, as well as for occupational therapy.

# **PROPOSED COUNTY APPROPRIATION BY MAJOR FUNCTION**

## Pre-K Children With Disabilities Curricular Services

Costs of activities provided for Pre-K-aged children (under the age of five) who have been identified as being mentally impaired, physically handicapped, emotionally disturbed, or those with learning disabilities.

## Speech and Language Pathology Services

Costs of activities that identify students with speech and language disorders, diagnose and appraise specific speech and language disorders, refer problems for medical or other professional attention necessary to treat speech and language disorders, provide required speech treatment services, and counsel and guide students, parents, and teachers, as appropriate.

## Audiology Services

Costs of activities that identify students with hearing loss; determine the range, nature, and degree of hearing function; refer problems for medical or other professional attention appropriate to treat impaired hearing; treat language impairment; involve auditory training, speech reading (lip-reading), and speech conversation; create and administer programs of hearing conversation; and counsel guidance of students, parents, and teachers, as appropriate.

## Academically/Intellectually Gifted Curricular Services

Costs of activities to provide programs for students identified as being academically gifted and talented.

## Limited English Proficiency Services

Costs of activities to assist students from homes where the English language is not the primary language spoken to succeed in their educational programs.

## 5300 Alternative Programs and Services

## \$21,388,013

Costs of activities designed to identify students likely to be unsuccessful in traditional classrooms and/or to drop out and to provide special alternative and/or additional learning opportunities for these at-risk students. They include costs of those individuals responsible for providing school curriculum development and coordination as well as lead teachers for alternative programs and services. Programs include summer school instruction, remediation, alcohol and drug prevention, extended day, services to help keep students in school, as well as alternative educational settings, instructional delivery models, and supporting services for identified students.

## Alternative Instructional Services K-12

Costs of activities designed to provide alternative learning environments (programs or schools) during the regular school year for students likely to be unsuccessful in traditional classrooms.

## Attendance and Social Work Services

Costs of activities designed to improve student attendance at school and which attempt to prevent or solve student problems involving the home, the school, and the community.

## Remedial and Supplemental K-12 Services

Costs of activities designed to improve student performance by providing remedial support and supplemental assistance during the regular school day in grades K-12 to students enabling them to succeed in their learning experiences. Title I activities provided during the school day would be coded here.

## Pre-K Readiness/Remedial and Supplemental Services

Costs of activities designed to provide additional assistance to Pre-K-aged students to strengthen their abilities to be successful in the K-12 course of studies. Smart Start, More-At-Four, and Head Start would be coded here.

## Extended Day/Year Instructional Services

Costs of activities designed to provide additional learning experiences for students outside of the regular required school calendar. These activities include remedial instructional programs conducted before and after school hours, on Saturdays, during the summer, or during intersession breaks.

#### 5400 **School Leadership Services**

Costs of activities concerned with directing and managing the learning opportunities for students within a particular school. They include costs of the activities performed by the principal and assistant principals while they supervise and evaluate the staff members of the school, assign duties to staff members, supervise and maintain the records of the school, communicate the instructional needs and successes of the students to the various school stakeholders and community, and coordinate school instructional activities with those of the LEA. These activities also include the work of clerical staff, in support of the teaching and leadership functions.

#### 5500 Co-Curricular Services

Costs of school-sponsored activities, under the guidance and supervision of LEA staff, designed to motivate students, provide enjoyable experiences, and assist in skill development. Co-curricular activities normally supplement the regular instructional program and include such activities as band, chorus, choir, speech and debate. Also included are student-financed and managed activities such as clubs and proms.

#### 5800 School-Based Support Services

Costs of school-based student and teacher support activities to facilitate and enhance learning opportunities for students. These include the areas of educational media services, student accounting, guidance services, health, safety and security support services, instructional technology services, and unallocated staff development.

## Educational Media Services

Costs of activities supporting the use of all teaching and learning resources, including media specialists and support staff, hardware, software, books, periodicals, reference books, internet-based services, and content materials.

## Student Accounting

Costs of activities of acquiring and maintaining records of school attendance, location of home, family characteristics, census data, and the results of student performance assessments. Portions of these records become a part of the cumulative record which is sorted and stored for teacher and guidance information. Pertinent statistical reports are prepared under this function as well. Include SIMS/NCWise clerical support and school-based testing coordinator activities here.

## **Guidance Services**

Costs of activities involving counseling with students and parents, consulting with other staff members on learning problems, evaluating the abilities of students, assisting students in personal and social development, providing referral assistance, and working with other staff members in planning and conducting guidance programs for students. Include career development coordination services in this area.

## Health Support Services

Costs of activities concerned with the health of the students. Included in this area are activities that provide students with appropriate medical, dental, and nursing services.

\$5,559,105

## \$30,459,777

## \$36,022,561

## Safety and Security Support Services

Costs of activities concerned with the security and safety of the students, staff, buildings and grounds. Included in this area are expenses related to school resource officers, traffic directors, crossing guards, security at athletic events, security officials, and security systems.

## Instructional Technology Services

Cost of activities to support the technological platform for instructional staff and students. This will include technology curriculum development, training, software, and other learning tools. Examples would include help desk services and programmers for instruction.

## Staff Development Unallocated

Costs of activities to provide staff development for all instructional areas when the training provided is not for a purpose code-specific area, or when staff development funds are appropriated to a school for direct payments.

## Parent Involvement Services

Costs of activities which encourage and support parent involvement in the schools. Include activities which train parents to provide better learning opportunities for their children.

## Volunteer Services

Costs of activities which encourage and support volunteerism in the schools.

## System-Wide Support Services

System-wide support services include the costs of activities providing system-wide support for school-based programs, regardless of where these supporting services are based or housed. These services provide administrative, technical, personal, and logistical support to facilitate, sustain, and enhance instruction. Included here are the costs of salaries and benefits for program leadership, support and development and associated support staff, contracted support services, supplies, materials and equipment, professional development, and any other cost related to the system-wide support for the school-based programs of the school system. Costs of activities involved in developing/administering budgets, authorizing expenditures of funds, evaluating the performance of subordinates, developing policies and/or regulations for the district as a whole are included here.

## 6100 Support and Development Services

## \$11,329,311

Costs of activities that provide program leadership, support, and development services for programs providing students in grades K-12 with learning experiences to prepare them for activities as workers, residents, and family members (Not included are program leadership, support and development services for programs designed to improve or overcome physical, mental, social and/or emotional impediments to learning.)

## Regular Curricular Support and Development Services

Costs of activities to provide program leadership, support, and development services for regular curricular programs of instruction to provide students with learning opportunities to prepare for and achieve personal, health, and career objectives.

## CTE Curricular Support and Development Services

Costs of activities to provide program leadership, support, and development services for programs of instruction to provide students with the opportunity to develop the knowledge, skills and attitudes needed for training in a specialized field of employment (or occupational field), and are not on the college preparatory track.

# PROPOSED COUNTY APPROPRIATION BY MAJOR FUNCTION

## 6200 Special Population Support and Development Services

Costs of activities to provide program leadership, support, and development services primarily for identifying and serving students (in accordance with state and federal regulations) having special physical, emotional, or mental impediments to learning. Also included are support and development services for those students needing specialized services such as limited English proficiency and gifted education. These programs include pre-kindergarten, elementary, and secondary services for the special populations.

## 6300 <u>Alternative Programs and Services Support and Development Services</u>

Costs of activities to provide program leadership, support, and development services for programs designed to identify students likely to be unsuccessful in traditional classrooms and/or to drop out and to provide special alternative and/or additional learning opportunities for these at-risk students. Costs related to state Assistance Teams are also included here. Programs include summer school instruction, remediation, alcohol and drug prevention, extended day, services to help keep students in school, as well as alternative educational settings, instructional delivery models, and supporting services for identified students.

## 6400 <u>Technology Support Services</u>

Costs of central based activities associated with implementing, supporting and maintaining the computer hardware, software, peripherals, technical infrastructure which provide technology system services to the LEA as a whole. Also included is the development and implementation of technological systems; and technology user support services for the LEA.

## 6500 Operational Support Services

Costs of activities for the operational support of the school system such as printing and copying services, communication services, utility services, transportation of students, facilities, planning and construction, custodial and housekeeping services, maintenance services, and warehouse and delivery services. (Does <u>not</u> include any costs which may be coded to one or more specific purpose functions.)

## **Communication Services**

Costs of general telephone and telecommunication services for the LEA. Include in this area general line charges, communication devices, LEA-wide postage purchases, and general telecommunication system support. Does <u>not</u> include any costs which may be coded to one or more specific purpose functions.

## Printing and Copying Services

Costs of activities of printing and publishing publications such as annual reports, school directories, and manuals. Also included are the lease/purchase of copier equipment for the school system, as well as centralized services for printing and publishing school materials and instruments such as school bulletins, newsletters, notices, teaching materials, and other items used by the LEA and their individual schools.

## Public Utility and Energy Services

Costs of activities concerned with public utility and energy product consumption.

## Custodial/Housekeeping Services

Costs of activities concerned with housekeeping duties necessary for the clean and healthy environment of the building structures of a school or other buildings of the LEA.

## Transportation Services

Costs of activities concerned with the conveying of students to and from school, as provided by state and federal law. Included are trips between home and school and trips to school activities.

## Warehouse and Delivery Services

Costs of activities concerned with the receiving, storing, and distributing of supplies, furniture, equipment, materials, and mail.

## \$2,184,102

\$1,947,830

\$17,761,046

## \$114,551,090

## Facilities Planning, Acquisition and Construction Services

Costs of activities concerned with acquiring land and buildings, remodeling buildings, constructing buildings and additions to buildings, improving sites, and up-dating service systems. This would include the costs of contracted construction management as well as architectural and engineering, educational specifications development and other services as well as those contracted services generally associated with the primary construction costs.

## Maintenance Services

Costs of activities concerned with the repair and upkeep of the building structures, mechanical equipment, underground utility lines and equipment, and surrounding grounds of a school or other buildings of the LEA.

## 6600 Financial and Human Resource Services

Costs of activities concerned with acquisition, management, reporting and protection of financial resources; and with recruitment, retention, placement, and development of human resources for the LEA.

## **Financial Services**

Costs of activities concerned with the financial operations of the LEA. These operations include budgeting, receiving and disbursing of funds, financial and property accounting, payroll, purchasing, risk management, inventory control, and managing funds as required in the School Budget and Fiscal Control Act.

## Human Resource Services

Costs of activities concerned with maintaining an efficient, effective staff for the LEA including such activities as recruitment, retention, placement, and development of human resources for the LEA.

## 6700 Accountability Services

Costs of activities concerned with the development, administration, reporting and analysis of student progress. This area includes the testing and reporting for student accountability, such as end of grade and end of course testing, disaggregation, analysis, and reporting of school and student performance. This area also includes the planning, research development and program evaluation costs of the school system.

## Student Testing Services

Costs of activities to provide the development, administration, reporting and analysis of student progress, and results of student performance assessments, including the testing and reporting for student accountability.

## Planning, Research Development and Program Evaluation

Costs of activities to provide the planning, research development and program evaluation costs of the school system.

## 6800 System-wide Pupil Support Services

Costs of activities that provide program leadership, support, and development services for system-wide pupil support activities for students in grades K-12. These areas include educational media support, student accounting support, guidance support, health support, safety and security support, and instructional technology support system-wide services.

## Educational Media Support Services

Costs of activities to provide leadership, support, and development services for system-wide pupil support activities involving the use of all teaching and learning resources.

## \$5,970,654

\$4,617,947

## \$24,989,003

## Student Accounting Support Services

Costs of activities to provide leadership, support, and development services for system-wide pupil support activities of acquiring and maintaining records of school attendance, location of home, family characteristics, and census data.

## Guidance Support Services

Costs of activities to provide leadership, support, and development services for system-wide pupil support activities involving counseling with students and parents, consulting with other staff members on learning problems, evaluating the abilities of students, and other guidance services, in addition to career development coordination support services.

## Health Support Services

Costs of activities to provide leadership, support, and development services for system-wide pupil support activities concerned with the health of the students.

## Safety and Security Support Services

Costs of activities to provide leadership, support, and development services for system-wide pupil support activities concerned with the security and safety of the students, staff, buildings and grounds.

## Instructional Technology Support Services

Costs of activities to provide leadership, support, and development services for system-wide pupil support activities to provide learning opportunities in technology for staff and students, to include technology curriculum development, training, software, and other learning tools.

#### 6900 Policy, Leadership and Public Relations Services

\$16,987,711 Costs of activities concerned with the overall general administration of and executive responsibility for the entire

## Board of Education

LEA.

Costs of activities of the elected body which has been created according to state law and vested with responsibilities for educational planning, policy, and activities in a given LEA.

## Legal Services

Costs of activities concerned with providing legal advice and counsel to the Board of Education and/or school system.

## Audit Services

Costs of activities concerned with the annual independent financial audit as well as the internal audit functions in a school system.

## Leadership Services

Costs of activities performed by the superintendent and such assistants as deputy, associate, assistant superintendents, and other system-wide leadership positions generally directing and managing all affairs of the LEA. These include all personnel and materials in the office of the chief executive officer.

## Public Relations and Marketing Services

Costs of activities concerned with writing, editing, and other preparation necessary to disseminate educational and administrative information to the public thorough various news media or personal contact. This area includes marketing and public information services associated with promoting the school system as a positive entity.

## **Non-Programmed Charges**

Non-Programmed charges are conduit-type (outgoing transfers) payments to other LEAs or other administrative units in the state or in another state, transfers from one fund to another fund in the LEA, appropriated but unbudgeted funds, debt service payments, scholarship payments, payments on behalf of educational foundations, contingency funds, and other payments that are not attributable to a program.

## 8100 Payments to Other Governmental Units

## \$89,178,868

Include payments to other LEAs (including charter schools) or governmental units, which are generally for tuition and transportation for services rendered to pupils residing in the paying LEA. It is also used for indirect cost when used in conjunction with object code 392.

This page left blank intentionally.

Capital Outlay/Leases



# **CAPITAL OUTLAY DESCRIPTION**

The 1987 Session of the General Assembly passed legislation (House Bill 1155 and 1142) establishing two funds to assist county governments in meeting their public school building capital needs. One was the Critical School Facility Needs Fund administered by the State Board of Education; the other is the Public School Capital Building Fund (which was administered by the Office of State Budget and Management from 1987 through June 30, 2003) The General Assembly of North Carolina included in the budget for the 2003-04 fiscal year (HB397) a provision that transfers the Public School Building Capital Fund from the Office of State Budget and Management to the Department of Public Instruction.

Public School Capital Building Fund is funded from corporate income taxes collected by the state and from interest income earned from cash balances in the fund. These funds are deposited quarterly into the Public School Capital Building Fund and allocated to individual counties based on their public school enrollment. These funds may be used to fund public school building capital and technology equipment needs. In the event a county finds that it does not need all or part of the funds allocated to it for capital outlay projects, the unneeded funds allocated to that county may be used to retire any indebtedness incurred by the county for public school facilities. Historically, the County withdrew funds from the Public Schools Capital Building Fund to fund Charlotte Mecklenburg Schools' Capital Outlay Budget. However, since 2006-07 these funds have been used for debt service on school related debt and the Capital Outlay Budget has been funded with County revenues.

The Capital Outlay Budget is designed to provide pay-as-you-go funding for systematic and scheduled repair and replacement of the school system's major assets such as roofs, heating and air conditioning units, paved areas, furniture, and equipment.

The Building Services Department of Charlotte-Mecklenburg Schools is responsible for developing a fiveyear plan for major maintenance items such as re-roofing, replacement of heating and air conditioning units, re-paving of parking lots and drives, etc. Requests from the schools and departments are evaluated, and a set of prioritized projects is established.

The following four-year comparison schedule summarizes the budget for the capital replacement expenditures.

# **CAPITAL OUTLAY BUDGET**

# SCHEDULE OF REVENUES AND EXPENDITURES

	2023-24	2022-23	2021-22	2020-21
	Proposed	Adopted	Adopted	Adopted
REVENUES	Budget	Budget	Budget	Budget
County Capital Outlay	27,960,000	32,960,000	22,960,000	22,560,000
TOTAL CAPITAL OUTLAY REVENUES	\$ 27,960,000	\$ 32,960,000	\$ 22,960,000	\$ 22,560,000
	<u> </u>	<u> </u>	<u>φ 22,000,000</u>	<u> </u>
EXPENDITURES				
Buildings and Sites				
Roofs	\$ 6,490,000	\$ 5,540,000	\$ 2,624,250	\$ 290,448
Heating and Air Conditioning	6,600,000	12,996,000	3,284,616	13,865,975
Asphalt Resurfacing & Paving	412,000	1,550,000	845,250	54,999
Plumbing	-	525,000	31,000	265,758
Carpeting	1,030,000	270,000	422,000	433,558
Stage Curtains	120,000	120,000	60,000	-
Sites	4,980,000	4,710,000	2,625,000	531,652
Renovations	6,033,000	5,335,000	1,210,000	1,142,162
Electrical	2,295,000	1,914,000	607,500	575,064
Transportation Garage Facilities	-	-	10,500,000	-
Total Buildings and Sites	\$ 27,960,000	\$ 32,960,000	\$ 22,209,616	\$ 17,159,616
Furniture and Equipment				
Classroom and Office Equipment	\$-	\$-	\$ 550,384	\$ 550,384
Computer Equipment - Instructional	-	-	100,000	100,000
Vehicles	-	-	-	50,000
Insurance Claims	-		100,000	100,000
Total Furniture and Equipment	\$ -	\$-	\$ 750,384	\$ 800,384
Security Enhancement projects				\$ 4,600,000
TOTAL CAPITAL OUTLAY EXPENDITURES	<u>\$ 27,960,000</u>	<u>\$ 32,960,000</u>	\$ 22,960,000	<u>\$ 22,560,000</u>

# LEASE, INSTALLMENT CONTRACTS & DEBT MANAGEMENT

The Charlotte-Mecklenburg Board of Education is limited by North Carolina General Statutes with regards to the types of debt it can issue and for what purpose that debt can be used. Local Boards of Education in North Carolina have no direct tax levying and limited borrowing authority. The Board's long-term debt obligations include installment purchases for school buses, compensated employee absences, energy performance contracts for the purpose of furnishing certain professional services designed to reduce energy consumption and operational costs, capital leases and various annual leases principally for office equipment. Mecklenburg County holds all debt issued for school capital construction.

As required by General Statute §115C-528(g), the Board of Education is submitting information concerning lease purchase contracts and installment purchase contracts as part of the annual budget. The following information is submitted in order to comply with the Statute's requirement.

## A. Leases

The Board has entered into various agreements to lease certain buildings and equipment. The lease agreements qualify as other than short-term leases under GASB 87 and, therefore, have been recorded at the present value of the future minimum payments as of the date of their inception.

Lease agreements where Board is the lessee are summerized as follows:

	Date Ranges	Payment Terms	Payment Amount	Range of Interest rates	ance 0, 2022
Building Space	8/17/2017 - 8/1/2018	3-5 years	\$44 / month	0.3% - 2.8%	\$ 1,408
Equipment	10/1/2023	3 years	\$509 / year	0.4%	 506
			Total lease	e agreements	\$ 1,914

The future minimum lease obligations and the net present value of these minimum lease payments as of June 30, 2022, were as follows:

	Governmental Activities						
Year Ending June 30,	Principal		Interest		Interest To		
2023	\$	1,007	\$	28	\$	1,035	
2024		439		20		459	
2025		468		7		475	
Total		1,914		55		1,969	

## B. Installment Purchases

The Board is authorized to finance the purchase of school buses under G.S. 115C-528(a). Session law 2003-284, section 7.25 authorized the State Board of Education to allot monies for the payments on financing contracts entered into pursuant to G.S. 115C-528. The State has accepted the bid to purchase Thomas Built Buses through a special third-party financing arrangement by Banc of America Public Capital Corp at total payments less than the purchase price.

The future minimum payment of the installment purchases as of June 30, 2022, are as follows (expressed in thousands):

Year Ending June 30	Government Activities
2023	3,508
2024	1,928
2025	262
2026	263
Total Payments	\$ 5,961

This page left blank intentionally.

**Enterprise Programs** 



# CHARLOTTE-MECKLENBURG BOARD OF EDUCATION SCHOOL NUTRITION SERVICES DESCRIPTION

The mission of School Nutrition Services is to have caring professionals offer students nutritious, appealing, and affordable meals in support of academic success.

The Healthy, Hunger-Free Kids Act of 2010 (Public Law 111-296) authorized establishment of nutrition standards for all foods served in schools and it provided for an alternative to household applications for free and reduced meals in high poverty schools under the Community Eligibility Provision (CEP). The overall purpose of CEP is to improve access to nutritious meals in high poverty schools by providing meals to all students at no cost. Students in 68 Charlotte-Mecklenburg Schools are participating in CEP and are receiving all meals at no cost. In addition, School Nutrition Services provides a Universal Breakfast program that makes breakfast available to students in non-CEP schools at no cost.

School Nutrition Services serves more than 40,000 breakfasts and 70,000 lunches each day. Another 12,000 customers are reached each day through adult meals and supplemental food sales. Charlotte-Mecklenburg Schools' Before School, After School and Extended Year tutoring programs consume 10,500 snacks and supper meals per day. There are 166 full service cafeteria operations. Meals are transported to seven satellite locations that house small specialty education programs, six short term suspension sites, and seven alternative and academy programs.

# SCHOOL NUTRITION SERVICES SCHEDULE OF REVENUES, EXPENSES, AND CHANGES IN RETAINED EARNINGS

	h	 h		h		
	2023-24	2022-23		2021-22		2020-21
	Proposed	Adopted		Actual		Actual
	Budget	Budget	Ex	penditures*	Ex	penditures*
OPERATING REVENUES:						
Student Meals	\$ 6,952,582	\$ 7,858,912	\$	109	\$	(390,681)
Supplemental Sales	 5,652,131	4,068,755		4,308,808		269,328
Total Operating Revenues	\$ 12,604,713	\$ 11,927,667	\$	4,308,917	\$	(121,353)
OPERATING EXPENSES:						
Food and Commodities	\$ 40,129,832	\$ 38,169,633	\$	27,889,763	\$	16,476,254
Salaries	28,846,749	24,850,697		21,871,440		17,532,059
Employee Benefits	7,409,952	4,977,895		4,055,443		4,652,958
Materials and Supplies	3,821,005	3,719,975		2,101,956		829,648
Depreciation	1,500,000	1,500,000		1,117,904		1,245,181
Contracted Services	4,393,545	2,565,144		2,648,489		5,893,339
Other	 3,888,952	3,276,154		2,741,204		3,082,861
Total Operating Expenses	\$ 89,990,034	\$ 79,059,498	\$	62,426,200	\$	49,712,299
OPERATING INCOME (LOSS)	(77,385,321)	(67,131,831)		(58,117,283)		(49,833,653)
U.S. Government Subsidy and Commodities Interest Revenue and Other Misc. Revenue	\$ 63,579,034 3,332,632	\$ 57,797,368 1,632,973	\$	86,978,544 1,796,458	\$	29,740,909 1,018,247
Total Non-Operating Revenue	\$ 66,911,665	\$ 59,430,341	\$	88,775,002	\$	30,759,156
INCOME (LOSS) BEFORE OPERATING TRANSFER	\$ (10,473,656)	(7,655,552)		30,657,719		(19,074,497)
OPERATING TRANSFER FROM GENERAL FUND				45,000		435,900
APPRORIATION FROM RETAINED EARNINGS	 10,473,656	7,655,552		-		-
Change in Net Position	\$ -	\$ -	\$	30,702,719	\$	(18,638,597)

NOTE: Under a United States Department of Agriculture waiver, all meals were provided at no charge for the 2021-2022 school year.

\* Actuals are presented on a budgetary basis and include encumbrances.

## CHARLOTTE-MECKLENBURG BOARD OF EDUCATION SCHOOL NUTRITION SERVICES COMPARISON OF MEAL PRICES

	BREAKFAST		Γ	LUNCH					
	Elementary	Secondary	Adult		Eleme	ntary	Secon	dary	Adult
2023-24 Proposed	No Charge	No Charge	A La Carte		\$	2.75	\$	3.00	A La Carte
2022-23	No Charge	No Charge	A La Carte		\$	2.75	\$	3.00	A La Carte
2021-22	No Charge	No Charge	A La Carte		\$	2.75	\$	3.00	A La Carte
2020-21	No Charge	No Charge	A La Carte		\$	2.75	\$	3.00	A La Carte
2019-20	No Charge	No Charge	A La Carte		\$	2.75	\$	3.00	A La Carte
2018-19	No Charge	No Charge	A La Carte		\$	2.25	\$	2.50	A La Carte
2017-18	No Charge	No Charge	A La Carte		\$	2.25	\$	2.50	A La Carte
2016-17	No Charge	No Charge	A La Carte		\$	2.25	\$	2.50	A La Carte
2015-16	No Charge	No Charge	A La Carte		\$	2.25	\$	2.50	A La Carte
2014-15	No Charge	No Charge	A La Carte		\$	2.25	\$	2.50	A La Carte
2013-14	No Charge	No Charge	A La Carte		\$	2.25	\$	2.25	A La Carte
2012-13	\$ 1.25	\$ 1.25	A La Carte		\$	2.15	\$	2.15	A La Carte
2011-12	\$ 1.25	\$ 1.25	A La Carte		\$	2.05	\$	2.05	A La Carte

# CHARLOTTE-MECKLENBURG BOARD OF EDUCATION AFTER SCHOOL ENRICHMENT PROGRAM DESCRIPTION

The mission of the After School Enrichment Program (ASEP) is to provide families with: (1) affordable afterschool care, (2) a safe environment beyond school hours, (3) experiences linking education, enrichment and exploration and (4) people who are committed to competitively preparing students for the 21<sup>st</sup> Century. ASEP offers exciting activities which stimulate children to be healthier and happier; including sports, art activities and computer exploration. The After School Enrichment Programs operate in the CMS schools, utilizing age appropriate materials and equipment for students. From the media center to the playground, students spend out-of-school hours in safe and stimulating environments. Currently the ASEP curriculum is aligned with the NC Common Core and Essential Standards. ASEP Site Coordinators, school administrators and teachers work together to ensure that the programs supplement the learning taking place during the school day.

Besides academic support, ASEP focuses on the development of children's social and emotional skills. Program leaders are respectful and positive toward students, mindful of the importance of appropriate role models. Students are encouraged to develop friendships with schoolmates that for some will last many years.

Because of the pandemic, staffing for the before and after school sites have been impacted tremendously. As families are returning to in-person work, demand for ASEP has increased. Staffing continues to be a challenge. Further conversations are on-going to determine opening/closing additional sites in the fall pending adequate staffing/enrollment and the budget will be adjusted accordingly.

For the 2023-2024 School Year ASEP will utilize awarded NC DHHS Child Care Stabilization Grant funds to offset some of operating expenses covering 72 licensed locations.

The After School Enrichment Program is currently offered at 80 locations, which includes five Pre-K-6, nine K-8, one middle school, and 65 elementary school sites. ASEP currently serves on average 871 students per week in Before School and 2530 students in the After School Programs. ASEP operates as an Enterprise Fund. ASEP is offered at 3 locations free of charge due to 21<sup>st</sup> CCLC grant funding.

The 2023-24 proposed budget does include a program price increase for the Before School and After School programs. The price for each program varies depending on the end of day bell schedule:

	Before School	After School
2:45 bell schedule	\$37	\$82
3:00 bell schedule	\$42	\$77
3:15 bell schedule	\$47	\$72
3:30 bell schedule	\$52	\$67
3:45 bell schedule	\$57	\$62
4:15 bell schedule	\$67	\$52

# AFTER SCHOOL ENRICHMENT PROGRAM SCHEDULE OF REVENUES, EXPENSES, AND CHANGES IN RETAINED EARNINGS

	2023-24			2022-23		2021-22		2020-21	
	Proposed		Adopted		Actual		Actual		
	Budget		Budget		Expenditures		Expenditures		
								<u> </u>	
OPERATING REVENUES:									
Participant Fees	\$	9,091,799	\$	8,673,642	\$	9,117,532	\$	1,661,140	
NC Stabilization Grants		495,930		-		-		-	
Total Operating Revenues	\$	9,587,729	\$	8,673,642	\$	9,117,532	\$	1,661,140	
OPERATING EXPENSES:									
Salaries	\$	6,289,367	\$	5,182,864	\$	5,271,568	\$	4,262,266	
Benefits		2,002,587		1,702,258		1,536,605		1,137,987	
Food Costs		316,330		240,520		868,970		54,747	
Material and Supplies		154,910		1,034,944		1,440,389		38,321	
Contracted Services/Field Trips		508,966				-		515	
Other		495,569		515,056		-		690,878	
Total Operating Expenses	\$	9,767,729	\$	8,675,642	\$	9,117,532	\$	6,184,714	
OPERATING INCOME (LOSS)	\$	(180,000)	\$	(2,000)	\$	(85,980)	\$	(4,523,574)	
NON-OPERATING REVENUES:									
Interest Income	\$	180,000	\$	2,000	\$	8,671	\$	14,352	
Contributions and Grants						-		303,555	
Total Non-Operating Revenue		180,000		2,000		8,671		317,907	
Change in Net Position	\$	-	\$	-	\$	(77,309)	\$	(4,205,667)	

This page left blank intentionally.

# **Results and Accountability**



In December 2021, the Charlotte-Mecklenburg Board of Education adopted four goals. Each goal has an annual target for School Year 2022-23 school year and School Year 2023-24. These goals reflect the vision and values of our community, as well as identified organizational challenges. In pursuit of these goals, the superintendent, and by virtue her staff, must adhere to a set of guardrails. Adherence to the guardrails is determined by monitoring a set of indicators annually. Strategies, priorities and investments for this and the coming school year are aligned to these goals.

Please refer to page 5 for Goals and Guardrails and 2021-2022 performance.

## Performance in the goal areas varied in School Year 2021-2022.

Performance in the goal areas varied in SY2021-22. Goal 1, which focuses on the College and Career Ready (CCR) rates in English Language Arts (ELA) of Black and Hispanic 3<sup>rd</sup> graders, declined from the prior school year. However, those declines reflect that a far smaller percentage of students began the school year CCR after the pandemic. At the onset of the 2021-22 school year, CCR rates for Black and Hispanic 3<sup>rd</sup> graders stood at 3.1%, down from 9.3% the year before. That decline in where 3<sup>rd</sup> graders began the year, influenced where they ended the year.

Goal 2, Math I CCR rates in grades 9-12, increased from 4.5% to 8.2%, an 88 percent increase from the year prior.

Goal 3, the percent of graduates earning at least one state high school diploma endorsement, was determined to have declined after historical data errors were discovered. The data system inadequacies discovered led to a decision to develop an internal information system application that reconciles endorsement requirements for each endorsement. The application was launched at the beginning of second semester.

Goal 4, the percent of schools meeting or exceeding expected growth, reached 83.1%, compared to 69.5% for schools statewide.

As we focus on this targeted set of goals and guardrails, there are additional grades and subjects in which our students are tested. In addition, there are other assessments, beyond state required End-of-Grade (EOG) and End-of-Course (EOC) exams, that our students take and serve as measure of our district's performance. The following is an overview of those tests and measures.

During the 2021-22 school year, the district continued its recovery efforts prompted by the unprecedented impacts of the Covid pandemic. While students returned to in-person learning in fall 2021, much work is left to be done to address learning loss.

## **End-of-Grade Overall Performance**

End-of-Grade (EOG) assessments are given to all students in grades 3-8 and are designed to measure a student's mastery of grade-level standards outlined in the North Carolina Standard Course of Study. Students are tested in three subject areas: Reading (grades 3-8), Mathematics (grades 3-8), and Science (grades 5 & 8). Students that score a level 4 or 5 are considered college and career ready (CCR). In 2021-22, 28.5% of CMS students in grades 3-8 were college and career ready in reading on the EOG assessment. Reading college and career readiness rates in CMS are the same as the prior year. In math, 34.8% of CMS students in grades 3-8 were college and career ready, an 8.8 percentage point increase from the prior year. In science, 56.4% of CMS students in grades 5 and 8 were college and career ready and career ready.

## 2021-22 Reading (Grades 3-8) Percent of Students Scoring Level 4 or 5 (College and Career Ready)

Test	CMS 2020-21 Percent CCR	CMS 2021-22 Percent CCR	Pct. Pt. Change CCR
Reading Grade 3	29.3	25.1	-4.4
Reading Grade 4	29.4	32.0	+2.6
Reading Grade 5	29.3	30.2	+0.9
Reading Grade 6	23.8	24.7	+0.9
Reading Grade 7	29.9	29.3	-0.6
Reading Grade 8	29.3	29.4	+0.1
<b>Reading Grades 3-8</b>	28.5	28.5	0.0

Source: North Carolina Department of Public Instruction <u>https://www.dpi.nc.gov/districts-schools/testing-and-school-accountability/school-accountability-and-reporting/accountability-data-sets-and-reports</u>

## 2021-22 Mathematics (Grades 3-8)\* Percent of Students Scoring Level 4 or 5 (College and Career Ready)

Test	CMS 2020-21 Percent CCR	CMS 2021-22 Percent CCR	Pct. Pt. Change CCR
Math Grade 3	25.1	38.4	+13.3
Math Grade 4	25.2	34.2	+9.0
Math Grade 5	29.6	38.6	+9.0
Math Grade 6	25.9	33.9	+8.0
Math Grade 7	30.1	35.8	+5.7
Math Grade 8	19.6	28.4	+8.8
Math Grades 3-8	26.0	34.8	+8.8

\*As of 2017-18, Grade 8 Students take the test for the course they are enrolled in: either NC Math 1 or Grade 8 Math EOG, but not both. The Grade 8 rate is the percentage of students who score CCR in either Grade 8 EOG or Math 1. Grades 3-8 Math includes the Math I EOC for Grade 8 students who took it as their Math exam.

Source: North Carolina Department of Public Instruction <u>https://www.dpi.nc.gov/districts-schools/testing-and-school-accountability/school-accountability-and-reporting/accountability-data-sets-and-reports</u>

## 2021-22 Science (Grades 5 & 8) Percent of Students Scoring Level 4 or 5 (College and Career Ready)

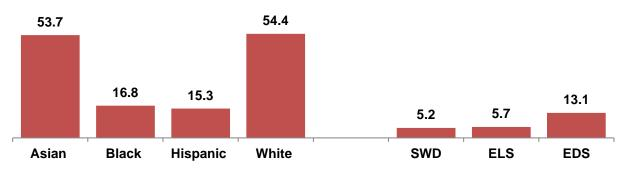
Test	CMS 2020-21 Percent CCR	CMS 2021-22 Percent CCR	Pct. Pt. Change CCR
Science Grade 5	38.5	49.9	+11.4
Science Grade 8	59.0	62.5	+3.5
Science Grades 5 & 8	48.7	56.4	+7.7

Source: North Carolina Department of Public Instruction <u>https://www.dpi.nc.gov/districts-schools/testing-and-school-accountability/school-accountability-and-reporting/accountability-data-sets-and-reports</u>

## End-of-Grade Subgroup Performance

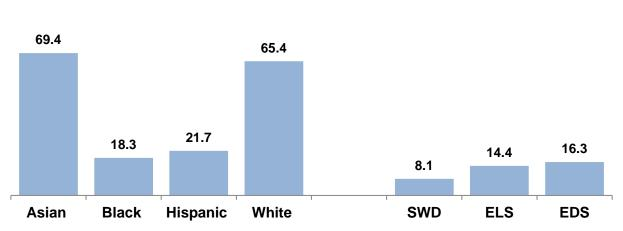
There are substantial differences between student groups in their performance on each of the EOG assessments. For example, in 2021-22, 53.7% of Asian students and 54.4% of white students were college and career ready in reading, compared to 16.8% and 15.3% of their Black and Hispanic peers. Note that, while the district refers to English Learner Students (ELS) as 'Multilingual Learners', we are using NC DPI's nomenclature here.

## 2021-22 Reading Results by Subgroup Grades 3-8 Percent of Students Scoring Level 4 or 5 (College and Career Ready)



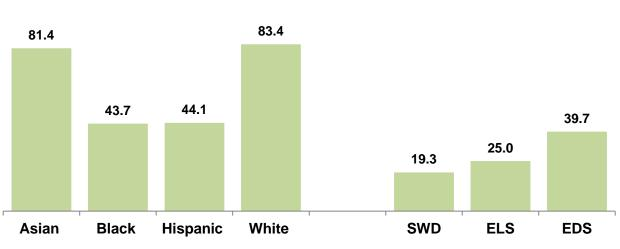
Source: North Carolina Department of Public Instruction <u>https://www.dpi.nc.gov/districts-schools/testing-and-school-accountability/school-accountability-and-reporting/accountability-data-sets-and-reports</u>

## 2021-22 Mathematics Results by Subgroup



Grades 3-8\* Percent of Students Scoring Level 4 or 5 (College and Career Ready)

\*As of 2017-18, Grade 8 Students take the test for the course they are enrolled in: either NC Math 1 or Grade 8 Math EOG, but not both. Grades 3-8 Math includes the Math I EOC for Grade 8 students who took it as their Math exam. Source: North Carolina Department of Public Instruction <u>https://www.dpi.nc.gov/districts-schools/testing-and-school-accountability/school-accountability-and-reporting/accountability-data-sets-and-reports</u>



2021-22 Science Results by Subgroup Grades 5 and 8 Percent of Students Scoring Level 4 or 5 (College and Career Ready)

Source: North Carolina Department of Public Instruction <u>https://www.dpi.nc.gov/districts-schools/testing-and-school-accountability/school-accountability-and-reporting/accountability-data-sets-and-reports</u>

#### **End-of-Course Overall Performance**

End-of-Course (EOC) assessments are given to assess a student's mastery of subject-related concepts as outlined in the North Carolina Standard Course of Study. Students are tested in four subject areas: English II, NC Math 1, NC Math 3, and Biology. Students that score a level 4 or 5 are considered college and career ready.

In 2021-22, 37.6% of CMS students were college and career ready on the state's annual EOC English II assessment, a one percentage point decrease from the prior year. On the Math 1 assessment (9-12<sup>th</sup> grade only), 8.2% of CMS students were college and career ready. In Math 3, 37.5% of students were college and career ready, an increase of 5.2 percentage points from the prior year. In Biology, 43.2% of students were college and career ready, an increase of 3.9 percentage points from the prior year.

#### 2021-22 End of Course Exams Percent of Students Scoring Level 4 or 5 (College and Career Ready)

Test	CMS 2020-21 Percent CCR	CMS 2021-22 Percent CCR	Pct. Pt. Change CCR
English II	38.6	37.6	-1.0
Math 1 9-12*	<5	8.2	++
Math 3 9-12**	32.3	37.5	+5.2
Biology	39.3	43.2	+3.9

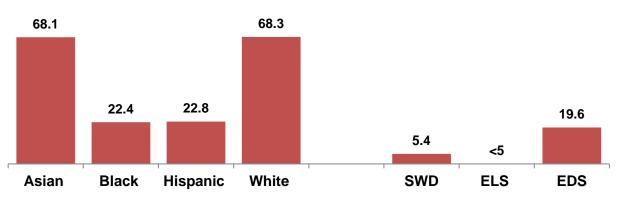
\*Only includes students who took Math I in 9<sup>th</sup>-12<sup>th</sup> grade. Students that took Math I in 8<sup>th</sup> grade are included in the Math 3-8 results. \*\*Math 3 was introduced as an end-of-course test in 2018-19.

++The percentage point change cannot be shown since the value is redacted.

Source: North Carolina Department of Public Instruction https://www.dpi.nc.gov/districts-schools/testing-and-school-accountability/school-accountability-and-reporting/accountability-data-sets-and-reports

#### End-of-Course Exam Subgroup Performance

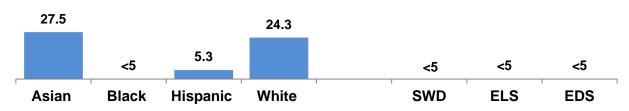
Differences in college and career readiness rates continued to exist by subgroup in English II, Math 1, Math 3, and Biology EOC assessments. For example, in 2021-22, 68.1% of Asian students and 68.3% of white students scored within the college and career readiness range on the English II exam, nearly three times the rate of Black and Hispanic students (22.4% and 22.8%, respectively). Students with disabilities (SWD), English learner students (ELS), and economically disadvantaged students (EDS) also have college and career readiness rates that lag behind district and state averages on all EOC assessments.



#### 2021-22 English II Results by Subgroup Percent of Students Scoring Level 4 or 5 (College and Career Ready)

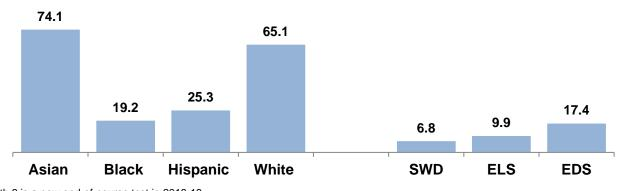
Source: North Carolina Department of Public Instruction <u>https://www.dpi.nc.gov/districts-schools/testing-and-school-accountability/school-accountability-and-reporting/accountability-data-sets-and-reports</u>

#### 2021-22 Math 1 (Grades 9-12) Results by Subgroup\* Percent of Students Scoring Level 4 or 5 (College and Career Ready)



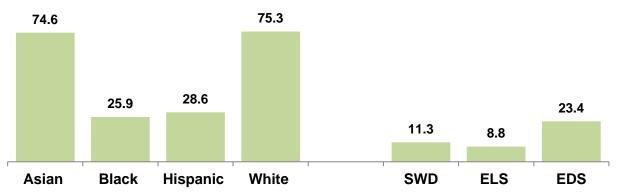
\*Only includes students who took Math I in 9<sup>th</sup>-12<sup>th</sup> grade. Students that took Math I in 8<sup>th</sup> grade are included in the Math 3-8 results. Source: North Carolina Department of Public Instruction <u>https://www.dpi.nc.gov/districts-schools/testing-and-school-accountability/school-accountability-and-reporting/accountability-data-sets-and-reports</u>

#### 2021-22 Math 3 (Grades 9-12) Results by Subgroup\* Percent of Students Scoring Level 4 or 5 (College and Career Ready)



\*Math 3 is a new end-of-course test in 2018-19. Source: North Carolina Department of Public Instruction <u>https://www.dpi.nc.gov/districts-schools/testing-and-school-accountability/school-accountability-and-reporting/accountability-data-sets-and-reports</u>

#### 2021-22 Biology Results by Subgroup Percent of Students Scoring Level 4 or 5 (College and Career Ready)

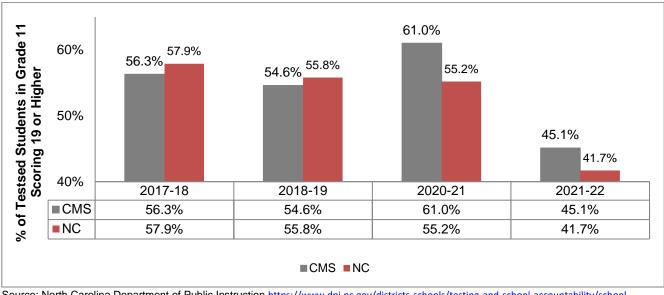


Source: North Carolina Department of Public Instruction <u>https://www.dpi.nc.gov/districts-schools/testing-and-school-accountability/school-accountability-and-reporting/accountability-data-sets-and-reports</u>

#### **ACT Results**

The ACT is given to all eleventh-grade students in North Carolina as a part of the NC READY Accountability Model. The ACT is a standardized assessment composed of multiple-choice tests in English, math, reading, and science, in addition to an optional writing test. The ACT is also used as a college admissions test, measuring what a student learned in high school to determine academic readiness for college. Scores range from 1-36 in the four main subjects. A composite (overall) score consisting of the average of the four subject scores is reported. In the NC READY Accountability Model, the benchmark for ACT is the percent of students who reach the minimum composite score of 19 required for entrance into UNC system colleges. Note that 2021-22 is the first year that the required composite score is 19 (previously, the required composite score was 17). This change was made to align with the UNC system requirements.

In 2021-22, 45.1% of CMS students tested had an ACT composite score that met the UNC minimum, 3.4 percentage points higher than the state.



#### 2017-18 – 2021-22 ACT Results Percent of Students Meeting UNC Minimum Composite Score of 17 2017-18 -2020-21 and Composite Score of 19 in 2021-22\*

Source: North Carolina Department of Public Instruction <u>https://www.dpi.nc.gov/districts-schools/testing-and-school-accountability/school-accountability-and-reporting/act-reports</u>

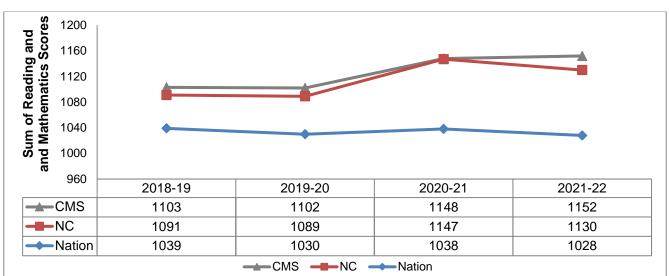
#### **SAT® Results**

The SAT® is a standardized test that measures college preparedness and is administered by the College Board<sup>™</sup>. Students in CMS are not required to take the SAT® as part of their coursework. Participation is voluntary and done outside school hours.

In 2021-22, the average SAT® score for CMS students (1152) was 22 points above the average score for NC (1130) and 124 points above the national average (1028). From 2018-19 to 2021-22, scores among CMS students increased by 49 points or 4.4%.

2018-19 – 2021-22 SAT® Results

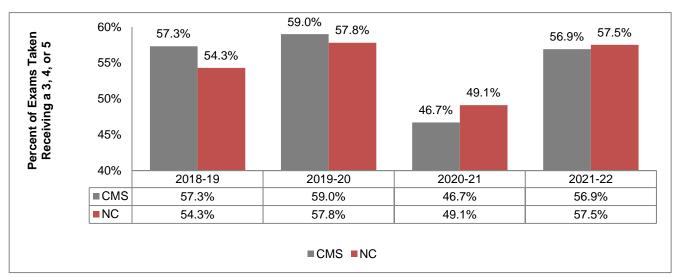
Public School Students Math and Evidence-based Reading and Writing Score Totals\*



Source: North Carolina Department of Public Instruction https://www.dpi.nc.gov/districts-schools/testing-and-school-accountability/school-accountability-and-reporting/north-carolina-sat-and-ap-reports#sat-reports

#### Advanced Placement® (AP) Exam Performance

AP® courses are college-level classes offered in a wide variety of subjects that can be taken while in high school. AP® exams, a type of national final exam, are offered in each subject annually across the country. They are scored on a scale from 1 to 5, with 1 being the lowest possible score, and 5 being the highest possible score. Scores of a 3, 4, or 5 are considered passing marks. In 2022, 56.9% of AP® exams taken by CMS students received a 3, 4, or 5.



#### 2018-19 – 2021-22 Advanced Placement® Exam Performance Percent of Exams Taken Receiving a (Passing) Score of 3, 4, or 5

Source: North Carolina Department of Public Instruction <u>https://www.dpi.nc.gov/districts-schools/testing-and-school-accountability/school-accountability-and-reporting/north-carolina-sat-and-ap-reports#advanced-placement-(ap)-reports</u>


Charlotte Mecklenburg Schools (CMS) is the second-largest school district in North Carolina and the 17thlargest in the U.S. It is also one of the largest employers in Mecklenburg County, with more than 17,000 fulland part-time employees. Like most school districts in the state, CMS does not have taxing authority and relies primarily on funding from these sources:

**County** - County funding is a major source of operating revenue for CMS. Therefore, the County's economic outlook directly affects that of the school district. County revenues come from several different sources, including property taxes on homes and businesses, county sales taxes and fees.

**State** - Each year, the North Carolina General Assembly approves the state budget. Money for education is allocated to North Carolina's Department of Public Instruction, which divides funds among the 115 school districts in the state and charter schools. Individual district allocations are based on the number of students and their special needs, family-income levels and other factors. Most state funding must be used for specific purposes or programs determined by the state.

**Federal** - Most federal funds are categorical for specific educational programs. Most federal entitlement funds, such as Title I (based on Census poverty data), are formula based allotments with the state as the pass through entity. In other cases, the school district must submit competitive grant applications either to the State or U.S. Department of Education.

The total budget for the district is actually two separate budgets – an operating budget and a capital budget. The two budgets are equally important but they are separately funded. The district's operating budget pays for the day-to-day expenses of operating schools and administrative offices. It includes expenses such as utilities, supplies, transportation and salaries and benefits. For the 2023-24 school year, the proposed operating budget is funded as follows:



Special/Other - 20%

Salaries and benefits account for 77 percent of the total operating budget. Of that amount, 88 percent of the total staff is based in schools. Of the school-based employees, 54 percent are teachers. Principals, guidance counselors, media specialists, teacher assistants, cafeteria workers and other support staff make up the rest of school-based employees.

The capital budget is similar to the structural costs of a home, such as necessary renovations or improvements. It pays for the design and construction of new schools, expansion of existing schools and major renovation and replacement of older facilities to meet education and safety standards. The capital budget is primarily funded through bonds approved by voters and issued by the county.

The Charlotte Mecklenburg Board of Education budget is adopted in compliance with the statutory requirements of the North Carolina School Budget and Fiscal Control Act. This act contains the following statutes related to the budget process:

#### 115C-425. Annual balanced budget resolution.

(a) Each local school administrative unit shall operate under an annual balanced budget resolution adopted and administered in accordance with this Article. A budget resolution is NC General Statutes - Chapter 115C Article 31 2 balanced when the sum of estimated net revenues and appropriated fund balances is equal to appropriations. Appropriated fund balance in any fund shall not exceed the sum of cash and investments minus the sum of liabilities, encumbrances, and deferred revenues arising from cash receipts, as those figures stand at the close of the fiscal year next preceding the budget year. The budget resolution shall cover one fiscal year.

(b) It is the intent of this Article that all moneys received and expended by a local school administrative unit should be included in the school budget resolution. Therefore, notwithstanding any other provisions of law, after July 1, 1976, no local school administrative unit may expend any moneys, regardless of their source (including moneys derived from federal, State, or private sources), except in accordance with a budget resolution adopted pursuant to this Article.

(c) Subsection (b) of this section does not apply to funds of individual schools, as defined in G.S. 115C-448. (1975, c. 437, s. 1; 1981, c. 423, s. 1; 1993, c. 179, s. 1.)

#### 115C-426. Uniform budget format.

(a) The State Board of Education, in cooperation with the Local Government Commission, shall cause to be prepared and promulgated a standard budget format for use by local school administrative units throughout the State.

(b) The uniform budget format shall be organized so as to facilitate accomplishment of the following objectives: (i) to enable the board of education and the board of county commissioners to make the local educational and local fiscal policies embodied therein; (ii) to control and facilitate the fiscal management of the local school administrative unit during the fiscal year; and (iii) to facilitate the gathering of accurate and reliable fiscal data on the operation of the public school system throughout the State.

(c) The uniform budget format shall require the following funds:

- (1) The State Public School Fund.
- (2) The local current expense fund.
- (3) The capital outlay fund.

In addition, other funds may be used to account for reimbursements, including indirect costs, fees for actual costs, tuition, sales tax revenues distributed using the ad valorem method pursuant to G.S. 105-472(b)(2), sales tax refunds, gifts and grants restricted as to use, trust funds, federal appropriations made directly to local school administrative units, municipal appropriations made directly to local school administrative units under G.S. 160A-700, and funds received for prekindergarten programs. In addition, the appropriation or use of fund balance or interest income by a local school administrative unit shall not be construed as a local current expense appropriation included as a part of the local current expense fund.

Each local school administrative unit shall maintain those funds shown in the uniform budget format that are applicable to its operations.

(d) The State Public School Fund shall include appropriations for the current operating expenses of the public school system from moneys made available to the local school administrative unit by the State Board of Education.

(e) The local current expense fund shall include appropriations sufficient, when added to appropriations from the State Public School Fund, for the current operating expense of the public school system in conformity with the educational goals and policies of the State and the local board of education, within the financial resources and consistent with the fiscal policies of the board of county commissioners. These appropriations shall be funded by revenues accruing to the local school administrative unit by virtue of Article IX, Sec. 7 of the Constitution, moneys made available to the local school administrative unit by the board of county commissioners, supplemental taxes levied by or on behalf of the local school administrative unit pursuant to a local act or G.S. 115C-501 to 115C-511, State money disbursed directly to the local school administrative unit, and other moneys made available or accruing to the local school administrative unit for the current operating expenses of the public school system.

(f) The capital outlay fund shall include appropriations for:

- (1) The acquisition of real property for school purposes, including but not limited to school sites, playgrounds, athletic fields, administrative headquarters, and garages.
- (2) The acquisition, construction, reconstruction, enlargement, renovation, or replacement of buildings and other structures, including but not limited to buildings for classrooms and laboratories, physical and career and technical educational purposes, libraries, auditoriums, gymnasiums, administrative offices, storage, and vehicle maintenance.
- (3) The acquisition or replacement of furniture and furnishings, instructional apparatus, data-processing equipment, business machines, and similar items of furnishings and equipment.
- (4) The acquisition of school buses as additions to the fleet.
- (5) The acquisition of activity buses and other motor vehicles.
- (6) Such other objects of expenditure as may be assigned to the capital outlay fund by the uniform budget format.

The cost of acquiring or constructing a new building, or reconstructing, enlarging, or renovating an existing building, shall include the cost of all real property and interests in real property, and all plants, works, appurtenances, structures, facilities, furnishings, machinery, and equipment necessary or useful in connection therewith; financing charges; the cost of plans, specifications, studies, reports, and surveys; legal expenses; and all other costs necessary or incidental to the construction, reconstruction, enlargement, or renovation.

No contract for the purchase of a site shall be executed nor any funds expended therefor without the approval of the board of county commissioners as to the amount to be spent for the site; and in case of a disagreement between a board of education and a board of county commissioners as to the amount to be spent for the site, the procedure provided in G.S. 115C-431 shall, insofar as the same may be applicable, be used to settle the disagreement.

Appropriations in the capital outlay fund shall be funded by revenues made available for capital outlay purposes by the State Board of Education and the board of county commissioners, supplemental taxes levied by or on behalf of the local school administrative unit pursuant to a

local act or G.S. 115C-501 to 115C-511, the proceeds of the sale of capital assets, the proceeds of claims against fire and casualty insurance policies, and other sources.

(g) Other funds shall include appropriations for such purposes funded from such sources as may be prescribed by the uniform budget format. (1975, c. 437, s. 1; 1981, c. 423, s. 1; 2010-31, s. 7.17(a); 2013-355, s. 2(a); 2017-57, s. 7.23H(h); 2018-5, s. 38.8(f).)

#### 115C-426.1. Vending facilities.

Moneys received by a local school administrative unit on account of operation of vending facilities shall be deposited, budgeted, appropriated, and expended in accordance with the provisions of this Article. (1983 (Reg. Sess., 1984), c. 1034, s. 168.)

#### 115C-426.2. Joint planning.

In order to promote greater mutual understanding of immediate and long-term budgetary issues and constraints affecting public schools and county governments, local boards of education and boards of county commissioners are strongly encouraged to conduct periodic joint meetings during each fiscal year. In particular, the boards are encouraged to assess the school capital outlay needs, to develop and update a joint five-year plan for meeting those needs, and to consider this plan in the preparation and approval of each year's budget under this Article. (1995 (Reg. Sess., 1996), c. 666, s. 2.)

#### 115C-427. Preparation and submission of budget and budget message.

(a) Before the close of each fiscal year, the superintendent shall prepare a budget for the ensuing year for consideration by the board of education. The budget shall comply in all respects with the limitations imposed by G.S. 115C-432.

(b) The budget, together with a budget message, shall be submitted to the board of education not later than May 1. The budget and budget message should, but need not, be submitted at a formal meeting of the board. The budget message should contain a concise explanation of the educational goals fixed by the budget for the budget year, should set forth the reasons for stated changes from the previous year in program goals, programs, and appropriation levels, and should explain any major changes in educational or fiscal policy. (1975, c. 437, s. 1; 1981, c. 423, s. 1.)

#### 115C-428. Filing and publication of the budget; budget hearing.

(a) On the same day that he submits the budget to the board of education, the superintendent shall file a copy of it in his office where it shall remain available for public inspection until the budget resolution is adopted. He may also publish a statement in a newspaper qualified under G.S. 1-597 to publish legal advertisements in the county that the budget has been submitted to the board of education, and is available for public inspection in the office of the superintendent of schools. The statement should also give notice of the time and place of the budget hearing authorized by subsection (b) of this section.

(b) Before submitting the budget to the board of county commissioners, the board of education may hold a public hearing at which time any persons who wish to be heard on the school budget may appear. (1975, c. 437, s. 1; 1981, c. 423, s. 1.)

## 115C-429. Approval of budget; submission to county commissioners; commissioners' action on budget.

(a) Upon receiving the budget from the superintendent and following the public hearing authorized by G.S. 115C-428(b), if one is held, the board of education shall consider the budget, make such changes therein as it deems advisable, and submit the entire budget as approved by the board of education to the board of county commissioners not later than May 15, or such later date as may be fixed by the board of county commissioners.

(b) The board of county commissioners shall complete its action on the school budget on or before July 1, or such later date as may be agreeable to the board of education. The commissioners shall determine the amount of county revenues to be appropriated in the county budget ordinance to the local school administrative unit for the budget year. The board of county commissioners may, in its discretion, allocate part or all of its appropriation by purpose, function, or project as defined in the uniform budget format.

(c) The board of county commissioners shall have full authority to call for, and the board of education shall have the duty to make available to the board of county commissioners, upon request, all books, records, audit reports, and other information bearing on the financial operation of the local school administrative unit.

(d) Nothing in this Article shall be construed to place a duty on the board of commissioners to fund a deficit incurred by a local school administrative unit through failure of the unit to comply with the provisions of this Article or rules and regulations issued pursuant hereto, or to provide moneys lost through misapplication of moneys by a bonded officer, employee or agent of the local school administrative unit when the amount of the fidelity bond required by the board of education was manifestly insufficient.

(e) A local board of education may request appropriations directly from a city, as authorized by G.S. 160A-700. (1975, c. 437, s. 1; 1981, c. 423, s. 1; 2018-5, s. 38.8(g).)

## 115C-430. Apportionment of county appropriations among local school administrative units.

If there is more than one local school administrative unit in a county, all appropriations by the county to the local current expense funds of the units, except appropriations funded by supplemental taxes levied less than countywide pursuant to a local act of G.S. 115C-501 to 115C-511, must be apportioned according to the membership of each unit. County appropriations are properly apportioned when the dollar amount obtained by dividing the amount so appropriated to each unit by the total membership of the unit is the same for each unit. The total membership of the local school administrative unit is the unit's average daily membership for the budget year to be determined by and certified to the unit and the board of county commissioners by the State Board of Education. (1975, c. 437, s. 1; 1981, c. 423, s. 1; 1985 (Reg. Sess., 1986), c. 1014, s. 78.)

## 115C-431. Procedure for resolution of dispute between board of education and board of county commissioners.

(a) If the board of education determines that the amount of money appropriated to the local current expense fund, or the capital outlay fund, or both, by the board of county commissioners is not sufficient to support a system of free public schools, the chairman of the board of education and the chairman of the board of county commissioners shall arrange a joint meeting of the two boards to be held within seven days after the day of the county commissioners' decision on the school appropriations.

Prior to the joint meeting, the Senior Resident Superior Court Judge shall appoint a mediator unless the boards agree to jointly select a mediator. The mediator shall preside at the joint meeting and shall act as a neutral facilitator of disclosures of factual information, statements of positions and contentions, and efforts to negotiate an agreement settling the boards' differences.

At the joint meeting, the entire school budget shall be considered carefully and judiciously, and the two boards shall make a good-faith attempt to resolve the differences that have arisen between them.

(b) If no agreement is reached at the joint meeting of the two boards, the mediator shall, at the request of either board, commence a mediation immediately or within a reasonable period of time. The mediation shall be held in accordance with rules and standards of conduct adopted under Chapter 7A of the General Statutes governing mediated settlement conferences but modified as appropriate and suitable to the resolution of the particular issues in disagreement.

Unless otherwise agreed upon by both boards, the following individuals shall constitute the two working groups empowered to represent their respective boards during the mediation:

- (1) The chair of each board or the chair's designee;
- (2) The superintendent of the local school administrative unit and the county manager or either's designee;
- (3) The finance officer of each board; and
- (4) The attorney for each board.

Members of both boards, their chairs, and representatives shall cooperate with and respond to all reasonable requests of the mediator to participate in the mediation. Notwithstanding Article 33C of Chapter 143 of the General Statutes, the mediation proceedings involving the two working groups shall be conducted in private. Evidence of statements made and conduct occurring in a mediation are not subject to discovery and are inadmissible in any court action. However, no evidence otherwise discoverable is inadmissible merely because it is presented or discussed in a mediation. The mediator shall not be compelled to testify or produce evidence concerning statements made and conduct occurring in a mediation in any civil proceeding for any purpose, except disciplinary hearings before the State Bar or any agency established to enforce standards of conduct for mediators. Reports by members of either working group to their respective boards shall be made in compliance with Article 33C of Chapter 143 of the General Statutes.

Unless both boards agree otherwise, or unless the boards have already resolved their dispute, the mediation shall end no later than August 1. The mediator shall have the authority to determine that an impasse exists and to discontinue the mediation. The mediation may continue beyond August 1 provided both boards agree. If both boards agree to continue the mediation

beyond August 1, the board of county commissioners shall appropriate to the local school administrative unit for deposit in the local current expense fund a sum of money sufficient to equal the local contribution to this fund for the previous year.

If the working groups reach a proposed agreement, the terms and conditions must be approved by each board. If no agreement is reached, the mediator shall announce that fact to the chairs of both boards, the Senior Resident Superior Court Judge, and the public. The mediator shall not disclose any other information about the mediation. The mediator shall not make any recommendations or public statement of findings or conclusions.

The local board of education and the board of county commissioners shall share equally the mediator's compensation and expenses. The mediator's compensation shall be determined according to rules adopted under Chapter 7A of the General Statutes.

(b1) If agreement is not reached in mediation on the amount of money appropriated to the local current expense fund, and the amount to be appropriated has not been calculated pursuant to this subsection for longer than the prior year, the sum to be appropriated for the budget year in dispute shall be calculated as follows:

The amount of moneys appropriated to the local current expense fund by the board of county commissioners in the prior fiscal year that are expended in that year by the local school administrative unit or transferred as required by G.S. 115C-75.10, 115C-218.105, 115C-238.70, and 116-239.11 shall be divided by the sum of the following: the average daily membership of the local school administrative unit plus the share of the average daily membership of any innovative, charter, regional, or laboratory school whose students reside in the local school administrative unit for the prior school year.
 The amount from subdivision (1) of this subsection, rounded to the nearest penny, shall then be multiplied by the sum of one plus the twelve month percent change in the second quarter Employment Cost Index for elementary and secondary school workers as reported by the Federal Bureau of Labor Statistics.

(3) The amount from subdivision (2) of this subsection, rounded to the nearest penny, shall then be multiplied by the sum of the following: the allotted average daily membership for the school year plus the share of the average daily membership of any innovative, charter, regional, or laboratory school whose students reside in the local school administrative unit for the budget year in dispute.

The board of county commissioners shall appropriate to the local current expense fund the sum from subdivision (3) of this subsection, rounded to the nearest penny, to the local board of education for the budget year in dispute.

(b2) If agreement is not reached in mediation, and the amount to be appropriated has been calculated pursuant to subsection (b1) of this section to the local current expense fund for the prior two years, the sum to be appropriated for the budget year in dispute shall be calculated as follows:

(1) The amount of moneys appropriated to the local current expense fund by the board of county commissioners in the prior fiscal year that are expended in the prior fiscal year by the local school administrative unit and transferred as required by G.S. 115C-75.10, 115C-218.105, 115C-238.70, and 116-239.11 shall be divided by the sum of the following: the average daily membership plus the share of the average daily membership of any innovative, charter, regional, or laboratory school whose students reside in the local school administrative unit for the prior school year.

- (2) The twelve month percent change in the second quarter Employment Cost Index for elementary and secondary school workers as reported by the Federal Bureau of Labor Statistics shall be increased by three percent (3%).
- (3) The amount from subdivision (1) of this subsection, rounded to the nearest penny, shall then be multiplied by the sum of one plus the sum from subdivision (2) of this subsection, rounded to the nearest penny.
- (4) The amount from subdivision (3) of this subsection shall then be multiplied by the sum of the following: the allotted average daily membership for the school year plus the share of the average daily membership of any innovative, charter, regional, or laboratory school whose students reside in the local school administrative unit for the budget year in dispute.

The board of county commissioners shall appropriate to the local current expense fund the sum from subdivision (4) of this subsection, rounded to the nearest penny, to the local board of education for the budget year in dispute.

(b3) Neither the local board of education nor the board of county commissioners shall file any legal action challenging the determination as to the funds to be appropriated by the board of county commissioners to the local current expense fund in accordance with the formulas found in subsections (b1) and (b2) of this section.

(c) Within five days after an announcement of no agreement on the amount of money to be appropriated to the capital outlay fund by the mediator, the local board of education may file an action in the superior court division of the General Court of Justice. Either board has the right to have the issues of fact tried by a jury. When a jury trial is demanded, the cause shall be set for the first succeeding term of the superior court in the county, and shall take precedence over all other business of the court. However, if the judge presiding certifies to the Chief Justice of the Supreme Court, either before or during the term, that because of the accumulation of other business, the public interest will be best served by not trying the cause at the term next succeeding the filing of the action, the Chief Justice shall immediately call a special term of the superior court for the county, to convene as soon as possible, and assign a judge of the superior court or an emergency judge to hold the court, and the cause shall be tried at this special term. The judge shall find, or if the issue is submitted to the jury, the jury shall find the amount of money legally necessary from the board of county commissioners to provide the local school administrative units with buildings suitably equipped, as required by G.S. 115C-521, in order to maintain a system of free public schools as defined by State law and State Board of Education policy. In making the finding, the judge or the jury shall consider the educational goals and policies of the State and the local board of education, the budgetary request of the local board of education, the financial resources of the county and the local board of education, and the fiscal policies of the board of county commissioners and the local board of education.

All findings of fact in the superior court, whether found by the judge or a jury, shall be conclusive. When the facts have been found, the court shall give judgment ordering the board of county commissioners to appropriate a sum certain to the local school administrative unit for the amount of money to be appropriated to the capital outlay fund and to levy such taxes on property as may be necessary to make up this sum when added to other revenues available for the purpose.

(d) An appeal from the judgment entered as provided in subsection (c) of this section may be taken to the appellate division of the General Court of Justice, and notice of appeal shall be given in writing within 10 days after entry of the judgment. All papers and records relating to the case shall be considered a part of the record on appeal. The conclusion of the school or fiscal year shall not be deemed to resolve the question in controversy between the parties while an appeal is still pending. Any final judgment shall be legally binding on the parties at the conclusion of the appellate process. The payment of any final judgment by the county in favor of the local school administrative unit shall not be considered, or used in any manner, to deny or reduce appropriations to the local school administrative unit by the county in fiscal years subsequent to the one at issue to offset such payment of a final judgment.

(e) If, in an action filed under subsection (c) of this section, the final judgment of the General Court of Justice is rendered after the due date prescribed by law for property taxes, the board of county commissioners is authorized to levy such supplementary taxes as may be required by the judgment, notwithstanding any other provisions of law with respect to the time for doing acts necessary to a property tax levy. Upon making a supplementary levy under this subsection, the board of county commissioners shall designate the person who is to compute and prepare the supplementary tax receipts and records for all such taxes. Upon delivering the supplementary tax receipts to the tax collector, the board of county commissioners shall proceed as provided in G.S. 105-321.

The due date of supplementary taxes levied under this subsection is the date of the levy, and the taxes may be paid at par or face amount at any time before the one hundred and twentieth day after the due date. On or after the one hundred and twentieth day and before the one hundred and fiftieth day from the due date there shall be added to the taxes interest at the rate of two percent (2%). On or after the one hundred and fiftieth day from the due date, there shall be added to the taxes, in addition to the two percent (2%) provided above, interest at the rate of three-fourths of one percent (3/4 of 1%) per 30 days or fraction thereof until the taxes plus interest have been paid. No discounts for prepayment of supplementary taxes levied under this subsection shall be allowed. (1975, c. 437, s. 1; 1981, c. 423, s. 1; 1989, c. 493, s. 2; 1995 (Reg. Sess., 1996), c. 666, s. 3; 1997-222, s. 1; 2007-92, s. 1; 2013-141, s. 1; 2018-83, s. 1.)

#### 115C-432. The budget resolution; adoption; limitations; tax levy; filing.

- (a) After the board of county commissioners has made its appropriations to the local school administrative unit, or after the appeal procedure set out in G.S. 115C-431 has been concluded, the board of education shall adopt a budget resolution making appropriations for the budget year in such sums as the board may deem sufficient and proper. The budget resolution shall conform to the uniform budget format established by the State Board of Education.
- (b) The following directions and limitations shall bind the board of education in adopting the budget resolution:
  - (1) If the county budget ordinance allocates appropriations to the local school administrative unit pursuant to G.S. 115C-429(b), the school budget resolution shall conform to that allocation. The budget resolution may be amended to change allocated appropriations only in accordance with G.S. 115C-433.
  - (2) Subject to the provisions of G.S. 115C-429(d), the full amount of any lawful deficit from the prior fiscal year shall be appropriated.

- (3) Contingency appropriations in a fund may not exceed five percent (5%) of the total of all other appropriations in that fund. Each expenditure to be charged against a contingency appropriation shall be authorized by resolution of the board of education, which resolution shall be deemed an amendment to the budget resolution, not subject to G.S. 115C-429(b) and 115C-433(b), setting up or increasing an appropriation for the object of expenditure authorized. The board of education may authorize the superintendent to authorize expenditures from contingency appropriations subject to such limitations and procedures as it may prescribe. Any such expenditure shall be reported to the board of education at its next regular meeting and recorded in the minutes.
- (4) Sufficient funds to meet the amounts to be paid during the fiscal year under continuing contracts previously entered into shall be appropriated.
- (5) The sum of estimated net revenues and appropriated fund balances in each fund shall be equal to appropriations in that fund.
- (6) No appropriation may be made that would require the levy of supplemental taxes pursuant to a local act or G.S. 115C-501 to 115C-511 in excess of the rate of tax approved by the voters, or the expenditure of revenues for purposes not permitted by law.
- (7) In estimating revenues to be realized from the levy of school supplemental taxes pursuant to a local act or G.S. 115C-501 to 115C-511, the estimated percentage of collection may not exceed the percentage of that tax actually realized in cash during the preceding fiscal year, or if the tax was not levied in the preceding fiscal year, the percentage of the general county tax levy actually realized in cash during the preceding fiscal year.
- (8) Amounts to be realized from collection of supplemental taxes levied in prior fiscal years shall be included in estimated revenues.
- (9) No appropriation may be made to or from the capital outlay fund to or from any other fund, except as permitted by G.S. 115C-433(d).

(c) If the local school administrative unit levies its own supplemental taxes pursuant to a local act, the budget resolution shall make the appropriate tax levy in accordance with the local act, and the board of education shall notify the county or city that collects the levy in accordance with G.S. 159-14.

(d) The budget resolution shall be entered in the minutes of the board of education, and within five days after adoption, copies thereof shall be filed with the superintendent, the school finance officer and the county finance officer. (1975, c. 437, s. 1; 1981, c. 423, s. 1; 1987 (Reg. Sess., 1988), c. 1025, s. 13; 1993, c. 57, s. 1; 2018-83, s. 2.)

#### 115C-433. Amendments to the budget resolution; budget transfers.

(a) Subject to the provisions of subsection (b) of this section, the board of education may amend the budget resolution at any time after its adoption, in any manner, so long as the resolution as amended continues to satisfy the requirements of G.S. 115C-425 and 115C-432.

(b) If the board of county commissioners allocates part or all of its appropriations pursuant to G.S. 115C-429(b), the board of education must obtain the approval of the board of county commissioners for an amendment to the budget that (i) increases or decreases expenditures from the capital outlay fund for projects listed in G.S. 115C-426(f)(1) or (2), or (ii) increases or

decreases the amount of county appropriation allocated to a purpose or function by twenty-five percent (25%) or more from the amount contained in the budget ordinance adopted by the board of county commissioners: Provided, that at its discretion, the board may in its budget ordinance specify a lesser percentage, so long as such percentage is not less than ten percent (10%).

(c) The board of education may by appropriate resolution authorize the superintendent to transfer moneys from one appropriation to another within the same fund, subject to such limitations and procedures as may be prescribed by the board of education or State or federal law or regulations. Any such transfers shall be reported to the board of education at its next regular meeting and shall be entered in the minutes.

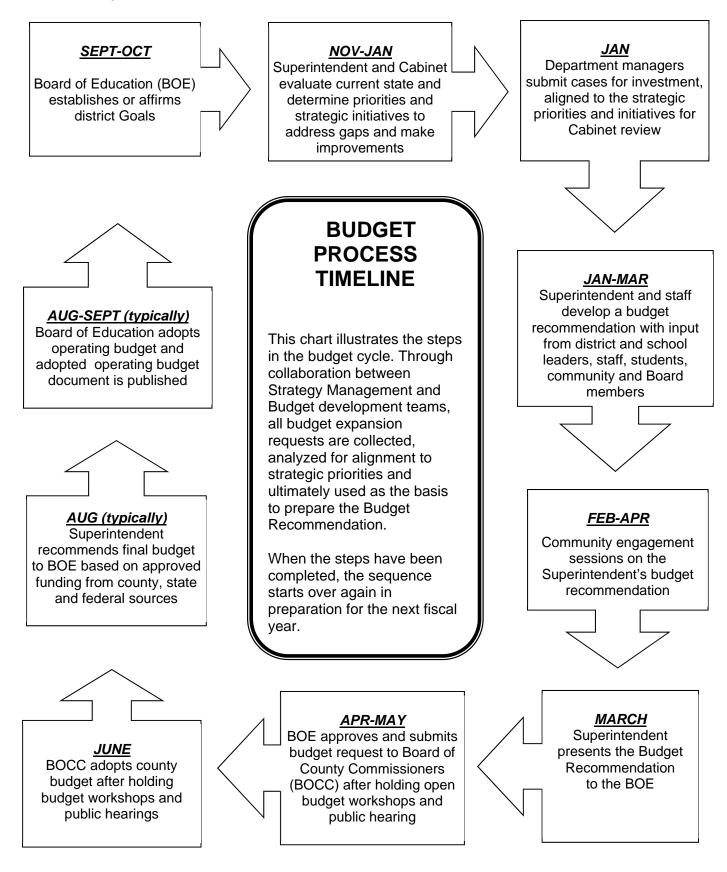
(d) The board of education may amend the budget to transfer money to or from the capital outlay fund to or from any other fund, with the approval of the board of county commissioners, to meet emergencies unforeseen and unforeseeable at the time the budget resolution was adopted. When such an emergency arises, the board of education may adopt a resolution requesting approval from the board of commissioners for the transfer of a specified amount of money to or from the capital outlay fund to or from some other fund. The resolution shall state the nature of the emergency, why the emergency was not foreseen and was not foreseeable when the budget resolution was adopted, what specific objects of expenditure will be added or increased as a result of the transfer, and what objects of expenditure will be eliminated or reduced as a result of the transfer. A certified copy of this resolution shall be transmitted to the board of county commissioners for (its) approval and to the boards of education of all other local school administrative units in the county for their information. The board of commissioners shall act upon the request within 30 days after it is received by the clerk to the board of commissioners or the chairman of the board of commissioners, after having afforded the boards of education of all other local school administrative units in the county an opportunity to comment on the request. The board of commissioners may either approve or disapprove the request as presented. Upon either approving or disapproving the request, the board of commissioners shall forthwith so notify the board of education making the request and any other board of education that exercised its right to comment thereon. Upon receiving such notification, the board of education may proceed to amend the budget resolution in the manner indicated in the request. Failure of the board of county commissioners to act within the time allowed for approval or disapproval shall be deemed approval of the request. The time limit for action by the board of county commissioners may be extended by mutual agreement of the board of county commissioners and the board of education making the request. A budget resolution amended in accordance with this subsection need not comply with G.S. 115C-430. (1975, c. 437, s. 1; 1981, c. 423, s. 1.)

#### 115C-434. Interim budget.

In case the adoption of the budget resolution is delayed until after July 1, the board of education shall make interim appropriations for the purpose of paying salaries and the usual ordinary expenses of the local school administrative unit for the interval between the beginning of the fiscal year and the adoption of the budget resolution. Interim appropriations so made and expended shall be charged to the proper appropriations in the budget resolution. (1975, c. 437, s. 1; 1981, c. 423, s. 1.)

### CHARLOTTE-MECKLENBURG BOARD OF EDUCATION BUDGET PROCESS, ADMINISTRATION AND MANAGEMENT

The budget process timeline is as follows:



### CHARLOTTE-MECKLENBURG BOARD OF EDUCATION BUDGET PROCESS, ADMINISTRATION AND MANAGEMENT

CMS operates under an annual balanced budget, which is adopted and administered in accordance with Section 115C-425(a) of the North Carolina School Budget and Fiscal Control Act (Article 31). A budget resolution is balanced when the sum of estimated net revenues and appropriated fund balances is equal to appropriations (i.e. current expenditures are supported by current revenues). The budget resolution shall cover one fiscal year, from July 1 through June 30. Article 31 further requires that all monies received and expended by each local school administrative unit be included in the budget resolution.

The State law promulgates a standard budget format, which defines budgetary control at the fund, purpose/function or project level. Annual budgets are adopted for all funds, except the Individual Schools fund, as required by the North Carolina General Statutes. All budgets are prepared using the modified accrual basis of accounting. Under this method, revenues are recognized when measurable and available. The Board of Education (Board) considers all revenues reported in the governmental funds to be available if the revenues are collected within sixty days after year-end. These could include federal, state, and county grants, and some charges for services. Expenditures are recorded when the related fund liability is incurred, except for claims and judgments and compensated absences, which are recognized as expenditures to the extent they have matured. The primary sources of revenues for the General Fund are budgeted allocations and appropriations from the State of North Carolina, Mecklenburg County and the Federal Government.

The Board discusses, reviews and may amend the superintendent's budget recommendation before approving a final proposed budget, which is then submitted to the Mecklenburg Board of County Commissioners (BOCC). The BOCC review the CMS budget request along with those from other county service providers such as parks and recreation and public libraries. The BOCC makes adjustments and ultimately approves a county budget that includes funding for CMS. If the allocated and requested amounts differ, CMS may need to adjust its budget plans.

Per state statute, the Board may amend the budget in any manner, so long as the amended budget remains balanced and still conforms to the uniform budget format established by the State Board of Education. The Board of Education must obtain approval from the BOCC for any amendment to the budget that increases or decreases expenditures from the capital outlay fund or that increases or decreases the amount of county appropriation allocated to a purpose or function by twenty-five percent (25%) or more from the amount contained in the budget ordinance adopted by the BOCC. At its discretion, the BOCC may specify a lesser percentage but not less than ten percent (10%). Currently, the BOCC has specified a 10% variance threshold.

Throughout the budget development process, this document serves as the vehicle for sharing our resource allocation decisions, plans for programmatic changes, and the alignment of our resources to the goals established by the Board. Once the Board of Education adopts a budget, that budget becomes the fiscal management tool for administering and controlling expenditures throughout the organization.

The superintendent works with district and school leaders, staff, Board of Education members and the Charlotte-Mecklenburg community to develop an operating budget recommendation to be presented to the Board of Education. The recommendation reflects the fiscal realities facing the district and the most pressing needs to help CMS prepare every student to graduate college and career ready.

Budget management is the process of establishing and maintaining the necessary budgetary controls to ensure that expenditures do not exceed the authorized amounts and that the expenditures are for intended, proper and legal purposes. The budget department is responsible

### CHARLOTTE-MECKLENBURG BOARD OF EDUCATION BUDGET PROCESS, ADMINISTRATION AND MANAGEMENT

for establishing the system of control and monitoring for control compliance. All departments and schools must adhere to the budgetary controls established for the district. For management control purposes, the budget is divided into cost centers that exist for each school and department. Each cost center is assigned a budget manager (fund owner). The adopted budget is allocated to the cost center in accordance with the plan submitted by the fund owner or in accordance with predetermined formulas. However, decisions on how to allocate these funds are ultimately made at the school site or department level. Effective budgetary control requires that budget managers (fund owners) be held accountable for the funds allocated to their respective cost center. Within CMS, department managers and principals are designated as fund owners, and they are responsible for assuring the accuracy of account coding, spending funds appropriately and in alignment with district objectives, and adhering to timelines for recording and expending funds. For centrally budgeted items such as salaries and benefits, insurance, and utilities, the Chief Financial Officer is the designated fund owner.

The overall management of the budget is accomplished in a variety of ways. The key components of our budget management system are as follows:

- Training on budget management and financial controls Financial training is provided to financial secretaries monthly and fund owners as needed. This training includes cash management, requisition procedures, accurate account coding, fund flexibility, budget status and management, procurement, etc. Training is also provided to department heads and fund owners related to developing their budget requests.
- Reconciling budget transactions on an ongoing basis Budget team verifies routinely that the budget is still in balance in the financial system. On a monthly basis, changes by purpose are reviewed to ensure we are not approaching a 10% variance from budget at which point the Board of County Commission must approve a budget amendment. Similarly, budget variances are reviewed to determine if a budget amendment is required for federal funding.
- Controlling and monitoring expenditures to ensure appropriateness of expenditure and availability of funds (Pre-audit function as required by North Carolina state statute under 115C-441) The budget office reviews all requisitions for expenditures and payments to ensure that each expenditure is an appropriate expenditure for school funds and that expenditures are charged to a valid account code as defined by the state chart of accounts. In addition, the budget office is responsible for the "preaudit" function. The preaudit function requires a certification that there is a budget resolution that includes an appropriation for the expenditure and that an unencumbered balance remains in the appropriation sufficient to pay the obligation. The Finance Officer's signature is required attesting to this fact prior to an obligation being made.
- Verifying appropriate approvals on requisitions for expenditures and requests for payments in accordance with district policy – With the Lawson financial system, requisitions are processed online. This control is designed into the approval workflow within the Lawson system that is defined by the budget department. Verification that appropriate approvals are secured on all paper contracts is also completed by the budget team.
- Budgetary controls over payroll transactions Personnel Action Forms (PAF's) are required to make any changes to the payroll system including adding or deleting an employee, changes in pay rates, job code or employment status, etc. Since position control is centrally managed, position exchanges and requests for additional positions are submitted to Human Resources (HR), if not initiated by HR, and then forwarded to budget for preaudit. In this case, the preaudit function requires verification that the position exists in the budget and funds are available for the change requested prior to being processed

by payroll. Additionally, the workforce management team assigns budget codes to all employees as they are hired and/or change positions. As a routine part of the work, the team reviews the funding sources of current employees to ensure maximization of all sources which also serves as a secondary control to identify any coding errors or changes needed.

- Encumbrance controls An encumbrance is an obligation in the form of purchase orders, contracts or salary commitments chargeable to an appropriation and for which part of the appropriation is reserved. The purpose for the encumbrance of funds is to ensure that obligations are recognized as soon as commitments are made. Our current financial system allows for the pre-commitment of funds, thus reserving a part of an appropriation when the requisition is entered online. After the preaudit function is completed and the purchase order is released, an encumbrance is created and reflected on budget status reports available for fund owners to review. This prevents the inadvertent overspending of the budget.
- **Budget transfer controls** A Budget Transfer Form requesting a transfer of funds is submitted to the budget department by the fund owner (and approved also by special fund owner, if appropriate). Budget staff reviews and if approved, the transfer is entered into the financial system. This must be processed prior to an obligation being made if there are no other funds available in the account.
- **Reporting of budget amendments to the BOE** All budget amendments to increase/decrease revenue, transfers within and between function codes for all funds are reported to the Board of Education on a monthly basis.
- Control and tracking of cash receipts and recording of revenue Financial controls on the receipt of cash are maintained including the separation of duties, and cash receipts are recorded as revenue and appropriated upon receipt as appropriate. Cash orders are estimated and made for state and local funding in accordance with cash availability calendars.
- Monitoring financial status on a regular basis Leadership from the Budget and Accounting teams meet monthly to review the financial statements and budget status reviewing budget vs. actual status and reasonableness of percent of budget expended to date. Staff reviews exception reports reflecting any account where actuals exceed budget and projections of centrally controlled expenditures. Formal financial statements prepared by the accounting department are also reviewed in detail after each month-end with Chief Financial Officer to ensure financial status is as expected and budget to actual comparisons appear reasonable.
- Summary and detail budget status reporting to department managers and principals on a monthly basis Fund owners are instructed to review the budget status reports and contact the budget department if there are any questions. Budget status for each activity code is available online in Lawson for easy reference real time. Most fund owners keep some type of tally to reconcile against the activity reflected on the reports.
- Financial reporting to the Board of Education on a monthly basis Formal financial statements for all funds are provided to the Board of Education monthly which reflects annual budget vs. actual expenditures to date and remaining balance by function.
- External audit of the financial records and issuance of the Annual Comprehensive Financial Report - An annual audit is conducted by an external audit firm in accordance with generally accepted auditing standards and *Government Auditing Standards*. The purpose of the audit is to obtain an independent opinion on the financial statements and internal controls of the organization. During the audit, testing of compliance with certain provisions of laws, regulations, contracts and grants is also performed.

This page left blank intentionally.

## **Trends and Statistics**



#### CHARLOTTE-MECKLENBURG BOARD OF EDUCATION

### **KEY STATISTICS (FY2014-2024)**

SELECTED TRENDS											
FISCAL YEAR	2013-14	2014-15	2015-16	2016-17	2017-18	2018-19	2019-20	2020-21	2021-22	2022-23	2023-24
ENROLLMENT											
Total K-12 Enrollment - 20th Day	142,612	145,363	146,140	146,917	147,359	147,352	146,888	140,073	140,406	141,217	141,456
Multilingual (ML) Students	15,176	17,146	16,938	17,210	19,794	20,753	24,064	22,777	25,491	27,405	
Economically Disadvantage Students	57.30%	58.5%***	56.5%***	60.2%***	51.7%***	47.6%***	43.2%***	47.8%***	48.5%***	TBD	
COST PER PUPIL											
Budgeted Total Cost	\$8,714	\$9,025	\$9,215	\$9,363	\$9,568	\$10,122	\$10,723	\$11,882	\$15,626	\$15,203	\$14,769
Budgeted Local Cost	\$2,500	\$2,671	\$2,766	\$2,810	\$2,910	\$3,121	\$3,468	\$3,748	\$3,832	\$3,958	\$4,220
Budgeted Local Cost w/o Charter Sch Passthrough	\$2,339	\$2,467	\$2,508	\$2,518	\$2,573	\$2,755	\$3,059	\$3,254	\$3,285	\$3,374	\$3,589
NUMBER OF SCHOOLS											
Elementary	89	91	95	95	94	95	95	95	97	98	100
Middle	39	39	39	39	44	46	46	47	49	49	49
High	28	31	31	33	35	31	31	31	31	32	32
Alternative	4	3	3	3	3	3	3	3	3	3	3
Total Schools Operating	160	164	168	170	176	175	175	176	180	182	184
New Schools Opened	1	4	4	2	6	3	0	1	4	2	2
% OF TOTAL OPERATING BUDGET											
% County	28.69%	29.59%	30.02%	30.01%	30.41%	30.83%	32.35%	31.54%	24.52%	26.03%	28.57%
% State	57.58%	57.13%	57.84%	58.53%	59.42%	59.27%	58.24%	57.14%	46.20%	47.63%	51.50%
% Federal & Other Grants	12.20%	11.71%	10.55%	10.00%	8.83%	8.67%	8.50%	10.29%	28.45%	25.47%	19.00%
% Other/Special Revenue	0.91%	0.88%	1.03%	0.86%	0.99%	0.96%	0.91%	0.87%	0.53%	0.68%	0.85%
% Fund Balance	0.62%	0.69%	0.56%	0.60%	0.34%	0.27%	0%	0.15%	0.30%	0.18%	0.08%
PERSONNEL CHANGES											
Principals/Assistant Principals	380	385	410	415	436	414	416	415	418	413	420
Teachers**	10,798	9,513	9,811	9,904	9,736	9,633	9,825	9,735	9,953	9,994	9,839
Support Staff**		1,344	1,412	1,390	1,496	1,499	1,608	1,611	2,271	2,300	2,350
Assistants/Tutors	2,322	2,257	2,342	2,303	2,326	2,330	2,278	2,368	2,359	2,335	2,301
Admin./Office Personnel	1,161	1,192	1,230	1,245	1,238	1,237	1,207	1,214	1,255	1,348	1,332
Transportation	1,381	1,388	1,386	1,435	1,444	1,444	1,363	1,363	1,264	1,264	1,265
Building Services/Other	1,080	1,078	1,127	1,139	1,153	1,178	1,216	1,234	1,306	1,332	1,341
Total Personnel	17,122	17,157	17,718	17,831	17,829	17,735	17,913	17,940	18,826	18,986	18,848
TRANSPORTATION											
# of Yellow Buses	1,001	1,011	1,017	1,048	1,079	1,109	1,100	1,100	939	970	970

\*In fiscal year 2022, the Dean of Students position was reclassified from Teacher to Support Staff

\*\*Prior to 2015, Teachers and Support Staff were combined

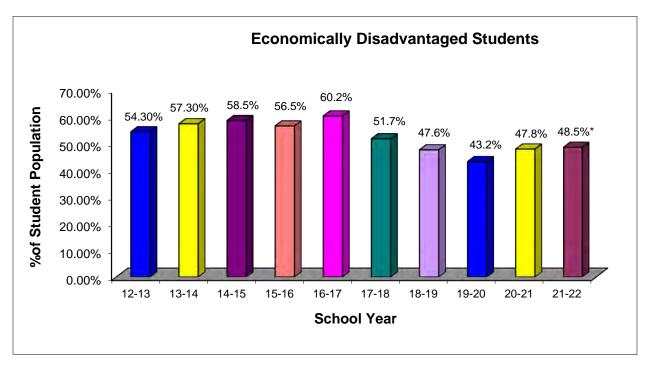
\*\*\*Due to the 2014-2015 implementation of the USDA Community Eligibility Provision, the district is using a formula designed by USDA for calculating the district poverty rate. The new formula uses the percentage of enrolled students that have been identified by the state agency as qualifying for free meals based on eligibility for poverty based programs. The percentage of identified students is then multiplied by a factor as determined by USDA to get the official EDS as determined by the USDA. The current factor is 1.6. This percentage is calculated as of April 1st of each year.

#### Diversity and complex learning needs

As our community continues to become increasingly diverse, Charlotte-Mecklenburg Schools (CMS) also serves numbers of students who come to school with complex learning needs that require additional support and specialized services.

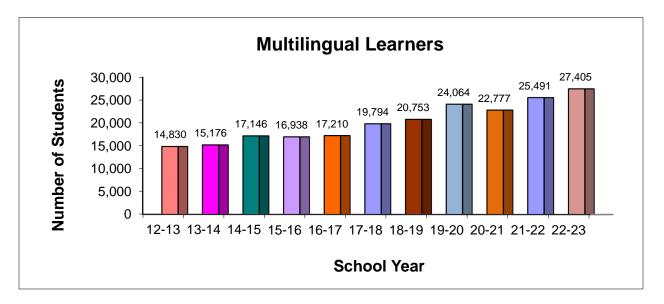
CMS data and national research indicate that all students can learn and achieve at high levels when challenged with high expectations, and given the guidance, support and attention they need to succeed. Effective early childhood programs, smaller class sizes, guidance and health and social services, English as a Second Language instruction and an intense focus on literacy and math are all designed to help CMS narrow the achievement gap between poor and minority students and their more affluent peers.

CMS serves a large number of economically disadvantaged students (EDS) who qualify for the federal assistance lunch program. The number of CMS students who qualify for federal assistance increased to 48.5% in 2021-22 as calculated by the new formula noted below. In April 2023, we will have an update for the percentage of students who qualify for this year, and the percentage is expected to increase



\* Due to the 2014-15 implementation of the USDA Community Eligibility Provision, the district is using a formula designed by USDA for calculating the district poverty rate. The new formula uses the percentage of enrolled students that have been identified by the state agency as qualifying for free meals based on eligibility for poverty based programs. The percentage of identified students is then multiplied by a factor as determined by USDA to get the official EDS as determined by the USDA. The current factor is 1.6. This percentage is calculated as of April 1<sup>st</sup> of each year.

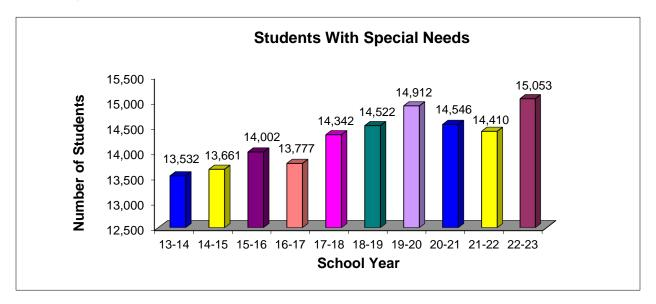
This year's PreK-12 Multilingual Learners (ML) count is 27,405\* - an increase from last year's count of 25,491. CMS students speak 209 different languages and come from 181 countries. The top five home languages are Spanish, Vietnamese, French, Arabic and Russian. That represents a 84.8% growth rate since the 2012-13 school year. The following chart shows the trend in this population of students.



\* Source: CMS Navigator Portal as of November 1, 2022

CMS is known throughout the Carolinas for its strong programs for Exceptional Children. These programs include services for students with special needs that range from mild speech delays to significant physical and cognitive disabilities. CMS also provides highly acclaimed programs and services for gifted and talented students.

According to the December 1, 2022 child count, 15,053 CMS students have diagnosed disabilities that affect learning and qualify the student for special education and supplementary services as defined by the U.S. Department of Education.

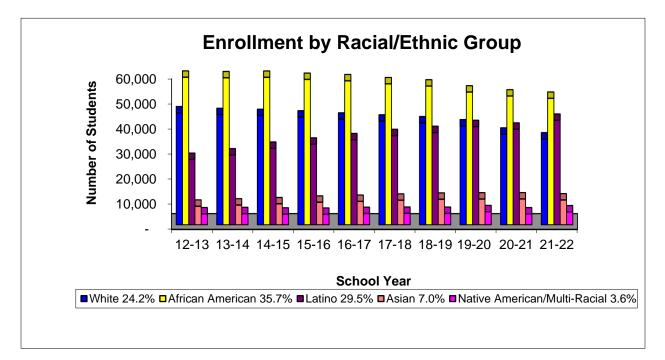


CMS also serves approximately 17,663 identified gifted and talented students. CMS is committed to providing a high quality education for every student.

The district's goal is to ensure that programs and resources are in place to support the individual needs of each student. However, funding must be available to make this goal a reality. We are grateful for the federal funding provided to address the impacts of the pandemic on our students and staff.

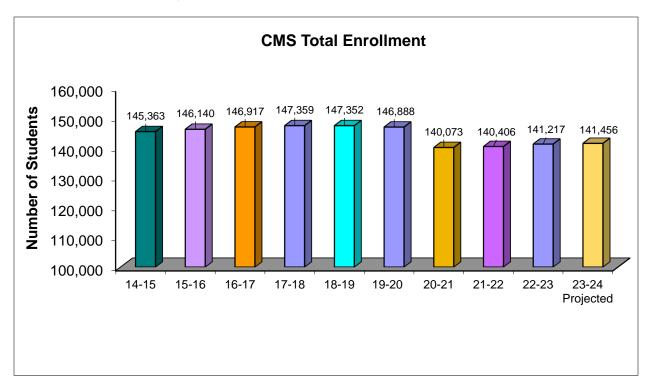
#### CMS Student Population At A Glance 2021-22

American Indian/Multiracial/Pacific Islander	3.6 %
Asian	7.0%
African-American	35.7%
Hispanic/Latino	29.5%
White	24.2%
Economically Disadvantaged Students	35.65%
Native languages	209
Countries represented	181



#### Enrollment

Enrollment in 2022-23 increased by 811 students. Student enrollment has not returned to prepandemic levels but is increasing over the current year. Enrollment for the 2023-24 school year is projected to increase by 239 students.

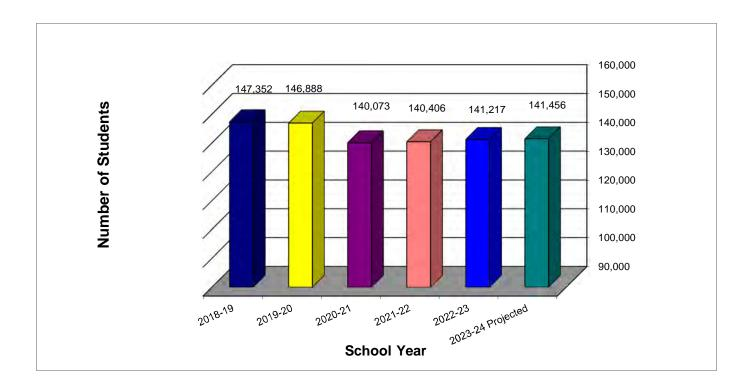


#### CHARLOTTE-MECKLENBURG BOARD OF EDUCATION

### SIX YEAR ENROLLMENT COMPARISON BY GRADE LEVEL

Grades	2023-24 Projected	2022-23 Actual*	2021-22 Actual*	2020-21 Actual*	2019-20 Actual*	2018-19 Actual*
К	10,035	10,345	10,250	9,608	10,750	10,824
1	10,336	10,764	9,839	10,206	11,103	11,260
2	10,544	9,837	10,043	10,481	11,043	11,153
3	9,980	10,401	10,449	10,552	11,046	11,409
4	10,167	10,179	10,465	10,561	11,345	11,850
5	10,480	10,325	10,403	10,807	11,678	11,788
6	10,310	10,331	10,427	10,850	11,529	11,365
7	10,284	10,566	11,056	11,070	11,375	11,075
8	10,810	11,589	11,327	11,016	11,308	11,012
9	13,367	13,133	13,761	12,413	12,952	11,978
10	12,495	12,356	11,442	11,421	10,787	11,553
11	10,428	9,830	9,649	9,168	9,964	10,028
12	9,709	9,331	9,069	9,733	9,970	10,097
Special	2,511	2,231	2,226	2,187	2,038	1,960
TOTAL ENROLLMENT	<u>141,456</u>	<u>141,217</u>	<u>140,406</u>	<u>140,073</u>	<u>146,888</u>	<u>147,352</u>

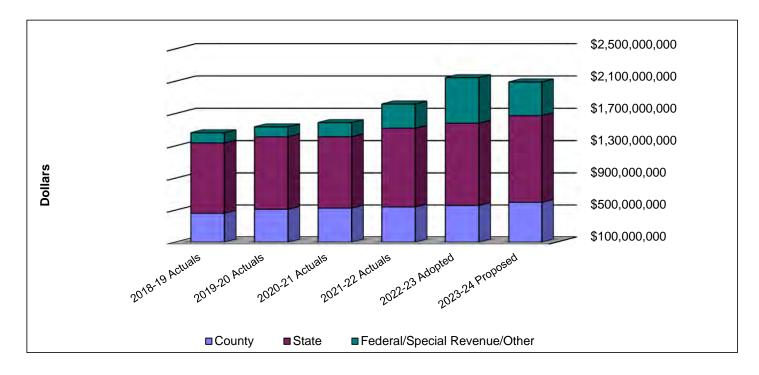
\* End of First Month (20th Day)



### CHARLOTTE-MECKLENBURG BOARD OF EDUCATION **CURRENT EXPENSE SIX YEAR EXPENDITURE COMPARISON**

	County		State			Federal/Special Revenue/Other				Total					
	Dollars	% Incr.		Dollars	% Incr.	Dollars		Dollars		Dollars		% Incr.		Dollars	% Incr.
2023-24 Proposed															
Budget*	\$ 596,915,849	7.0%	\$	1,075,906,815	5.4%	\$	416,279,593	-26.2%	\$	2,089,102,257	-2.5%				
2022-23 Adopted	\$ 557,956,214	3.7%	\$	1,020,795,485	4.3%	\$	564,397,287	88.4%	\$	2,143,148,986	18.0%				
2021-22 Actuals	\$ 538,015,366	2.5%	\$	978,870,448	10.5%	\$	299,566,139	70.9%	\$	1,816,451,953	14.5%				
2020-21 Actuals	\$ 524,932,548	3.0%	\$	886,101,359	-1.7%	\$	175,307,683	42.9%	\$	1,586,341,590	3.5%				
2019-20 Actuals	\$ 509,451,701	10.8%	\$	901,082,340	3.2%	\$	122,712,892	-3.3%	\$	1,533,246,933	5.0%				
2018-19 Actuals	\$ 459,864,612	11.2%	\$	873,526,095	10.0%	\$	126,949,812	-7.9%	\$	1,460,340,519	8.5%				

Note: % Increase represents the percentage increase over the prior year.



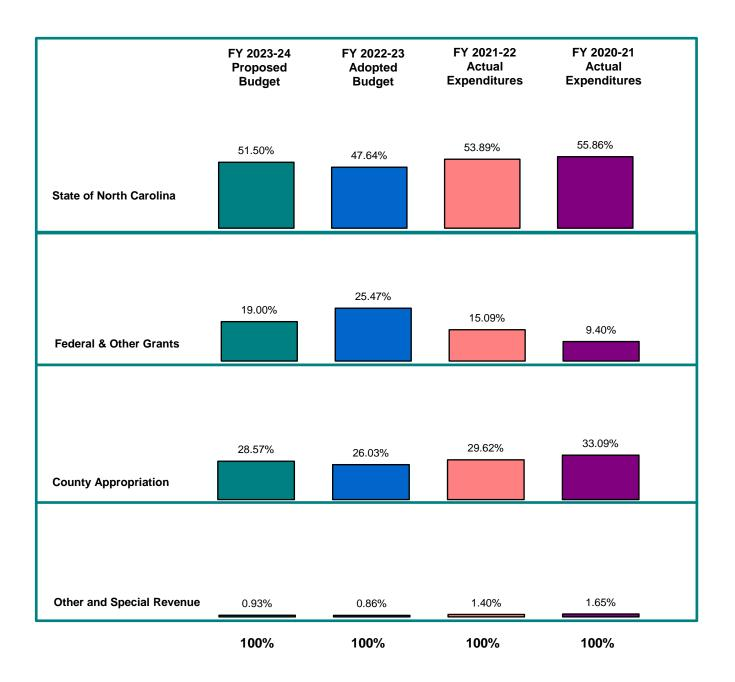
\* The change in federal funds is due to the temporary federal COVID funding. Refer to the Federal COVID Response Funding tab at the end of this book for additional details related to this temporary funding source.

This page left blank intentionally.

# CHARLOTTE-MECKLENBURG BOARD OF EDUCATION COMPARATIVE EXPENDITURES BY FUNDING SOURCE

	FY 2023-24 Proposed Budget			FY 2022-23 Adopted Budget	FY 2021-22 Actual Expenditures			FY 2020-21 Actual Expenditures		
State of North Carolina	\$	1,075,906,815	\$	1,020,795,485	\$	978,870,448	\$	886,101,359		
Federal and Other Grants		396,894,726		545,917,140		274,101,715		149,105,821		
County Appropriation		596,915,849		557,956,214		538,015,366		524,932,548		
Other and Special Revenue		19,384,867		18,480,147		25,464,424		26,201,862		
Total	\$	2,089,102,257	\$	2,143,148,986	\$	1,816,451,953	\$	1,586,341,590		

### CHARLOTTE-MECKLENBURG BOARD OF EDUCATION COMPARATIVE EXPENDITURES PERCENTAGE BY SOURCE

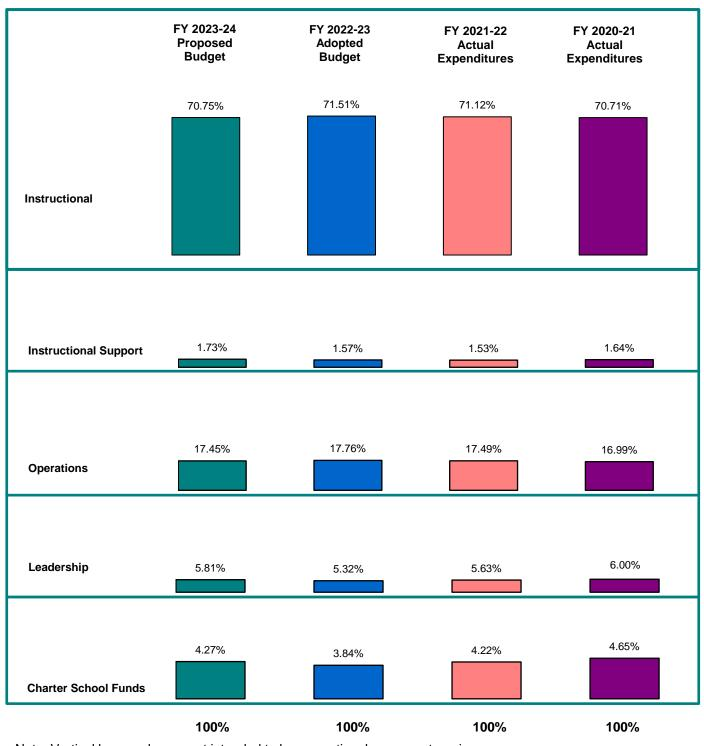


Note: Vertical bar graphs are not intended to be proportional across categories.

# CHARLOTTE-MECKLENBURG BOARD OF EDUCATION COMPARATIVE EXPENDITURES BY MAJOR FUNCTION

	2023-24 Proposed Budget	2022-23 Adopted Budget	2021-22 Actual Expenditures	2020-21 Actual Expenditures
Instructional	<b>*</b>	<b></b>	<b>A</b>	
Regular Instructional	\$ 888,052,635	\$ 884,521,261	\$ 809,760,248	\$ 741,805,449
Special Populations	231,948,032	238,985,701	193,074,673	170,745,101
Alternative Programs	233,582,868	285,737,725	172,656,172	108,488,070
Co-Curricular	7,123,904	6,920,552	7,192,004	5,083,626
School-Based Support	117,253,870	116,387,121	109,146,199	95,656,787
Total Instructional	1,477,961,308	1,532,552,360	1,291,829,296	1,121,779,033
Instructional Support				
Support and Development	15,658,690	14,162,087	13,469,024	12,926,765
Special Population Support and Development	4,607,810	4,527,489	5,102,613	4,390,073
Alternative Programs Support and Developmer	10,939,861	10,139,690	4,901,427	4,682,622
System-wide Pupil Support	4,960,038	4,867,529	4,376,570	3,978,671
Total Instructional Support	36,166,398	33,696,795	27,849,633	25,978,131
Operations				
Technology Support	20,361,708	23,221,664	23,743,925	26,443,498
Operational Support	285,441,117	277,801,437	250,658,211	204,872,991
Financial and Human Resource Services	29,748,936	29,083,784	28,367,198	21,941,677
Accountability	6,864,160	11,921,970	5,163,256	4,801,294
Community Services	605,878	1,003,416	1,058,083	2,366,291
Nutrition Services	812,242	3,626,521	3,094,780	5,912,990
Unbudgeted Funds	1,060,648	24,595,839	-	-
Other	19,615,295	9,353,331	5,632,383	3,204,944
Total Operations	364,509,985	380,607,961	317,717,836	269,543,684
Leadership				
Policy, Leadership and Public Relations	22,705,178	21,666,551	18,599,362	16,498,527
School Leadership Services	98,580,519	92,260,915	83,744,917	78,758,439
Total Leadership	121,285,697	113,927,466	102,344,279	95,256,967
Charter School Funds	89,178,868	82,364,404	76,710,910	73,783,775
Total	<u>\$ 2,089,102,257</u>	<u>\$ 2,143,148,986</u>	<u>\$ 1,816,451,953</u>	<u>\$ 1,586,341,590</u>

## CHARLOTTE-MECKLENBURG BOARD OF EDUCATION INSTRUCTION TAKES TOP PRIORITY



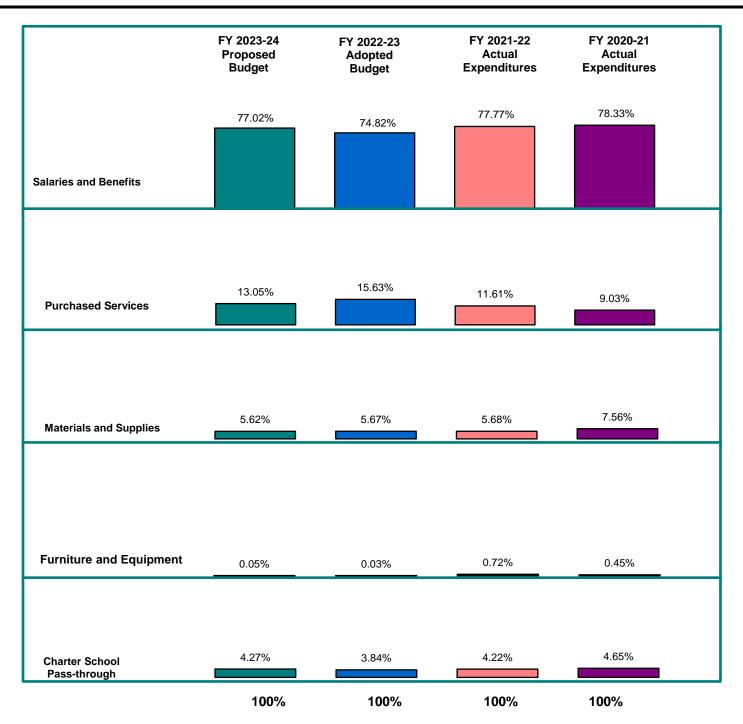
Note: Vertical bar graphs are not intended to be proportional across categories.

# CHARLOTTE-MECKLENBURG BOARD OF EDUCATION COMPARATIVE EXPENDITURES BY OBJECT CODE

	2023-24 Proposed Budget		2022-23 Adopted Budget	2021-22 Actual Expenditures	2020-21 Actual Expenditures		
Salaries Benefits Purchased Services Materials and Supplies Furniture and Equipment Charter School Pass-through	\$	1,097,994,818 510,898,759 272,585,492 117,437,919 1,006,401 89,178,868	\$ 1,119,624,757 483,962,467 334,939,819 121,609,036 648,503 82,364,404	\$ 1,028,605,392 383,995,033 210,807,616 103,184,966 13,148,036 76,710,910	\$	894,098,943 348,147,990 143,319,766 119,854,069 7,137,047 73,783,775	
Total	\$	2,089,102,257	\$ 2,143,148,986	\$ 1.816.451.953	\$	1.586.341.590	

#### CHARLOTTE-MECKLENBURG BOARD OF EDUCATION

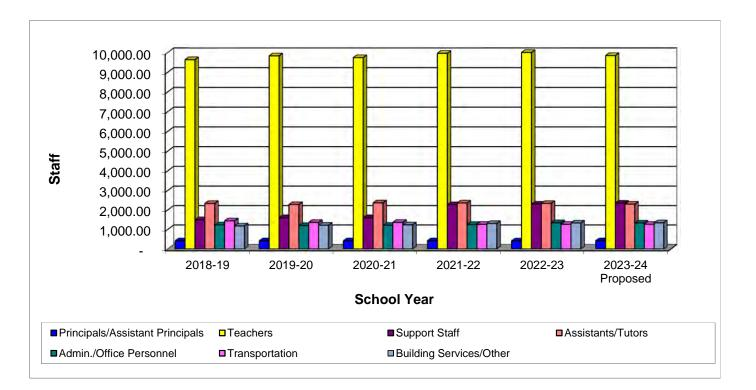
## **PRIMARY INVESTMENT IS IN OUR PEOPLE**



Note: Vertical bar graphs are not intended to be proportional across categories.

## CHARLOTTE-MECKLENBURG BOARD OF EDUCATION SUMMARY OF STAFFING

	State	County	Federal/ Special Revenue/ Other	2023-24 Proposed Budget	2022-23 Amended Budget	Inc./ (Dec.) for 2023-24	2021-22 Adopted Budget
Principals and Assistant Principals	316.91	102.91	-	419.82	412.91	6.91	415.11
Teachers	8,392.82	872.37	574.00	9,839.19	9,785.49	53.70	9,735.19
Support Staff	1,079.96	451.16	818.50	2,349.62	2,346.42	3.20	1,611.20
Assistants, Tutors and Support	1,238.21	271.39	791.50	2,301.10	2,301.10	-	2,367.60
Administration and Office Personnel	466.75	742.35	123.00	1,332.10	1,327.10	5.00	1,213.75
Transportation	1,250.50	14.38	-	1,264.88	1,264.88	-	1,362.88
Building Services and Other	627.00	706.00	8.00	1,341.00	1,333.00	8.00	1,234.00
Total	13,372.15	3,160.56	2,315.00	18,847.71	18,770.90	76.81	17,939.73



## CHARLOTTE-MECKLENBURG BOARD OF EDUCATION SUMMARY OF STAFFING DETAILS


	Program Reference	Program Change Description	State	County	Federal/ Other	Total
Principals and Assistant Principals						
Principal Assistant Principal	III.B.1. III.B.1.	New Schools & Additional Facility Space New Schools & Additional Facility Space	2.00 4.91			2.00 4.91
		Subtotal Principals and Assistant Principals	6.91	0.00	0.00	6.91
<b>Teachers</b> Teachers including CTE Multilingual Learner (ML) Teachers Multilingual Learner (ML) Guest Teachers	IV.I. IV.I.	State Categorical Allotment Adjustment Specialized Student Support Specialized Student Support	(7.30)		41.00 20.00	(7.30) 41.00 20.00 0.00 0.00 0.00
		Subtotal Teachers	(7.30)	0.00	61.00	53.70
Support Staff Instructional Support Staff Psychologist Media Coordinators Literacy Facilitators FAFSA Coordinator Hospital Social Worker	III.B.1. III.B.1. III.B.1. IV.C. IV.H.	State Categorical Allotment Adjustment New Schools & Additional Facility Space New Schools & Additional Facility Space New Schools & Additional Facility Space FAFSA College Readiness Student Wellness	(3.03)	1.00 2.00 2.00	0.23	(3.03) 1.00 2.00 2.00 0.23 1.00
		Subtotal Support Staff	(3.03)	5.00	1.23	3.20
Assistants Assistants		Realignment	12.00	(12.00)		0.00
		Subtotal Assistants	12.00	(12.00)	0.00	0.00
Administrative and Office Personnel Cybersecurity Director Network Engineer Compliane Analyst Compliance and Ethics Operations Director Compliance Risk and Monitoring Director Expanded Learning, Senior Administrator Expanded Learning and Partnerships, Director Program Specialist	IV.A. IV.A. IV.B. IV.B. IV.F. IV.F.	Enhanced Cyber Defense Enhanced Cyber Defense Realignment Office of Compliance and Ethics Office of Compliance and Ethics Realignment Expanded Learning Department Expanded Learning Department		1.00 1.00 (1.00) 1.00 1.00	(1.00) 1.00 2.00	1.00 1.00 (1.00) 1.00 (1.00) 1.00 2.00
		Subtotal Admin and Office Personnel	0.00	3.00	2.00	5.00
<b>Building Services and Others</b> Custodian Head Custodian I	III.B.2. III.B.2.	New Schools & Additional Facility Space New Schools & Additional Facility Space		6.00 2.00		6.00 2.00
		Subtotal - Building Services & Other	0.00	8.00	0.00	8.00
		GRAND TOTAL	8.58	4.00	64.23	76.81

This page left blank intentionally.

## Administrative and Central Support



## Administrative and Central Support Page 1

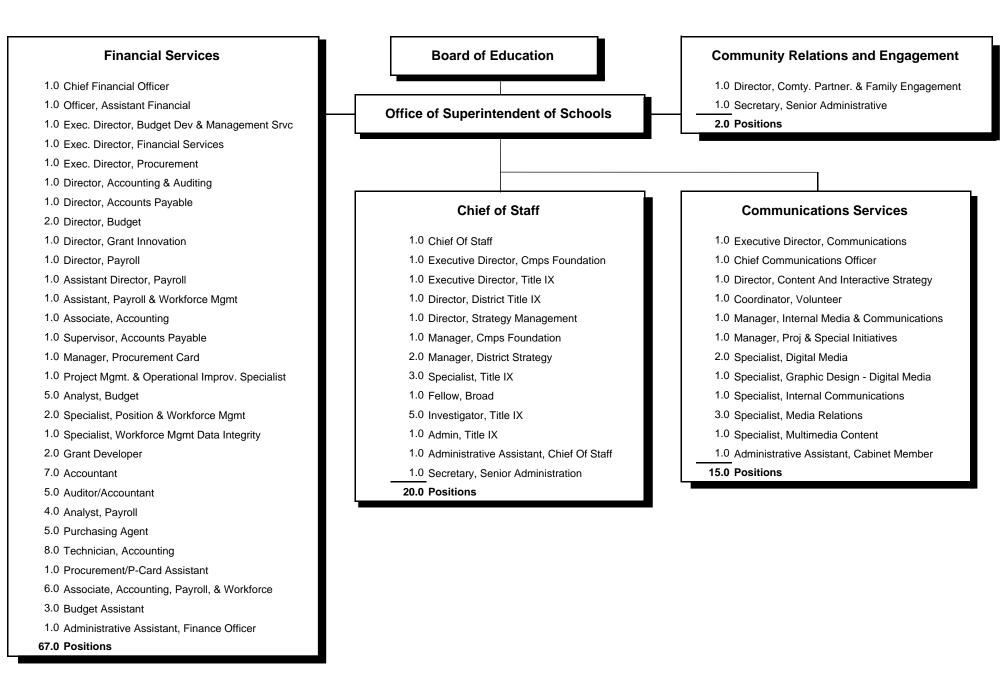


3.0 Paralegal

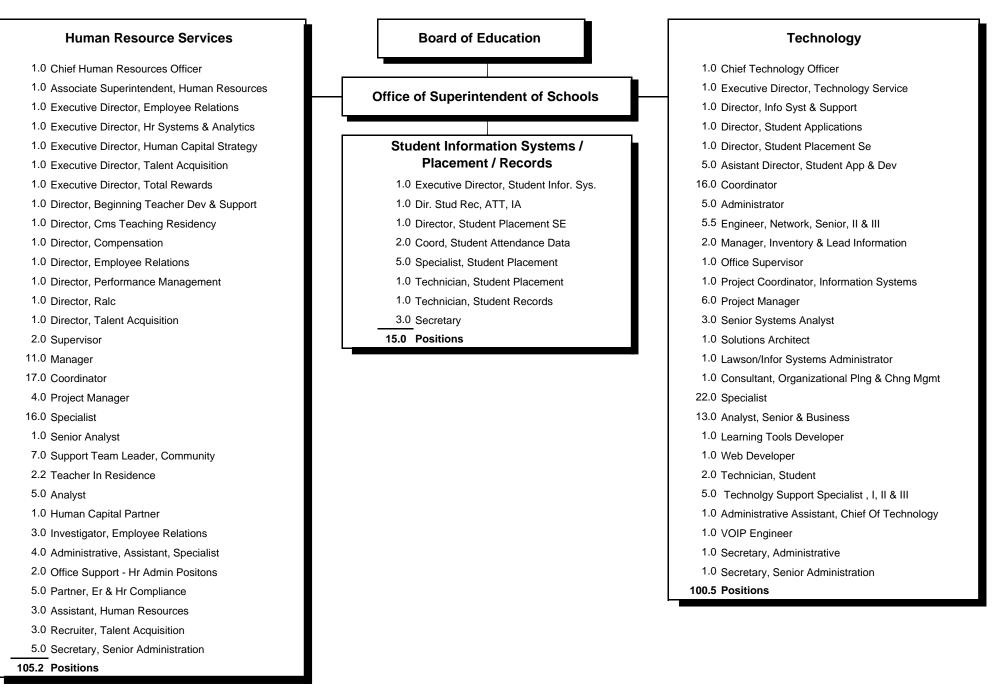
**18.8 Positions** 

2.0 Administrative Assistant, General Counsel0.8 Administrative Assistant, Legal - Temp

## Administrative and Central Support Page 2



## Administrative and Central Support Page 3



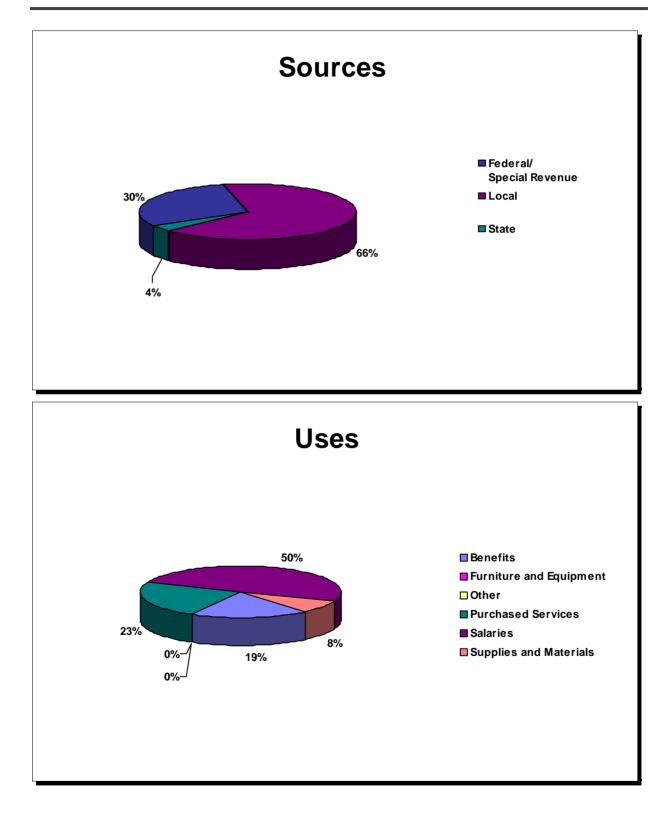
This Organizational Chart represents the FY 2023-2024 Proposed Budget

### CHARLOTTE-MECKLENBURG BOARD OF EDUCATION ADMINISTRATIVE & CENTRAL SUPPORT

Expenditures	FY 2023-24 Proposed Budget	FY 2022-23 Adopted Budget	FY 2021-22 Actual Expenditures	FY 2020-21 Actual Expenditures
Salaries	40,933,661	81,346,914	70,424,840	22,355,725
Benefits	15,718,627	17,136,099	12,586,020	8,140,821
Purchased Services	19,337,642	22,862,897	25,614,798	25,026,264
Supplies and Materials	6,563,872	7,793,190	7,894,941	23,748,891
Furniture and Equipment	-	-	853,098	501,584
Other	-	-	-	-
	\$ 82,553,803	\$ 129,139,101	\$ 117,373,697	\$ 79,773,284

Note: Due to departmental realignments, the 2022-23 Adopted Budget and historical expenditures may differ from prior presentations.

# CHARLOTTE-MECKLENBURG BOARD OF EDUCATION ADMINISTRATIVE & CENTRAL SUPPORT



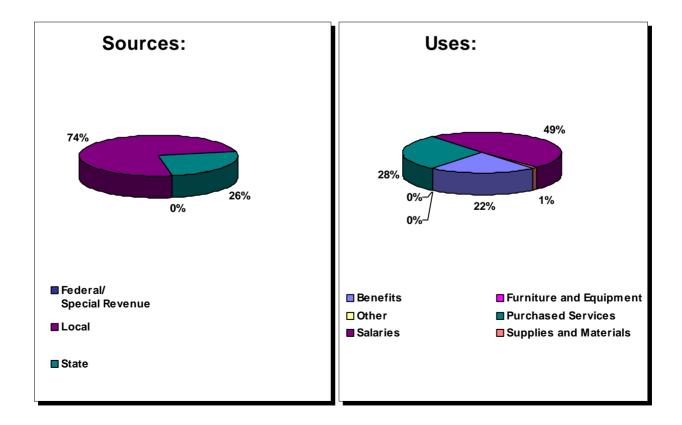
# CHARLOTTE-MECKLENBURG BOARD OF EDUCATION OFFICE OF THE SUPERINTENDENT OF SCHOOLS

**Description**: The superintendent of schools is the chief executive officer of the Board of Education and is directly responsible to the Board. As chief executive officer, the superintendent is responsible for the day-to-day operations of the schools, with responsibility for implementing and executing all policies adopted by the Board and establishing and administering regulations for the school district.

BUDGET ACCOUNTABILITY: Crystal Hill Interim Superintendent

### CHARLOTTE-MECKLENBURG BOARD OF EDUCATION OFFICE OF THE SUPERINTENDENT OF SCHOOLS

Expenditures	FY 2023-24 Proposed Budget	FY 2022-23 Adopted Budget	FY 2021-22 Actual Expenditures	FY 2020-21 Actual Expenditures
Salaries	381,756	378,942	1,033,673	401,029
Benefits	170,508	159,503	164,398	109,903
Purchased Services	222,270	181,298	241,907	228,126
Supplies and Materials	8,762	8,762	5,210	8,401
Furniture and Equipment	-	-	-	-
Other	-	-	-	-
	\$ 783,296	\$ 728,505	\$ 1,445,189	\$ 747,459



# CHARLOTTE-MECKLENBURG BOARD OF EDUCATION OFFICE OF GENERAL COUNSEL AND BOARD SERVICES

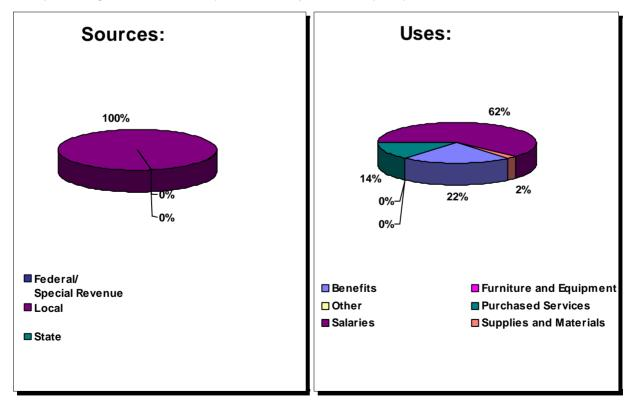
**Description:** The General Counsel oversees the Office of General Counsel ("OGC"). The OGC provides legal services, including legal representation of the Charlotte Mecklenburg Board of Education ("CMBE"), contract review and administration, public records request and document retention, as well as oversight and management of outside legal counsel. The OGC also provides administrative support to the CMBE, including management of constituent services, policy administration, legislative affairs, board communications, board meetings, and other daily operations of the CMBE.

**BUDGET ACCOUNTABILITY:** Andre Mayes General Counsel

### CHARLOTTE-MECKLENBURG BOARD OF EDUCATION OFFICE OF GENERAL COUNSEL AND BOARD SERVICES

Expenditures	FY 2023-24 Proposed Budget	FY 2022-23 Adopted Budget	FY 2021-22 Actual Expenditures	FY 2020-21 Actual Expenditures
Salaries	2,454,727	2,439,409	2,209,544	1,962,670
Benefits	895,922	847,279	689,173	593,510
Purchased Services	546,954	541,954	518,699	589,538
Supplies and Materials	88,614	93,614	247,036	387,465
Furniture and Equipment	-	-	25,014	-
Other	-	-	-	-
	\$ 3,986,217	\$ 3,922,256	\$ 3,689,466	\$ 3,533,183

Board members may use all expense account funds for any allowable, Board-related expense they incur as set forth in Board Policy BID. Nothing herein shall be construed to increase the total amount of expense funds available to any Board member. Due to departmental realignments, the 2022-23 Adopted Budget and historical expenditures may differ from prior presentations.



### CHARLOTTE-MECKLENBURG BOARD OF EDUCATION OFFICE OF COMPLIANCE AND ETHICS

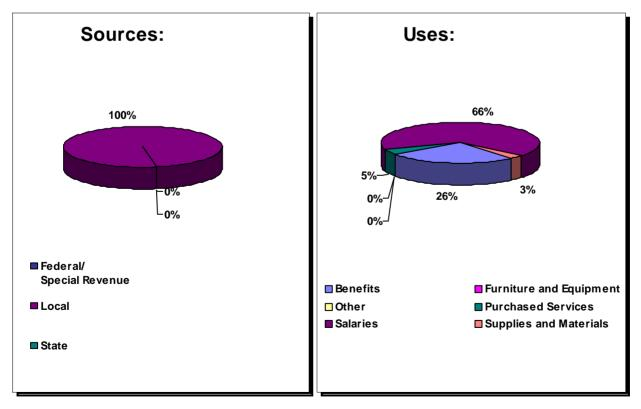
Description: The Office of Compliance and Ethics reports directly to the Board that is responsible for central oversight and coordination of the District's compliance and risk management functions. The Charlotte-Mecklenburg Board of Education is committed to fostering a culture of compliance, integrity, transparency and responsible risk management. Essential duties include: strategic oversight and coordination of district-wide compliance efforts in order to maintain a culture of compliance, ethic, and integrity; assesses and monitor compliance with federal, state, local, and internal regulatory requirements in collaboration with compliance owners throughout the District, including the Superintendent, the General Counsel and other executive staff; evaluate the effectiveness of the District's compliance programs and provide guidance to staff on best practices related to compliance; assist with the implementation and maintenance of programs and practices to ensure compliance with state, local, and Board policies and regulations; consult and collaborate on internal and external compliance issues, working with the specific units or departments who are the subject matter experts; conduct risk assessments as requested by the Board.; track and update progress toward risk mitigation and recommend remediation for items identified through the compliance oversight process; serve as an agent of the Board in the fulfillment of their oversight duties; serve as public spokesperson for the Board on compliance and risk management topics when directed to do so by the Board; report on a regular basis to the Board of Education.

**BUDGET ACCOUNTABILITY:** Scott McCully Chief Compliance Officer

### CHARLOTTE-MECKLENBURG BOARD OF EDUCATION OFFICE OF COMPLIANCE AND ETHICS

Expenditures	FY 2023-24 Proposed Budget	FY 2022-23 Adopted Budget	FY 2021-22 Actual Expenditures	FY 2020-21 Actual Expenditures
Salaries	404,459	256,731	289,103	140,096
Benefits	160,345	97,488	95,164	42,798
Purchased Services	28,600	25,000	27,277	2,901
Supplies and Materials	16,400	7,000	2,733	5,787
Furniture and Equipment	-	-	-	-
Other	-	-	-	-
	\$ 609,804	\$ 386,219	\$ 414,278	\$ 191,583

Note: Due to departmental realignments, the 2022-23 Adopted and historical expenditures may differ from prior presentations.



# CHARLOTTE-MECKLENBURG BOARD OF EDUCATION FINANCIAL SERVICES

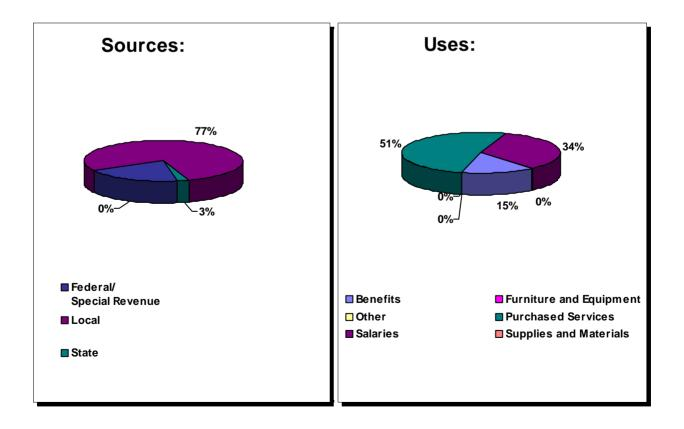
**Description:** The Chief Financial Officer is responsible under N.C. General Statutes for keeping the accounts of the school system in accordance with national accounting standards and state rules and regulations; giving a pre-audit certificate for system obligations; issuing all checks and depositing and investing all monies; preparing and filing financial statements; purchasing goods and services in accordance with applicable laws and good purchasing practices; and performing other duties as assigned by law, the Superintendent, or state agencies. These responsibilities are delegated to the Financial Services, Budget Development and Management Services and Procurement Services departments which are a part of the Finance Division.

**BUDGET ACCOUNTABILITY:** Sheila W. Shirley Chief Financial Officer

## CHARLOTTE-MECKLENBURG BOARD OF EDUCATION FINANCIAL SERVICES

Expenditures	FY 2023-24 Proposed Budget	FY 2022-23 Adopted Budget	FY 2021-22 Actual Expenditures	FY 2020-21 Actual Expenditures
Salaries	4,928,677	4,783,927	4,082,308	3,839,139
Benefits	2,203,507	2,040,052	1,576,667	1,433,301
Purchased Services	7,412,721	6,595,364	9,074,771	6,643,901
Supplies and Materials	28,402	28,402	36,883	22,596
Furniture and Equipment	-	-	-	-
Other	-	-	-	-
	\$ 14,573,307	\$ 13,447,745	\$ 14,770,629	\$ 11,938,937

Note: Due to departmental realignments, the 2022-23 Adopted Budget and historical expenditures may differ from prior presentations.



Department and Program Information

.

### CHARLOTTE-MECKLENBURG BOARD OF EDUCATION

### **CHIEF OF STAFF**

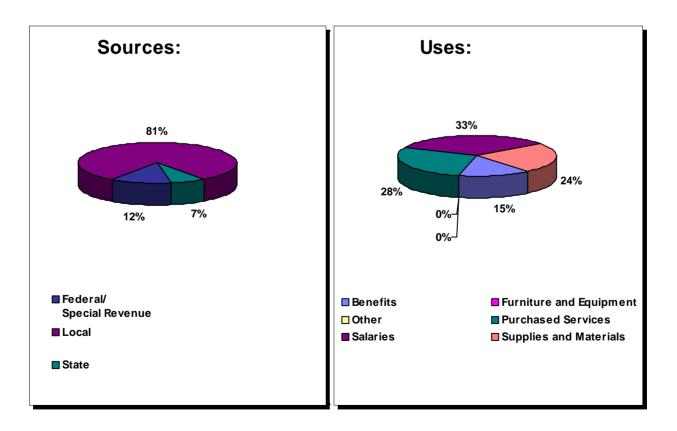
**Description**: The Office of the Chief of Staff supports the Superintendent in all projects and initiatives designed to further the growth and success of Charlotte-Mecklenburg Schools. The Chief of Staff supports and directs the work of the following departments: Community Partnerships and Family Engagement and Title IX services, and CMS Foundation.

BUDGET ACCOUNTABILITY: Vacant Chief of Staff

# CHARLOTTE-MECKLENBURG BOARD OF EDUCATION CHIEF OF STAFF

Expenditures	FY 2023-24 Proposed Budget	FY 2022-23 Adopted Budget	FY 2021-22 Actual Expenditures	FY 2020-21 Actual Expenditures
Salaries	1,943,825	1,824,562	1,000,229	972,278
Benefits	790,538	719,419	358,545	341,896
Purchased Services	160,321	134,998	75,712	89,044
Supplies and Materials	30,600	43,810	10,642	5,471
Furniture and Equipment	-	-	-	-
Other	-	-	-	-
	\$ 2,925,284	\$ 2,722,789	\$ 1,445,128	\$ 1,408,689

Note: Due to departmental realignments, the 2022-23 Adopted and historical expenditures may differ from prior presentations.



#### CHARLOTTE-MECKLENBURG BOARD OF EDUCATION

### **COMMUNITY RELATIONS & ENGAGEMENT**

The mission of the Community Partnerships team is to establish partnerships with private, public, non-profit and faith communities to promote student academic achievement and create safe environments by identifying needs and mobilizing/leveraging resources. The Family Engagement arm of the team works to engage and empower families to become participants in their child's educational journey. The team is also responsible for volunteer management.

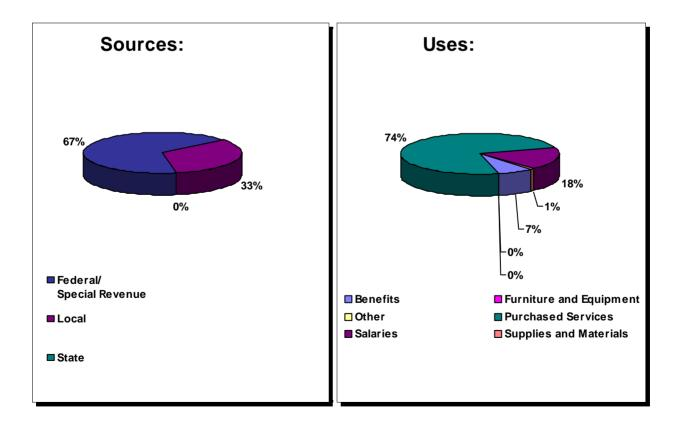
#### BUDGET ACCOUNTABILITY: Vacant

Executive Director, Engagement and Community Impact

### CHARLOTTE-MECKLENBURG BOARD OF EDUCATION COMMUNITY RELATIONS & ENGAGEMENT

Expenditures	FY 2023-24 Proposed Budget	FY 2022-23 Adopted Budget	FY 2021-22 Actual Expenditures	FY 2020-21 Actual Expenditures
Salaries	302,489	293,676	813,200	761,536
Benefits	120,928	111,847	324,017	302,844
Purchased Services	1,216,701	1,712,201	170,387	62,811
Supplies and Materials	13,100	13,100	9,476	45,723
Furniture and Equipment	-	-	-	-
Other	-	-	-	-
	\$ 1,653,218	\$ 2,130,824	\$ 1,317,081	\$ 1,172,915

Note: Due to departmental realignments, the 2022-23 Adopted Budget and historical expenditures may differ from prior presentations.



### CHARLOTTE-MECKLENBURG BOARD OF EDUCATION

### **COMMUNICATIONS SERVICES**

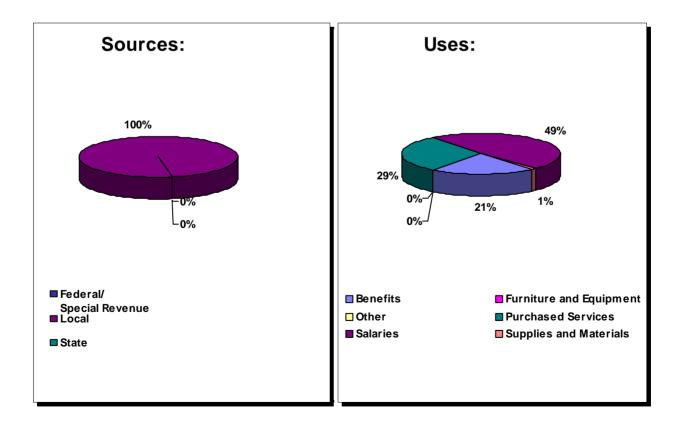
**Description**: The Communications Team is responsible for maintaining effective communications within Charlotte-Mecklenburg Schools. Additionally, they deliver clear, timely and accurate information about CMS and communicate the objectives and accomplishments of CMS so that the public effectively understands district functions and goals. They also provide employees with timely information, encourage and coordinate news coverage with media, arrange staff interviews and provide responses to requests for information to promote full public understanding of CMS issues, policies and accomplishments.

**BUDGET ACCOUNTABILITY:** Shayla Cannady Chief Communications Officer

# CHARLOTTE-MECKLENBURG BOARD OF EDUCATION COMMUNICATIONS SERVICES

Expenditures	FY 2023-24 Proposed Budget	FY 2022-23 Adopted Budget	FY 2021-22 Actual Expenditures	FY 2020-21 Actual Expenditures
Salaries	1,250,831	1,213,054	864,110	914,588
Benefits	557,074	515,405	328,956	338,836
Purchased Services	760,187	578,687	567,339	385,145
Supplies and Materials	28,500	60,000	19,896	38,926
Furniture and Equipment	-	-	-	-
Other	-	-	-	-
	\$ 2,596,592	\$ 2,367,146	\$ 1,780,301	\$ 1,677,495

Note: Due to departmental realignments, the 2022-23 Adopted Budget and historical expenditures may differ from prior presentations.



### CHARLOTTE-MECKLENBURG BOARD OF EDUCATION

### HUMAN RESOURCES SERVICES

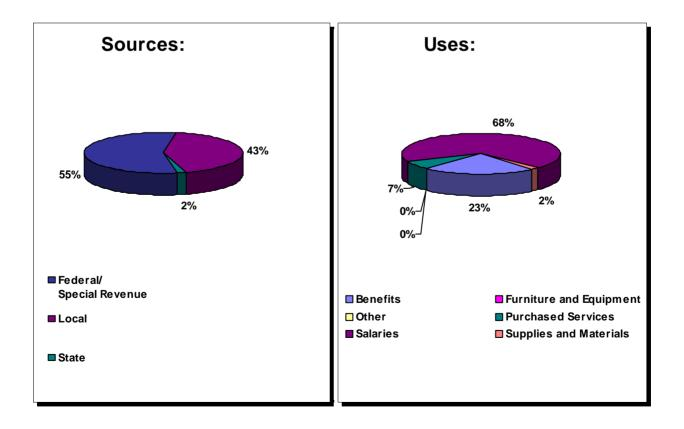
**Description**: Human Resources will enhance the employee experience through a simplification and modernization of current processes in order to support positive outcomes for every CMS student. The Human Resource organization will work to serve stakeholders, build relationships and increase impact through core HR operations, talent acquisition, learning & leadership development, human capital management and employee relations.

**BUDGET ACCOUNTABILITY:** Christine Pejot Chief Human Resources Officer

# CHARLOTTE-MECKLENBURG BOARD OF EDUCATION HUMAN RESOURCES SERVICES

Expenditures	FY 2023-24 Proposed Budget	FY 2022-23 Adopted Budget	FY 2021-22 Actual Expenditures	FY 2020-21 Actual Expenditures
Salaries	20,499,453	61,886,309	53,319,439	6,178,729
Benefits	6,901,001	9,114,843	6,358,423	2,287,303
Purchased Services	2,149,549	2,108,076	3,777,187	3,753,958
Supplies and Materials	486,746	575,556	705,991	825,058
Furniture and Equipment	-	-	-	-
Other	-	-	-	-
-	\$ 30,036,750	\$ 73,684,784	\$ 64,161,041	\$ 13,045,049

Note: Due to departmental realignments, the 2022-23 Adopted Budget and historical expenditures may differ from prior presentations.



# CHARLOTTE-MECKLENBURG BOARD OF EDUCATION TECHNOLOGY SERVICES

**Description:** Our mission is to support an environment that delivers high quality, reliable technology services to all CMS staff, students, families and operational groups. The Technology Services teams provide schools, administrative leaders, and key stakeholders with information, research, and digital resources to facilitate data-driven decisions for improving student performance, as well as streamlined business operations. Technology Services also provides project management, technology implementation oversight and support for a variety of business systems and school/student deployments in Charlotte-Mecklenburg Schools.

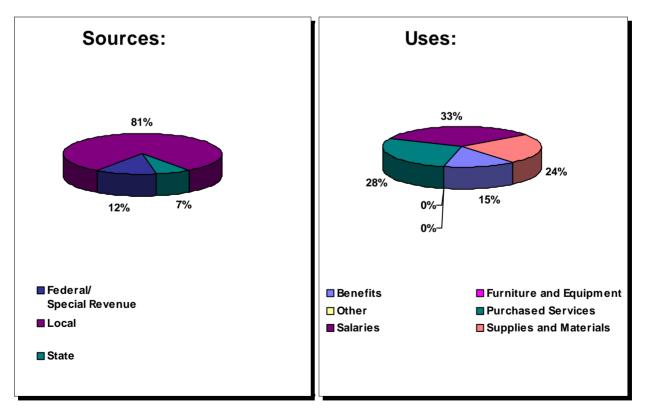
**BUDGET ACCOUNTABILITY:** Candace Salmon-Hosey Chief Technology Officer

Note: Changes listed are not intended to agree exactly to variance between budgets.

# CHARLOTTE-MECKLENBURG BOARD OF EDUCATION TECHNOLOGY SERVICES

Expenditures	FY 2023-24 Proposed Budget	FY 2022-23 Adopted Budget	FY 2021-22 Actual Expenditures	FY 2020-21 Actual Expenditures
Salaries	7,889,052	7,419,619	6,033,099	6,462,621
Benefits	3,511,235	3,152,944	2,381,568	2,396,419
Purchased Services	6,823,978	10,981,204	11,070,867	13,136,455
Supplies and Materials	5,848,698	6,958,897	6,829,925	22,363,591
Furniture and Equipment	-	-	828,084	501,584
Other	-	-	-	-
	\$ 24,072,963	\$ 28,512,664	\$ 27,143,544	\$ 44,860,670

Note: Due to departmental realignments, the 2022-23 Adopted and historical expenditures may differ from prior presentations.



## CHARLOTTE-MECKLENBURG BOARD OF EDUCATION STUDENT INFORMATION SYSTEMS/PLACEMENT/RECORDS

**Description:** Student Applications & Web Development is responsible for providing application development services for line-of-business, web-based solutions providing data collection, management, and reporting. Additionally, the team manages and maintains our student data warehouse as well as our Intranet (my. CMS). Other service provided include rostering and authentication support for classroom applications and assisting the district with technology purchases and systems integration. Student Placement is responsible for implementing any assignment plans approved by the board of education and is responsible for collecting, investigating, and making decisions on reassignments/transfers, revocations, hardship caregivers, residency appeals, and independent students. Student placement is also responsible for international admissions. The Student Records department maintains all current and previous CMS students' academic, registration, transcript, and graduation information.

#### BUDGET ACCOUNTABILITY:

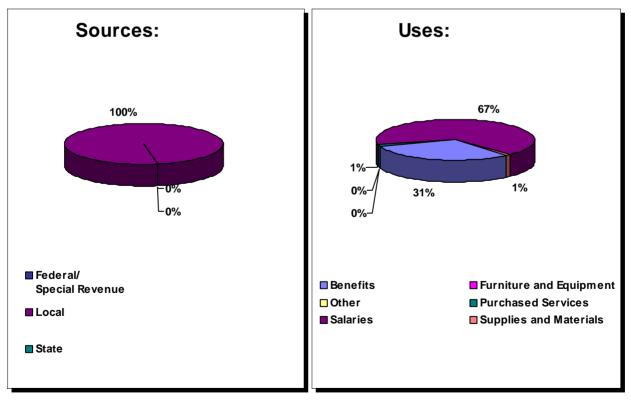
Michele Aikens Executive Director, Student Information Systems

Note: Changes listed are not intended to agree exactly to variance between budgets.

### CHARLOTTE-MECKLENBURG BOARD OF EDUCATION STUDENT INFORMATION SYSTEMS, PLACEMENT & RECORDS

Expenditures	FY 2023-24 Proposed Budget	FY 2022-23 Adopted Budget	FY 2021-22 Actual Expenditures	FY 2020-21 Actual Expenditures
Salaries	878,392	850,685	780,134	723,038
Benefits	407,569	377,319	309,108	294,010
Purchased Services	16,361	4,115	90,652	134,385
Supplies and Materials	14,050	4,050	27,147	45,872
Furniture and Equipment	-	-	-	-
Other	-	-	-	-
	\$ 1,316,372	\$ 1,236,169	\$ 1,207,040	\$ 1,197,305

Note: Due to departmental realignments, the 2022-23 Adopted and historical expenditures may differ from prior presentations.



This page left blank intentionally.

**Operational Services** 



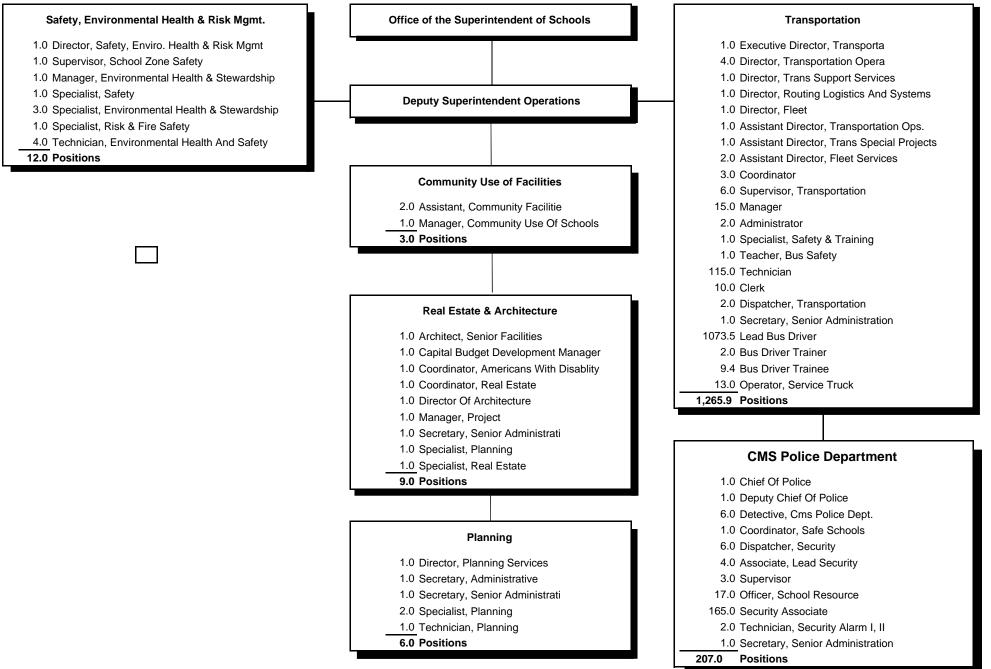
## Operational Services Page 1

#### **Graphic Production** 1.0 Director, Graphic Production 1.0 Supervisor, Graphic Production 1.0 Manager, Graphic Production 1.0 Sr. Graphic Designer 1.0 Graphic Designer 1.0 Administrator, Digital Storefront-Prepress 1.0 Administrator, Graphic Production 1.0 Representative, Client Svcs. 1.0 Technician, Graphic Production 1.0 Operator, Senior Equip. 1.0 Operator, Digital Press 1.0 Operator, Press 2.0 Operator, High Volume Copier 2.0 Operator, Bindery 16.0 Positions

Office of the Superintendent of Schools				
De	puty Superintendent Operations			
1.0	.0 Chief Operations Officer			
1.0	Admin. Assist. Deputy Super.Of Ops			
2.0	Positions			
	Inventory Managenment			
1.0	Director, Warehouse Operations			
2.0	Supervisor, Warehouse			
1.0	Manager, Furniture, Fixtures & Equip.			
1.0	1.0 Manager, Inventory Operations			
1.0 Coordinator, Curr And Instruct				
1.0	O Coordinator, Textbook Inventor			
	Coordinator, Tracked Inventory			
	Coordinator, Asset Inventory			
	Technician, Audit Inventory			
	Analyst, Quality Inventory			
	Storekeeper			
	Secretary, Senior Admin.			
	Driver, Delivery			
	Warehouse Worker			
50.0	Positions			

Building Services					
1.0	Executive Director Facilities				
1.0	Director Of Maintenance				
1.0	Director Of Architecture				
1.0	Director, Property And Quality				
1.0	Director, Building Services Support				
1.0	Director, Custodial Services				
1.0	Assistant Director, Building Services				
2.0	Coordinator				
3.0	Sr. Regional Custodial Manager				
10.0	Manager,				
1.0	Capital Budget Development Manager				
15.0	Project Manager, Facilities				
14.0	Supervisor				
7.0	Assistant Supervisor				
31.0	Specialist				
1.0	Administrator, Contracts				
1.0	Leader, Site Maintenance				
1.0	Shop Foreman, Building Services				
1.0	Analyst, Bldg. Serv. & Productivity Improv.				
1.0	Architect, Senior Facilities				
0.5	Engineer, Network				
	Technician				
846.0	Custodian, I, II, II & Reginal Manager				
	Crew Chief				
23.0	Mechanic, HVAC, Equip., Small Engin.				
	Sheet Metal Worker II				
13.0	Electrician II				
23.0	Carpenter				
	Locksmith				
	Painter				
	Plumber I, II, & III				
	Grounds Worker				
	Roofer				
	Welder				
	Budget Assistant				
	Secretary, Senior Admin.				
1098.5	Positions				

### Operational Services Page 2



This Organizational Chart represents the FY 2023-2024 Proposed Budget

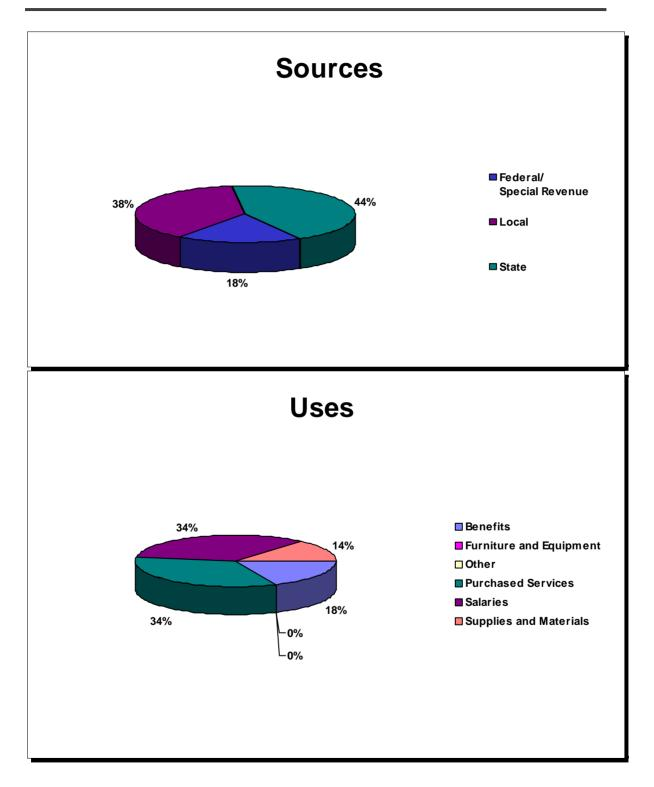
This page left blank intentionally.

## CHARLOTTE-MECKLENBURG BOARD OF EDUCATION OPERATIONAL SERVICES

Expenditures	FY 2023-24 Proposed Budget	FY 2022-23 Adopted Budget	FY 2021-22 Actual Expenditures	FY 2020-21 Actual Expenditures
Salaries	104,474,410	101,100,330	102,194,515	87,085,294
Benefits	56,151,636	51,800,084	43,581,192	38,033,670
Purchased Services	104,675,306	106,913,238	47,020,814	30,992,795
Supplies and Materials	42,297,438	44,875,287	35,407,985	27,454,743
Furniture and Equipment	493,310	75,412	11,762,831	5,296,349
Other	-	-	-	-
	\$ 308,092,100	\$ 304,764,351	\$ 239,967,337	\$ 188,862,851

Note: Due to departmental realignments, the 2022-23 Adopted Budget and historical expenditures may differ from prior presentations.

# CHARLOTTE-MECKLENBURG BOARD OF EDUCATION OPERATIONAL SERVICES



### CHARLOTTE-MECKLENBURG BOARD OF EDUCATION CHIEF OF OPERATIONS

**Description**: The Chief of Operations oversees the day-to-day operations of the school district. This office is directly responsible for the oversight of the following departments: Building Services, Custodial Services, School Nutrition, Inventory Management, Safety, Transportation, Facility Planning, Capital Program Services, Graphic Design, and Community Use.

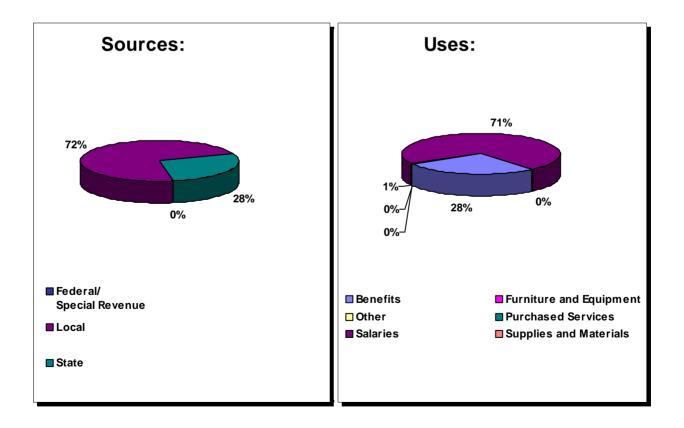
**BUDGET ACCOUNTABILITY:** Brian Shultz Chief Operations Officer

Note: Changes listed are not intended to agree exactly to variance between budgets.

## CHARLOTTE-MECKLENBURG BOARD OF EDUCATION CHIEF OF OPERATIONS

Expenditures	FY 2023-24 Proposed Budget	FY 2022-23 Adopted Budget	FY 2021-22 Actual Expenditures	FY 2020-21 Actual Expenditures
Salaries	414,139	598,641	481,844	583,144
Benefits	160,992	149,444	160,183	183,941
Purchased Services	3,428	6,228	38,394	35,365
Supplies and Materials	1,000	2,500	(797)	250
Furniture and Equipment	-	-	-	-
Other	-	-	-	-
	\$ 579,559	\$ 756,813	\$ 679,624	\$ 802,700

Note: Due to departmental realignments, the 2022-23 Adopted Budget and historical expenditures may differ from prior presentations.



### CHARLOTTE-MECKLENBURG BOARD OF EDUCATION GRAPHIC PRODUCTION CENTER

**Description**: The Graphic Production Center provides support services in the production of printed materials. By producing high volume digital publishing, offset printing and design services, the department generates competitive advantages to the district and numerous community partners.

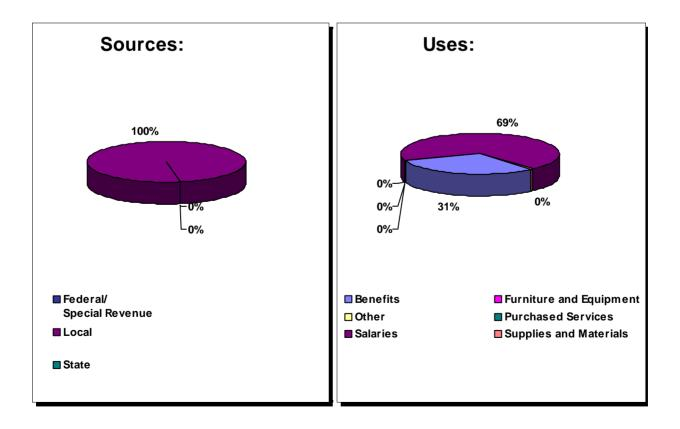
#### BUDGET ACCOUNTABILITY:

Alvin B. Griffin Director of Graphic Production

# CHARLOTTE-MECKLENBURG BOARD OF EDUCATION **GRAPHIC PRODUCTION CENTER**

Expenditures	FY 2023-24 Proposed Budget	FY 2022-23 Adopted Budget	FY 2021-22 Actual Expenditures	FY 2020-21 Actual Expenditures
Salaries	802,390	777,715	555,338	545,772
Benefits	356,730	330,215	242,566	228,599
Purchased Services	2,266	2,266	(24,877)	392,244
Supplies and Materials	5,000	5,000	4,140	184,012
Furniture and Equipment	-	-	424,710	-
Other	-	-	-	-
	\$ 1,166,386	\$ 1,115,196	\$ 1,201,878	\$ 1,350,627

Note: Due to departmental realignments, the 2022-23 Adopted and historical expenditures may differ from prior presentations.



### CHARLOTTE-MECKLENBURG BOARD OF EDUCATION BUILDING SERVICES

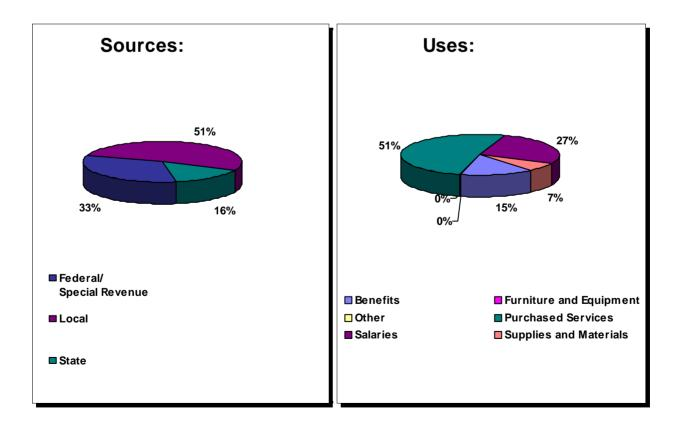
**Description**: Building Services is comprised of Maintenance, Custodial, Facility Planning & Real Estate, Capital Program Services, Mobile Classrooms, and Support. The mission of these departments is to provide safe, clean, and healthy environments that support quality and equitable school facilities for all children.

BUDGET ACCOUNTABILITY: Nicole Portee Assistant Superintendent of Operations Support Sevices

## CHARLOTTE-MECKLENBURG BOARD OF EDUCATION **BUILDING SERVICES**

Expenditures	FY 2023-24 Proposed Budget	FY 2022-23 Adopted Budget	FY 2021-22 Actual Expenditures	FY 2020-21 Actual Expenditures
Salaries	45,187,171	43,080,405	45,263,137	40,610,617
Benefits	25,162,659	22,982,952	19,565,197	17,078,376
Purchased Services	85,214,388	91,166,724	25,997,721	17,218,720
Supplies and Materials	11,775,604	6,028,958	11,375,313	7,949,764
Furniture and Equipment	452,164	34,266	1,278,363	3,898,232
Other	-	-	-	-
	\$ 167,791,986	\$ 163,293,304	\$ 103,479,731	\$ 86,755,708

Note: Due to departmental realignments, the 2022-23 Adopted Budget and historical expenditures may differ from prior presentations.



#### CHARLOTTE-MECKLENBURG BOARD OF EDUCATION REAL ESTATE AND ARCHITECTURE

**Description:** Real Estate and Architecture directs the facilities planning, design, and construction; real estate; and student planning efforts for the district. This work includes developing the capital needs assessment and capital improvement plan; real estate acquisitions and dispositions; project design and execution; and enrollment projections and attendance boundary adjustments.


**BUDGET ACCOUNTABILITY:** Shawn Turner Director, Building Services Support

Note: Changes listed are not intended to agree exactly to variance between budgets.

# CHARLOTTE-MECKLENBURG BOARD OF EDUCATION **REAL ESTATE & ARCHITECTURE**

Expenditures	FY 2023-24 Proposed Budget	FY 2022-23 Adopted Budget	FY 2021-22 Actual Expenditures	FY 2020-21 Actual Expenditures
Salaries	686,089	666,102	429,749	391,308
Benefits	575,239	538,994	156,727	134,663
Purchased Services	650,270	650,270	688,009	672,582
Supplies and Materials	4,090	4,090	-	-
Furniture and Equipment	-	-	-	-
Other	-	-	-	-
	\$ 1,915,688	\$ 1,859,456	\$ 1,274,485	\$ 1,198,554

Note: Due to departmental realignments, the 2022-23 Adopted Budget and historical expenditures may differ from prior presentations.



### CHARLOTTE-MECKLENBURG BOARD OF EDUCATION **PLANNING**

**Description**: Planning is a small department that holds a central and critical role in the district. The department is responsible for drawing school attendance boundaries (including data analysis and community engagement for any boundary changes), predicting student enrollment by school and by grade, tracking demographic and residential development trends, creating a myriad of maps and spatial analyses, and responding to internal and external data requests. We work closely with other CMS departments on, e.g., student and program placement, and with external partners such as municipalities on producing school impact statements on rezonings and new development

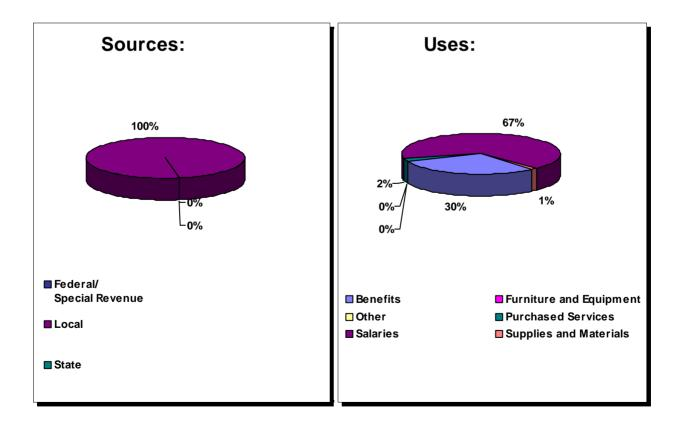
**BUDGET ACCOUNTABILITY:** Claire Schuch Director, Planning Services

Note: Changes listed are not intended to agree exactly to variance between budgets.

## CHARLOTTE-MECKLENBURG BOARD OF EDUCATION **PLANNING**

Expenditures	FY 2023-24 Proposed Budget	FY 2022-23 Adopted Budget	FY 2021-22 Actual Expenditures	FY 2020-21 Actual Expenditures
Salaries	414,877	402,795	207,239	276,453
Benefits	186,961	173,088	82,422	109,480
Purchased Services	14,999	14,999	4,027	2,531
Supplies and Materials	9,300	9,300	9,096	4,327
Furniture and Equipment	-	-	-	-
Other	-	-	-	-
	\$ 626,137	\$ 600,182	\$ 302,785	\$ 392,791

Note: Due to departmental realignments, the 2022-23 Adopted Budget and historical expenditures may differ from prior presentations.



### CHARLOTTE-MECKLENBURG BOARD OF EDUCATION INVENTORY MANAGEMENT

**Description:** Inventory Management provides storage/distribution of all district food, furniture, textbooks, curriculum and instruction materials, copy paper, district forms, and school security supplies. In addition, we manage the Textbook Office, district mail center, courier process, Furniture Fixtures and Equipment Team for new and renovated schools, and surplus property disposition and auction. We're also partnered with Classroom Central, allowing use of part of our facility for storage of donated goods received from their partners and assisting in distribution of those goods to qualifying schools. We have two locations. The Craig Avenue facility houses food, re-usable Child Nutrition equipment, and the Classroom Central operation. The Hovis Road facility contains all other aspects of the operation.

#### **BUDGET ACCOUNTABILITY:**

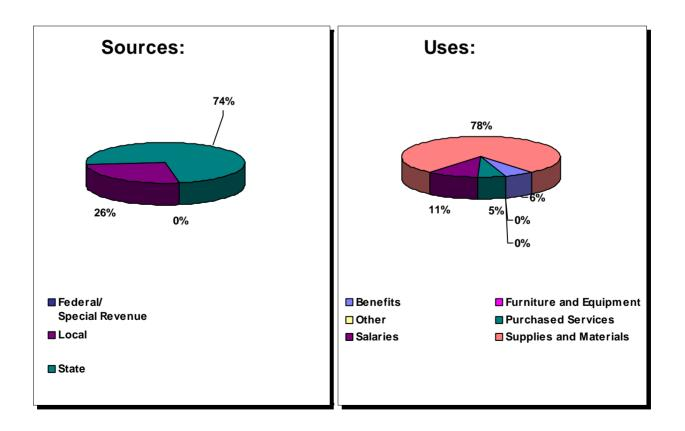
Jeff Jackson Director of Warehouse Operations

Note: Changes listed are not intended to agree exactly to variance between budgets.

# CHARLOTTE-MECKLENBURG BOARD OF EDUCATION

Expenditures	FY 2023-24 Proposed Budget	FY 2022-23 Adopted Budget	FY 2021-22 Actual Expenditures	FY 2020-21 Actual Expenditures
Salaries	2,349,392	2,184,616	2,180,710	2,616,050
Benefits	1,379,367	1,249,818	874,733	991,335
Purchased Services	1,211,983	242,938	1,376,941	513,143
Supplies and Materials	17,262,815	20,612,396	10,069,673	10,040,601
Furniture and Equipment	-	-	43,811	-
Other	-	-	-	-
	\$ 22,203,557	\$ 24,289,768	\$ 14,545,867	\$ 14,161,129

Note: Due to departmental realignments, the 2022-23 Adopted Budget and historical expenditures may differ from prior presentations.



Department and Program Information

.

#### CHARLOTTE-MECKLENBURG BOARD OF EDUCATION SAFETY, ENVIRONMENTAL HEALTH & RISK MANAGEMENT

**Description:** The Safety, Environmental Health and Risk Management Department coordinates the district's safety, environmental, and risk management program by providing guidance to schools and departments in maintaining a safe physical environment and adhering to applicable safety standards including; regulatory compliance, risk management, car pool & traffic control, school crossing guards, general liability claims, fire prevention, indoor air quality (IAQ), accident investigations, storm water pollution prevention, playground safety audits, personal protective equipment and maintaining pertinent records. Serves as district liaison with multiple public agencies and organizations including OSHA, DOT, Fire Departments, Risk Management, Emergency Management, All-Hazards Advisory Committee, Emergency Operations Center and Red Cross on various issues and programs.

#### **BUDGET ACCOUNTABILITY:**

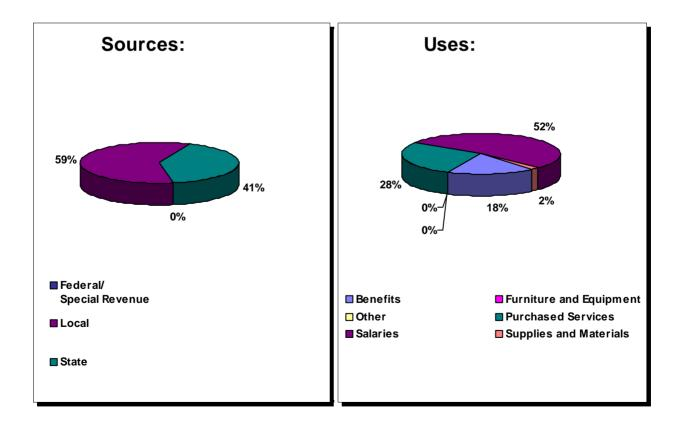
Vacant Director of Safety, Environmental Health & Risk Management

Note: Changes listed are not intended to agree exactly to variance between budgets.

#### CHARLOTTE-MECKLENBURG BOARD OF EDUCATION SAFETY, ENVIRONMENTAL HEALTH & RISK MANAGEMENT

Expenditures	FY 2023-24 Proposed Budget	FY 2022-23 Adopted Budget	FY 2021-22 Actual Expenditures	FY 2020-21 Actual Expenditures
Salaries	1,022,317	992,543	868,160	780,260
Benefits	349,015	322,278	276,215	239,440
Purchased Services	532,849	552,849	296,486	115,729
Supplies and Materials	30,031	10,031	58,994	50,375
Furniture and Equipment	-	-	-	-
Other	-	-	-	-
	\$ 1,934,212	\$ 1,877,701	\$ 1,499,854	\$ 1,185,803

Note: Due to departmental realignments, the 2022-23 Adopted Budget and historical expenditures may differ from prior presentations.



### CHARLOTTE-MECKLENBURG BOARD OF EDUCATION **TRANSPORTATION**

**Description:** The Transportation Department is responsible for transporting over 100,000 students to and from school daily. We maintain a fleet of nearly 1,350 buses including spare and activity buses, and our regular yellow fleet log almost 130,000 daily miles.

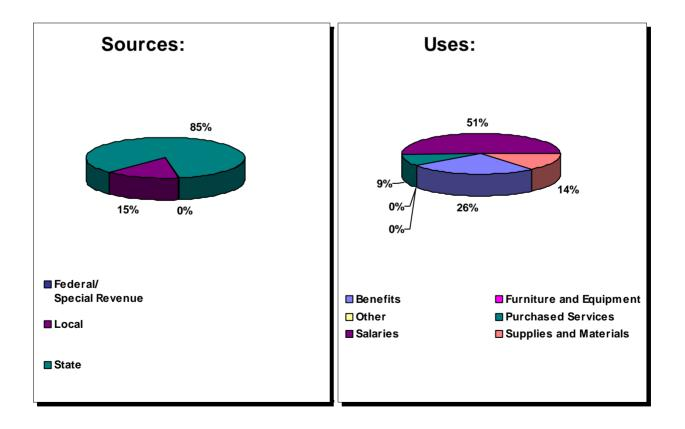
#### BUDGET ACCOUNTABILITY:

Adam Johnson Executive Director of Transportation

## CHARLOTTE-MECKLENBURG BOARD OF EDUCATION **TRANSPORTATION**

Expenditures	FY 2023-24 Proposed Budget	FY 2022-23 Adopted Budget	FY 2021-22 Actual Expenditures	FY 2020-21 Actual Expenditures
Salaries	44,975,731	44,407,994	45,488,542	34,459,570
Benefits	23,544,855	22,087,271	19,149,818	16,152,856
Purchased Services	8,401,614	6,546,444	11,802,935	8,350,400
Supplies and Materials	12,915,813	17,799,652	13,574,128	8,973,720
Furniture and Equipment	41,146	41,146	82,893	1,398,117
Other	-	-	-	-
	\$ 89,879,159	\$ 90,882,507	\$ 90,098,315	\$ 69,334,662

Note: Due to departmental realignments, the 2022-23 Adopted Budget and historical expenditures may differ from prior presentations.



# CHARLOTTE-MECKLENBURG BOARD OF EDUCATION CMS POLICE DEPARTMENT

**Description:** The CMS Police Department conducts investigations of alleged inappropriate conduct by employees and of crimes against school board property. Preventive patrols of property are conducted with alarm response and apprehension and prosecution of persons committing crimes against Board owned property, students and staff. The CMS Police Department manages, trains and equips the Security Associates and manages the installation of new alarm systems and CCTV. Last but not least, intruder prevention training is conducted with CMS staff and wanding has been added as an additional source to the existing methods of security.

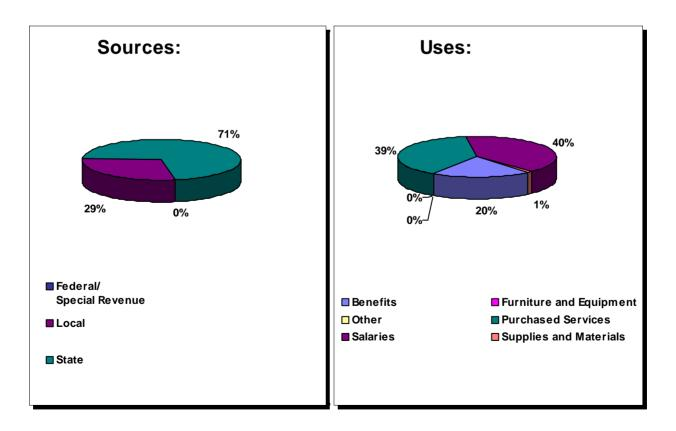
BUDGET ACCOUNTABILITY: Melissa Mangum Chief of Police

Note: Changes listed are not intended to agree exactly to variance between budgets.

# CHARLOTTE-MECKLENBURG BOARD OF EDUCATION CMS POLICE DEPARTMENT

Expenditures	FY 2023-24 Proposed Budget	FY 2022-23 Adopted Budget	FY 2021-22 Actual Expenditures	FY 2020-21 Actual Expenditures
Salaries	8,289,504	7,590,655	5,356,106	5,385,091
Benefits	4,225,550	3,767,982	2,581,485	2,321,332
Purchased Services	8,043,509	7,130,520	6,758,930	3,515,861
Supplies and Materials	253,551	231,551	250,060	227,299
Furniture and Equipment	-	-	9,933,055	-
Other	-	-	-	-
	\$ 20,812,114	\$ 18,720,708	\$ 24,879,637	\$ 11,449,583

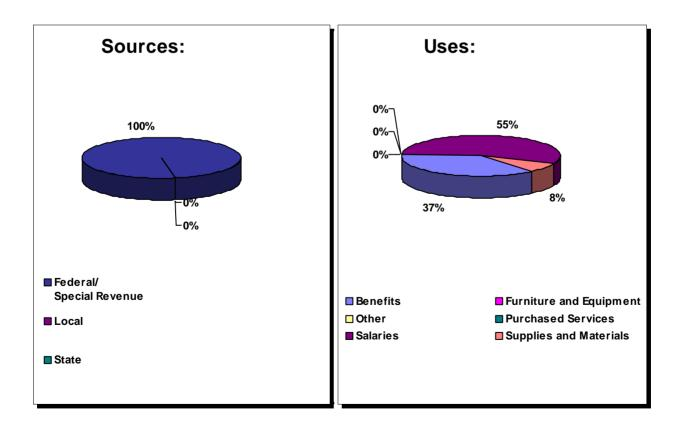
Note: Due to departmental realignments, the 2022-23 Adopted Budget and historical expenditures may differ from prior presentations.



# CHARLOTTE-MECKLENBURG BOARD OF EDUCATION COMMUNITY USE OF FACILITIES

Expenditures	FY 2023-24 Proposed Budget	FY 2022-23 Adopted Budget	FY 2021-22 Actual Expenditures	FY 2020-21 Actual Expenditures
Salaries	296,156	363,288	255,888	156,389
Benefits	197,543	186,242	96,927	64,492
Purchased Services	-	-	82,247	82,968
Supplies and Materials	40,234	40,234	39,326	23,661
Furniture and Equipment	-	-	-	-
Other	-	-	-	-
	\$ 533,933	\$ 589,764	\$ 474,388	\$ 327,509

Note: Due to departmental realignments, the 2022-23 Adopted Budget and historical expenditures may differ from prior presentations.



Department and Program Information

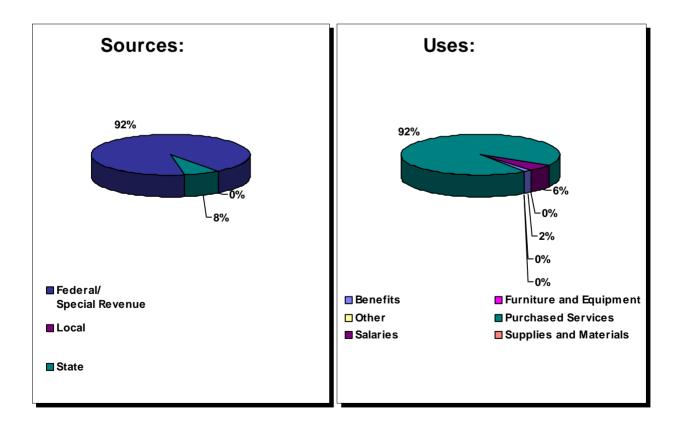
.

#### CHARLOTTE-MECKLENBURG BOARD OF EDUCATION ENTERPRISE FUNDS PROGRAM SUPPORT

Expenditures	FY 2023-24 Proposed Budget	FY 2022-23 Adopted Budget	FY 2021-22 Actual Expenditures	FY 2020-21 Actual Expenditures
Salaries	36,645	35,577	1,107,803	1,280,640
Benefits	12,725	11,800	394,917	529,158
Purchased Services	600,000	600,000	-	93,253
Supplies and Materials	-	131,575	28,052	735
Furniture and Equipment	-	-	-	-
Other	-	-	-	-
	\$ 649,370	\$ 778,952	\$ 1,530,772	\$ 1,903,786

Operating transfer to Child Nutrition Fund = \$304,062.

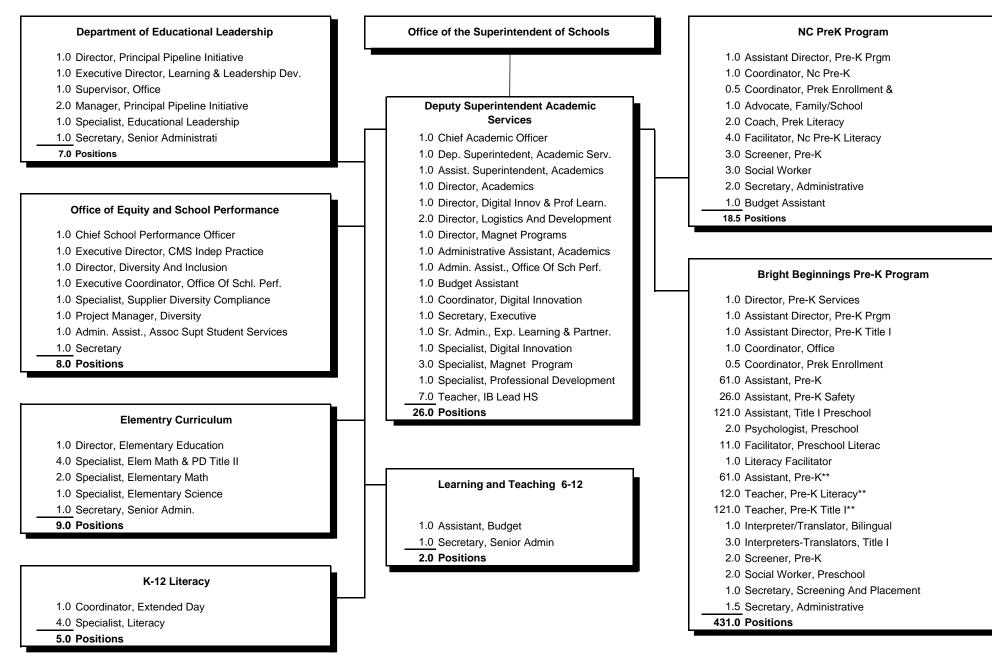
\*Coronavirus Relief Funds of \$3.7M received for 2020-2021 school year.



This page left blank intentionally.

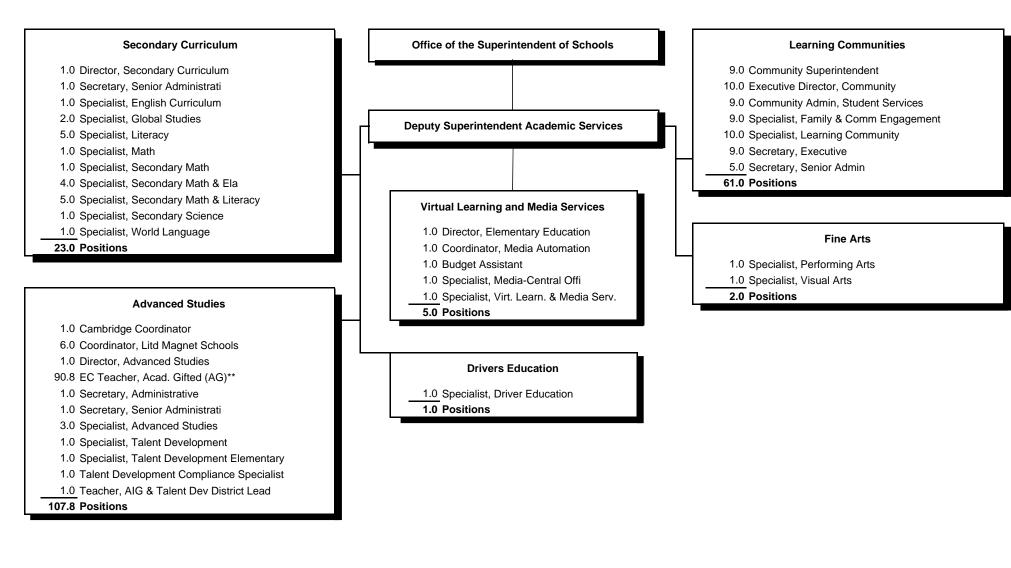
# Learning Services

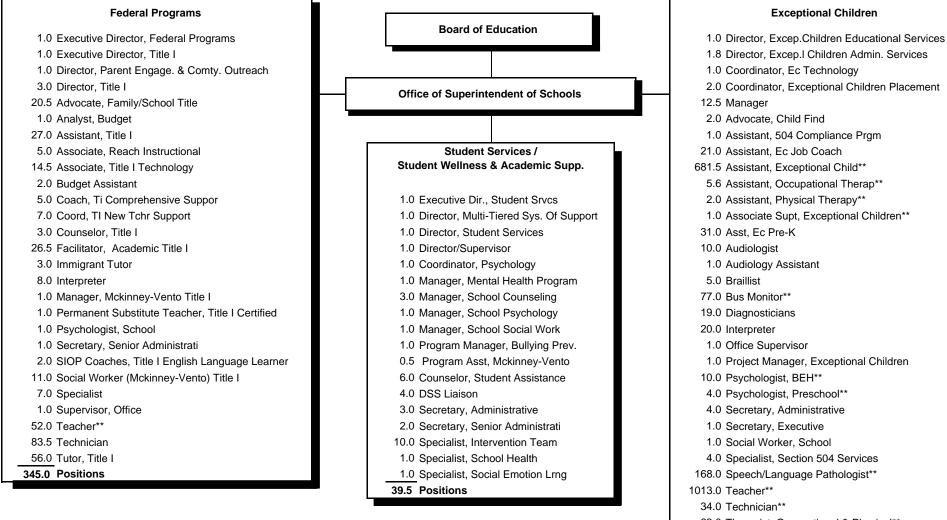




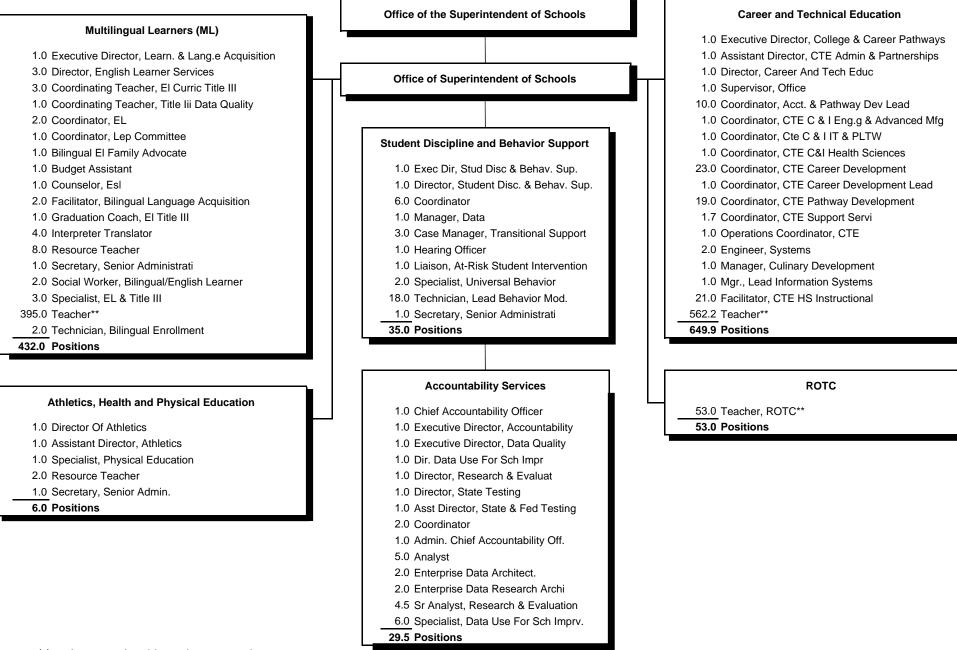
NOTE: \*\* Indicates school based personnel

This Organizational Chart represents the FY 2023-2024 Proposed Budget





- 63.0 Therapist, Occupational & Physical\*\*
- 2199.4 Positions



NOTE: \*\* Indicates school based personnel

This Organizational Chart represents the FY 2023-2024 Proposed Budget

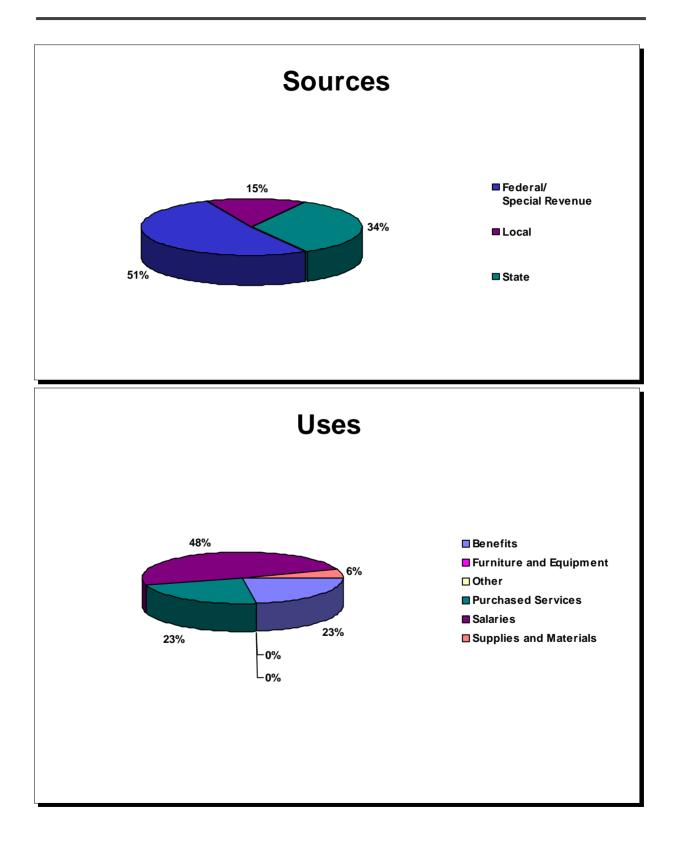
This page left blank intentionally.

### CHARLOTTE-MECKLENBURG BOARD OF EDUCATION LEARNING SERVICES

Expenditures	FY 2023-24 Proposed Budget	FY 2022-23 Adopted Budget	FY 2021-22 Actual Expenditures	FY 2020-21 Actual Expenditures
Salaries	311,983,721	324,561,854	269,840,213	240,019,714
Benefits	145,717,477	145,143,041	98,463,666	88,295,993
Purchased Services	144,016,478	200,922,303	104,602,291	50,823,628
Supplies and Materials	36,170,353	49,449,765	30,311,655	32,492,608
Furniture and Equipment	211,661	271,661	133,165	484,113
Other	-	-	-	-
	\$ 638,099,689	\$ 720,348,624	\$ 503,350,989	\$ 412,116,056

Note: Due to departmental realignments, the 2022-23 Adopted Budget and historical expenditures may differ from prior presentations.

## CHARLOTTE-MECKLENBURG BOARD OF EDUCATION LEARNING SERVICES



#### ACADEMIC SERVICES

**Description:** The Academic Services division for the Charlotte Mecklenburg School District is focused on promoting student achievement and preparation for global competitiveness by fostering educational excellence and ensuring equitable access. The Academic budget includes expenses associated with the provisioning of instructional curricular resources, professional development and learning experiences associated with the Fine and Performing Arts, and across grades K-12 and the daily operations for the office of the Associate Superintendent of Academics and Chief Academic Officer.

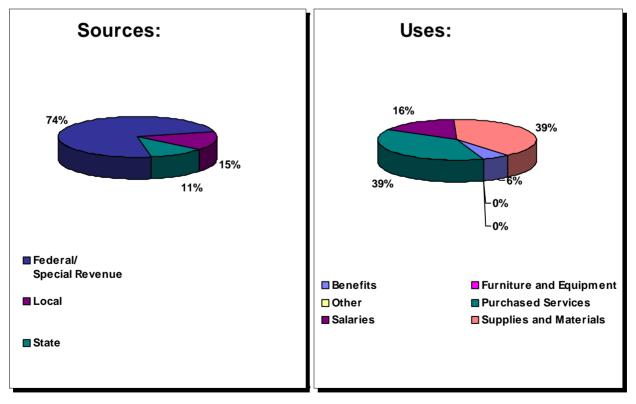
#### **BUDGET ACCOUNTABILITY:**

Dr. Matthew Hayes Deputy Superintendent of Academics

## CHARLOTTE-MECKLENBURG BOARD OF EDUCATION ACADEMIC SERVICES

Expenditures	FY 2023-24 Proposed Budget	FY 2022-23 Adopted Budget	FY 2021-22 Actual Expenditures	FY 2020-21 Actual Expenditures
Salaries	3,831,904	9,370,732	2,459,904	2,373,720
Benefits	1,347,296	3,417,608	820,612	781,283
Purchased Services	9,293,404	7,220,817	5,059,910	2,773,620
Supplies and Materials	9,434,387	11,728,155	7,854,497	4,699,549
Furniture and Equipment	-	-	-	-
Other	-	-	-	-
	\$ 23,906,991	\$ 31,737,311	\$ 16,194,924	\$ 10,628,172

Note: Due to departmental realignments, the 2022-23 Adopted Budget and historical expenditures may differ from prior presentations.



CHARLOTTE-MECKLENBURG BOARD OF EDUCATION

#### DEPARTMENT OF EDUCATIONAL LEADERSHIP

**Description**: The CMS Department of Educational Leadership is responsible for the strategic and organizational design and delivery of professional learning for aspiring and current school leaders, as well as academic division district leaders. Key focus areas of the Educational Leadership scope of work include Principal Pipeline initiatives, school and district leadership meetings, Summer Leadership Conference, and alignment and coordination of leadership professional learning across district departments.

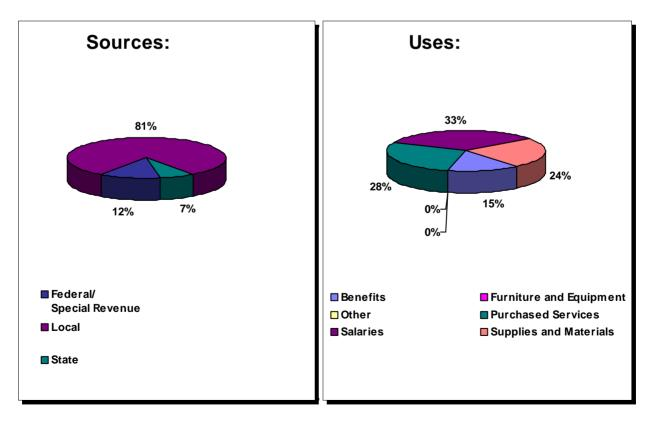
**BUDGET ACCOUNTABILITY:** Courtney Wall Executive Director, Professional Learning & Leadership Development

Note: Changes listed are not intended to agree exactly to variance between budgets.

# CHARLOTTE-MECKLENBURG BOARD OF EDUCATION DEPARTMENT OF EDUCATIONAL LEADERSHIP

Expenditures	FY 2023-24 Proposed Budget	FY 2022-23 Adopted Budget	FY 2021-22 Actual Expenditures	FY 2020-21 Actual Expenditures
Salaries	1,182,351	775,539	1,574,604	2,536,390
Benefits	520,028	386,208	405,565	624,673
Purchased Services	1,114,669	845,869	745,895	828,873
Supplies and Materials	7,500	7,500	71,302	75,267
Furniture and Equipment	-	-	-	-
Other	-	-	-	-
	\$ 2,824,548	\$ 2,015,116	\$ 2,797,366	\$ 4,065,203

Note: Due to departmental realignments, the 2022-23 Adopted and historical expenditures may differ from prior presentations.



#### CHARLOTTE-MECKLENBURG BOARD OF EDUCATION OFFICE OF EQUITY AND SCHOOL PERFORMANCE

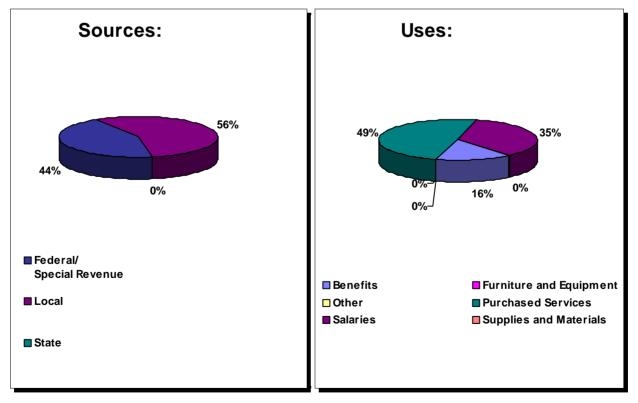
Description: The Office of Equity and School Performance encompasses all six Learning Communities, the Department of Equity, the Office of Diversity and Inclusion, the Department of Discipline and Behavior Support, the Department of Learning & Leadership Development, and the Charlotte-Mecklenburg Schools Independent Practice & Policy Institution. The mission of our division is to maximize academic achievement by every student in every school. Ensuring equity in education is a necessary component in narrowing the achievement gap. Teachers and school leaders receive support and training to ensure equity by recognizing, respecting, and attending to the diverse strengths and challenges of the students they serve. High-guality schools are able to differentiate instruction, services, and resource distribution to respond effectively to the diverse needs of their students, with the aim of ensuring that all students are able to learn and thrive. We closely examine policies, practices, budget allocations and programs that may perpetuate institutional racism and systemic inequities. Principal leadership is second only to teaching among all school-based factors that contribute to student learning. We intentionally work to provide opportunities to support and supervise principals as they develop their instructional leadership skills, engaging them in a variety of learning opportunities such as classroom observations. Professional Learning, and Staff Professional Development. These opportunities allow for coaching and providing differentiated support to building leaders to promote equitable and culturally responsive instruction, accelerated student learning and student, staff and family engagement.

#### **BUDGET ACCOUNTABILITY:** Kondra Rattley Chief School Performance Officer

#### CHARLOTTE-MECKLENBURG BOARD OF EDUCATION OFFICE OF EQUITY & SCHOOL PERFORMANCE

Expenditures	FY 2023-24 Proposed Budget	FY 2022-23 Adopted Budget	FY 2021-22 Actual Expenditures	FY 2020-21 Actual Expenditures
Salaries	814,363	790,792	1,495,985	2,243,017
Benefits	365,842	339,489	526,930	754,990
Purchased Services	1,165,967	511,990	1,074,005	880,196
Supplies and Materials	5,500	5,500	17,963	61,468
Furniture and Equipment	-	-	-	-
Other	-	-	-	-
	\$ 2,351,672	\$ 1,647,771	\$ 3,114,884	\$ 3,939,672

Note: Due to departmental realignments, the 2022-23 Adopted Budget and historical expenditures may differ from prior presentations.



## **LEARNING AND TEACHING PREK - 5**

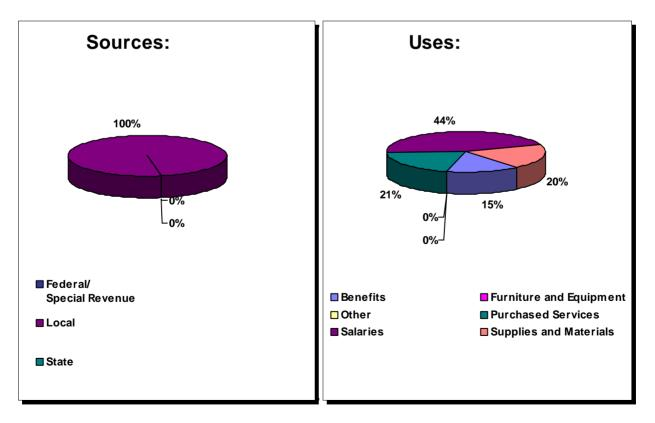
**Description**: The Learning (PreK-5 Learning and Teaching) and Language Acquisition (K-12 English Learner Services) Department supports our Bright Beginnings, NC PreK, and K-5 Curriculum for all K-5 & K-8 schools as well as English Learner Services at all schools. Our goal is to provide a high quality, evidence-based, and standards-aligned guaranteed viable curriculum (literacy) with professional development support to classroom teachers that will result in academic growth for all students. This team also ensures adherence to NC DPI (& CMS) policy and regulations, such as the Read to Achieve law.

#### BUDGET ACCOUNTABILITY:

Tara Lynn Sullivan Assistant Superintendent, Learning & Teaching Services

Expenditures	FY 2023-24 Proposed Budget	FY 2022-23 Adopted Budget	FY 2021-22 Actual Expenditures	FY 2020-21 Actual Expenditures
Salaries	108,058	108,058	159,527	138,665
Benefits	36,408	34,743	57,258	46,923
Purchased Services	50,908	50,908	137,128	22,872
Supplies and Materials	47,550	47,550	149,772	127,148
Furniture and Equipment	-	-	-	-
Other	-	-	-	-
	\$ 242,924	\$ 241,259	\$ 503,684	\$ 335,609

Note: Due to departmental realignments, the 2022-23 Adopted Budget and historical expenditures may differ from prior presentations.



### **ELEMENTARY CURRICULUM**

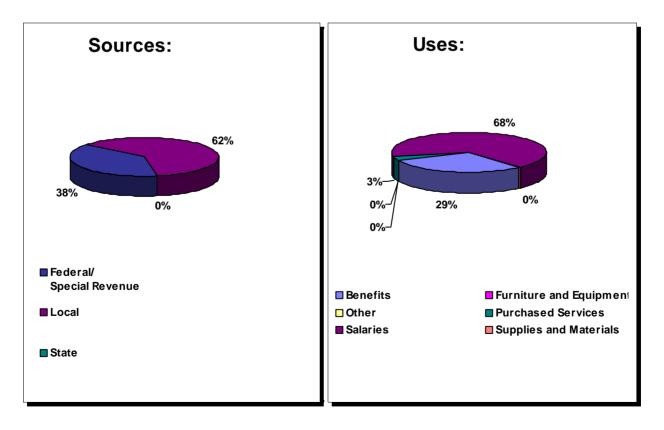
**Description:** The Elementary Curriculum department supports K-5 curriculum in the areas of mathematics, science, and social studies at all schools. Our goal is to provide high quality, evidence-based, and standards-aligned guaranteed viable curriculum and curricular resources paired with professional development support for classroom teachers that will result in academic growth for all students.

#### **BUDGET ACCOUNTABILITY:** Pa Thao Director, Elementary Education

# CHARLOTTE-MECKLENBURG BOARD OF EDUCATION **ELEMENTARY CURRICULUM**

Expenditures	FY 2023-24 Proposed Budget	FY 2022-23 Adopted Budget	FY 2021-22 Actual Expenditures	FY 2020-21 Actual Expenditures
Salaries	862,522	832,801	1,129,644	1,012,839
Benefits	374,367	347,580	424,518	382,375
Purchased Services	41,877	22,577	30,465	7,894
Supplies and Materials	5,993	20,976	1,970	3,406
Furniture and Equipment	-	-	-	-
Other	-	-	-	-
	\$ 1,284,759	\$ 1,223,934	\$ 1,586,597	\$ 1,406,514

Note: Due to departmental realignments, the 2022-23 Adopted Budget and historical expenditures may differ from prior presentations.



## **K-12 LITERACY**

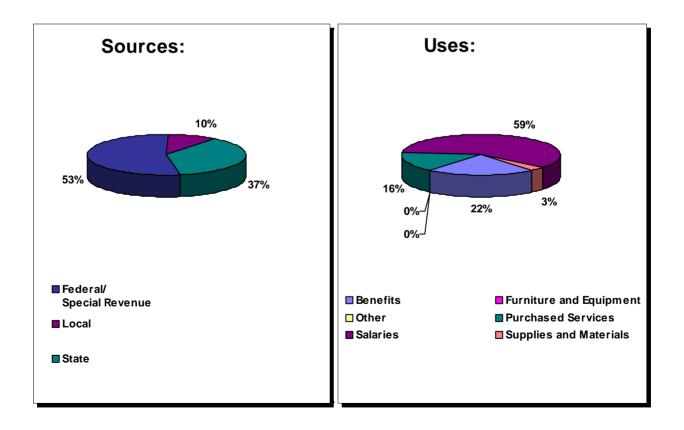
**Description:** The K-12 Literacy department supports K-12 curriculum in the area of literacy at all schools. Our goal is to provide a high quality, evidence-based, and standards-aligned guaranteed viable ELA curriculum with professional development support for classroom teachers that will result in academic growth for all students. This team also ensures adherence to NCDPI and CMS policy and regulations, such as the Read to Achieve law. This department also includes the Extended Day/Summer School programs which supports CMS Expanded Learning opportunities. Funding is allocated proportionally to all schools to use in order to support student learning through tutoring and skill development before, during, or after school, as well as through summer learning experiences.

### **BUDGET ACCOUNTABILITY:**

Pa Thao Director, Elementary Education

Expenditures	FY 2023-24 Proposed Budget	FY 2022-23 Adopted Budget	FY 2021-22 Actual Expenditures	FY 2020-21 Actual Expenditures
Salaries	4,008,926	4,046,285	3,096,731	4,123,514
Benefits	1,498,539	1,409,569	888,298	1,371,664
Purchased Services	1,050,612	5,799,581	8,214,304	397,656
Supplies and Materials	207,486	212,151	9,523	1,976,945
Furniture and Equipment	-	-	-	-
Other	-	-	-	-
	\$ 6,765,563	\$ 11,467,586	\$ 12,208,857	\$ 7,869,779

Note: Due to departmental realignments, the 2022-23 Adopted Budget and historical expenditures may differ from prior presentations.



## CHARLOTTE-MECKLENBURG BOARD OF EDUCATION NORTH CAROLINA PRE-K PROGRAM

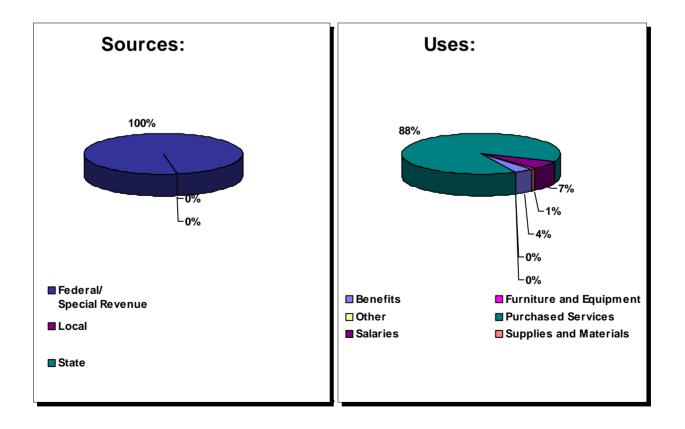
**Description:** The Charlotte-Mecklenburg Schools serve as the contract administrator for the Mecklenburg County North Carolina Pre-Kindergarten Program. NCPre-K is comparable to the CMS Bright Beginnings Program but revenue is generated by identifying and serving students in some CMS schools and in high quality, community Child Development centers. Smart Start of Mecklenburg County and CMS co-lead the program and apply for funding from the Division of Child Development and Early Education. Smart Start of Mecklenburg County and CMS contribute to the cost of the program. Eligibility is based on family size and income and placement priority is given to children who have had no or limited experience in high quality early care and education. The NC Pre-K program is designed to ensure that students enter kindergarten with the skills necessary to succeed. Four-year-old children are selected for participation through a screening process that identifies children's educational needs. Students with the greatest educational need are placed first. Children who are eligible and become a part of this program enter kindergarten with the necessary skills to be successful. The program's critical components include a research based, child-centered curriculum with a strong language development and early literacy focus that provides the foundation requisite for reading success and family engagement and education.

**BUDGET ACCOUNTABILITY:** Teresa Beam Executive Director, Pre-Kindergarten Services

# CHARLOTTE-MECKLENBURG BOARD OF EDUCATION NORTH CAROLINA PRE-K PROGRAM

Expenditures	FY 2023-24 Proposed Budget	FY 2022-23 Adopted Budget	FY 2021-22 Actual Expenditures	FY 2020-21 Actual Expenditures
Salaries	1,220,240	1,154,772	1,192,203	1,494,867
Benefits	655,121	609,278	464,050	561,134
Purchased Services	14,824,917	14,709,438	12,582,700	12,702,693
Supplies and Materials	150,141	140,141	547,627	722,825
Furniture and Equipment	-	-	-	-
Other	-	-	-	-
	\$ 16,850,419	\$ 16,613,629	\$ 14,786,579	\$ 15,481,518

Note: Due to departmental realignments, the 2022-23 Adopted Budget and historical expenditures may differ from prior presentations.



Department and Program Information

.

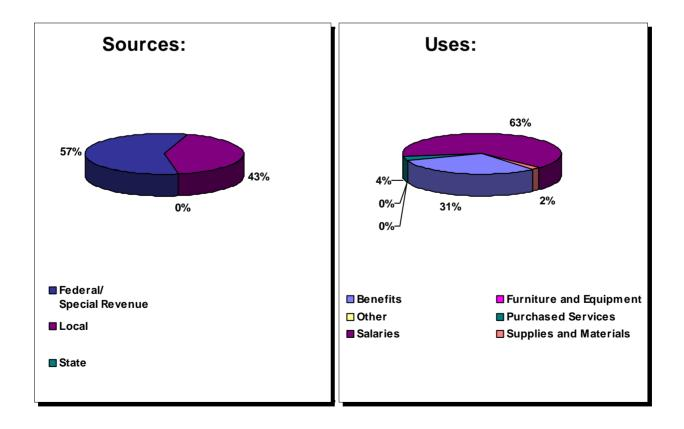
### **BRIGHT BEGINNINGS PRE-K PROGRAM**

**Description:** Bright Beginnings is a Pre-Kindergarten program designed to ensure that students enter kindergarten with the skills necessary to succeed. Four-year-old children are selected for participation through a screening process that identifies children's educational needs. Students with the greatest educational need are placed first. The program's critical components include a research based, child-centered curriculum with a strong language development and early literacy focus that provides the foundation requisite for reading success and family engagement and education.

**BUDGET ACCOUNTABILITY:** Teresa Beam Executive Director, Pre-Kindergarten Services

# CHARLOTTE-MECKLENBURG BOARD OF EDUCATION BRIGHT BEGINNINGS PRE-K PROGRAM

Expenditures	FY 2023-24 Proposed Budget	FY 2022-23 Adopted Budget	FY 2021-22 Actual Expenditures	FY 2020-21 Actual Expenditures
Salaries	21,783,601	19,187,349	17,415,622	16,049,532
Benefits	10,376,391	8,903,700	7,649,101	6,802,149
Purchased Services	1,232,174	1,272,174	4,196,137	1,433,872
Supplies and Materials	541,113	541,113	605,926	630,793
Furniture and Equipment	-	-	-	-
Other	-	-	-	-
	\$ 33,933,279	\$ 29,904,336	\$ 29,866,786	\$ 24,916,346



### **LEARNING AND TEACHING 6 - 12**

**Description:** Learning and Teaching 6-12 supports middle school and high school academics and professional development. Our goal is to provide a high quality, evidence-based, and standards-aligned guaranteed viable curriculum paired with professional development support for classroom teachers that will result in academic growth for all students.

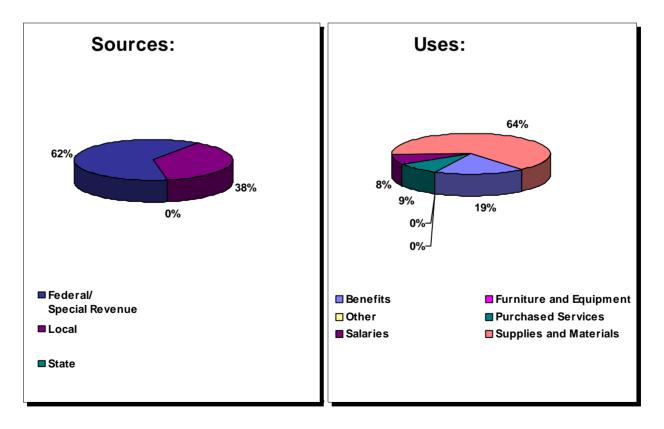
### **BUDGET ACCOUNTABILITY:**

Tara Lynn Sullivan Assistant Superintendent, Learning and Teaching Services

# CHARLOTTE-MECKLENBURG BOARD OF EDUCATION LEARNING AND TEACHING 6-12

Expenditures	FY 2023-24 Proposed Budget	FY 2022-23 Adopted Budget	FY 2021-22 Actual Expenditures	FY 2020-21 Actual Expenditures
Salaries	97,080	47,126	205,937	201,335
Benefits	228,943	216,125	77,253	71,411
Purchased Services	113,550	120,133	41,524	866,363
Supplies and Materials	797,795	26,562	10,725	9,330
Furniture and Equipment	-	-	-	-
Other	-	-	-	-
	\$ 1,237,368	\$ 409,946	\$ 335,438	\$ 1,148,439

Note: Due to departmental realignments, the 2022-23 Adopted Budget and historical expenditures may differ from prior presentations.



## SECONDARY CURRICULUM

**Description:** The Secondary Curriculum Team is made up of 1 director, 1 administrative assistant, and 12 specialists that serve 6-12 grade students and their teachers and leaders in the following areas: Math, English Language Arts, World Languages, Global Studies, Science, Social Studies, JROTC, and Driver's Ed. This team is responsible for the support and leadership of core actions, content knowledge and standards, and professional learning for over 75 schools within the district.

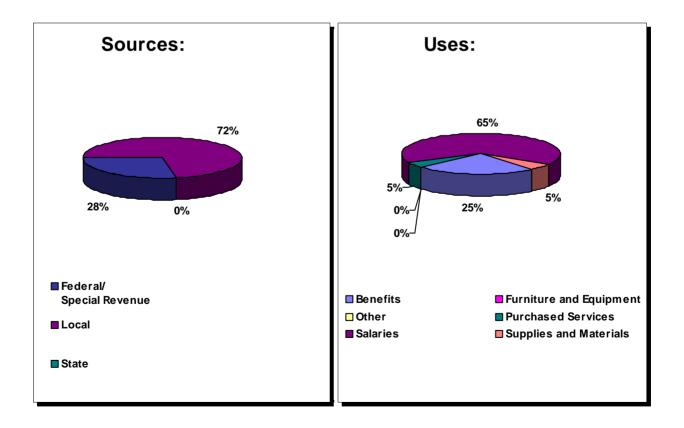
### **BUDGET ACCOUNTABILITY:**

Jennifer Clark Director, Secondary Curriculum

# CHARLOTTE-MECKLENBURG BOARD OF EDUCATION SECONDARY CURRICULUM

Expenditures	FY 2023-24 Proposed Budget	FY 2022-23 Adopted Budget	FY 2021-22 Actual Expenditures	FY 2020-21 Actual Expenditures
Salaries	2,414,045	2,446,748	2,052,412	1,517,321
Benefits	915,012	873,775	793,051	541,837
Purchased Services	172,064	646,946	732,092	41,659
Supplies and Materials	192,203	215,965	(293,736)	142,341
Furniture and Equipment	-	-	-	-
Other	-	-	-	-
	\$ 3,693,324	\$ 4,183,434	\$ 3,283,819	\$ 2,243,158

Note: Due to departmental realignments, the 2022-23 Adopted Budget and historical expenditures may differ from prior presentations.



## CHARLOTTE-MECKLENBURG BOARD OF EDUCATION ADVANCED STUDIES

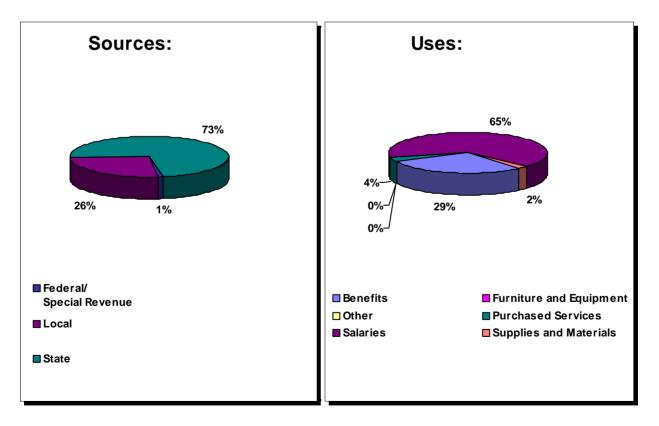
**Description**: The Advanced Studies department serves CMS students K-12. The Advanced Studies department supports programs such as the Elementary Talent Development Catalyst Program, the Learning Immersion and Talent Development Magnet Programs, Horizons Program, Advancement Via Individual Determination (AVID), Middle School/High School Honors courses, High School Advanced Placement Programs, Cambridge Programs, Dual Enrollment Programs, and secondary Virtual Learning opportunities. The Advanced Studies department also supports Spectrum of the Arts, Mathapalooza, Chess, Governor's School, World Language High Fliers, and other initiatives that meet specific needs and interests of CMS students.

**BUDGET ACCOUNTABILITY:** Nakia Gamble Executive Director, Learning and Teaching

## CHARLOTTE-MECKLENBURG BOARD OF EDUCATION **ADVANCED STUDIES**

Expenditures	FY 2023-24 Proposed Budget	FY 2022-23 Adopted Budget	FY 2021-22 Actual Expenditures	FY 2020-21 Actual Expenditures
Salaries	7,865,236	7,573,922	8,256,019	9,808,648
Benefits	3,487,046	3,183,146	2,819,745	2,783,660
Purchased Services	498,814	440,474	770,420	485,005
Supplies and Materials	261,460	757,345	959,049	1,848,207
Furniture and Equipment	-	-	-	-
Other	-	-	-	-
	\$ 12,112,556	\$ 11,954,887	\$ 12,805,233	\$ 14,925,520

Note: Due to departmental realignments, the 2022-23 Adopted Budget and historical expenditures may differ from prior presentations.



## VIRTUAL LEARNING AND MEDIA SERVICES

**Description:** The Virtual Learning Media Services department supports the work and learning across the district, K-12. It builds the capacity of Media Coordinators and other Media Staff through effective PD that aligns with the district instructional goals, so that Media Staff are able not only to develop the literacy, informational literacy, research and technology skills that are embodied in our program, but also support the acquisition of content standards. The department also works to foster equitable learning conditions and resources across district libraries through the support of schools with designing and upholding Collection Development/Management Plans, and working to ensure that diverse, relevant, engaging texts, physical and digital, are constantly available to students. Vigorous efforts are made to incent reading, and students are provided with a 21st Century learning environment in the media center program. The department collaborates with other Academics departments in the provisioning of digital texts to support learning across the district.

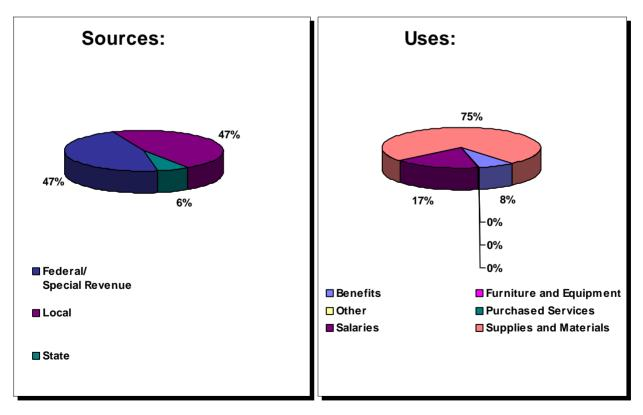
### **BUDGET ACCOUNTABILITY:**

Kimberly Ray Director, Virtual Learning And Media Services

# CHARLOTTE-MECKLENBURG BOARD OF EDUCATION VIRTUAL LEARNING AND MEDIA SERVICES

Expenditures	FY 2023-24 Proposed Budget	FY 2022-23 Adopted Budget	FY 2021-22 Actual Expenditures	FY 2020-21 Actual Expenditures
Salaries	364,842	354,344	1,066,537	1,051,559
Benefits	163,626	151,558	340,993	336,400
Purchased Services	6,510	6,510	105,288	110,229
Supplies and Materials	1,614,570	614,570	489,190	5,470,039
Furniture and Equipment	-	-	-	-
Other	-	-	-	-
	\$ 2,149,548	\$ 1,126,982	\$ 2,002,009	\$ 6,968,228

Note: Due to departmental realignments, the 2022-23 Adopted Budget and historical expenditures may differ from prior presentations.



## **DRIVERS EDUCATION**

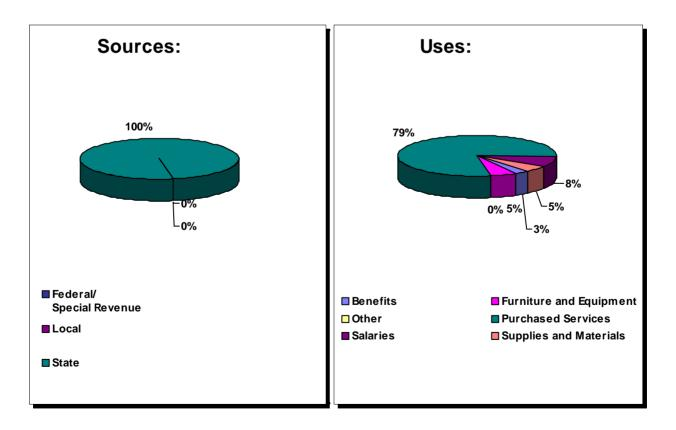
**Description**: Provides funding for the expenses associated with classroom learning/teaching theories and practical in car driving skills for all eligible students in Mecklenburg County in the safe operation of motor vehicles.

#### **BUDGET ACCOUNTABILITY:** Connie Sessoms Driver Education Specialist

## CHARLOTTE-MECKLENBURG BOARD OF EDUCATION **DRIVERS EDUCATION**

Expenditures	FY 2023-24 Proposed Budget	FY 2022-23 Adopted Budget	FY 2021-22 Actual Expenditures	FY 2020-21 Actual Expenditures
Salaries	326,214	316,713	242,042	100,546
Benefits	119,006	110,320	80,272	35,630
Purchased Services	3,070,535	2,577,139	2,587,499	2,479,338
Supplies and Materials	181,782	181,782	136,262	104,813
Furniture and Equipment	211,661	211,661	-	359,897
Other	-	-	-	-
	\$ 3,909,198	\$ 3,397,615	\$ 3,046,076	\$ 3,080,225

Note: Due to departmental realignments, the 2022-23 Adopted Budget and historical expenditures may differ from prior presentations.



## **FINE ARTS**

**Description**: The Fine Arts mission is to provide a comprehensive K-12 arts education program for each of the arts disciplines (dance, digital media arts, music, theatre arts, and visual arts) through arts instruction, arts exposure, and arts integration.

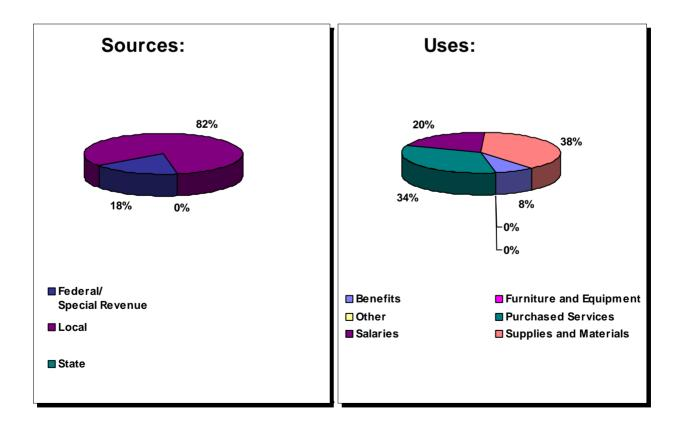
### **BUDGET ACCOUNTABILITY:**

Erin Shoemaker Assistant Superintendent, Fine Arts Education

# CHARLOTTE-MECKLENBURG BOARD OF EDUCATION FINE ARTS

Expenditures	FY 2023-24 Proposed Budget	FY 2022-23 Adopted Budget	FY 2021-22 Actual Expenditures	FY 2020-21 Actual Expenditures
Salaries	322,919	294,574	378,375	485,518
Benefits	127,192	111,793	134,218	163,621
Purchased Services	529,832	528,369	611,669	365,884
Supplies and Materials	598,810	641,207	1,271,027	1,145,864
Furniture and Equipment	-	-	16,611	30,469
Other	-	-	-	-
	\$ 1,578,753	\$ 1,575,943	\$ 2,411,900	\$ 2,191,357

Note: Due to departmental realignments, the 2022-23 Adopted Budget and historical expenditures may differ from prior presentations.



## LEARNING COMMUNITIES

**Description**: Our district has nine learning communities each led by a learning community superintendent. Schools in the learning communities are aligned to increase instructional leadership support evenly throughout the district. The structure of the Charlotte-Mecklenburg Schools learning communities is intended to better support high schools and schools that feed into them. Organizing our learning communities in this way allows many of our students to be in the same learning community from kindergarten until graduation from high school. Such stability helps students to achieve at high levels and graduate on time. The learning communities are: North, South, East, West, Central , Northeast, Northwest, Southeast and Southwest. These learning communities are based on a district-wide commitment to three key beliefs:

1. Schools are the unit of academic transformation and achievement for our students.

2. Every CMS employee and every functional area is crucial to maximize service to our schools.

3. Academic achievement for our students, and improving organizational effectiveness will strengthen service delivery to schools.

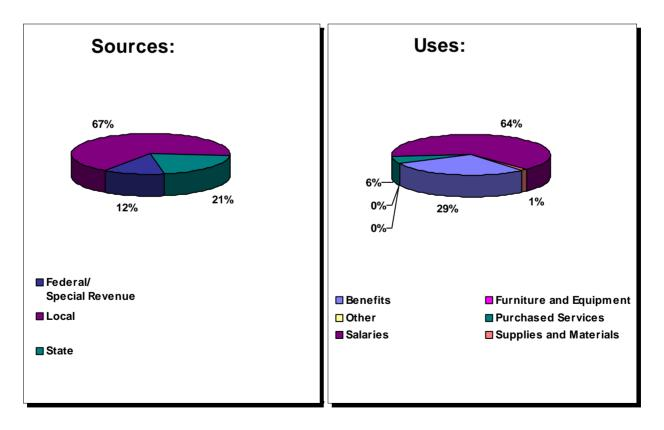
### BUDGET ACCOUNTABILITY:

Learning Community Superintendents

# CHARLOTTE-MECKLENBURG BOARD OF EDUCATION LEARNING COMMUNITIES

Expenditures	FY 2023-24 Proposed Budget	FY 2022-23 Adopted Budget	FY 2021-22 Actual Expenditures	FY 2020-21 Actual Expenditures
Salaries	5,610,818	5,492,209	4,690,070	4,296,424
Benefits	2,530,671	2,411,220	1,710,344	1,500,791
Purchased Services	509,045	556,843	460,479	444,838
Supplies and Materials	125,066	11,673	143,072	203,189
Furniture and Equipment	-	-	-	-
Other	-	-	-	-
	\$ 8,775,600	\$ 8,471,945	\$ 7,003,965	\$ 6,445,242

Note: Due to departmental realignments, the 2022-23 Adopted Budget and historical expenditures may differ from prior presentations.



### **FEDERAL PROGRAMS**

**Description**: The Federal Programs Department provides extensive support to district leadership and schools on coordination of federal funds to support student academic achievement, school turn-around efforts and teacher and leadership development. Department staff support program implementation, budget and compliance with all applicable laws and regulations.

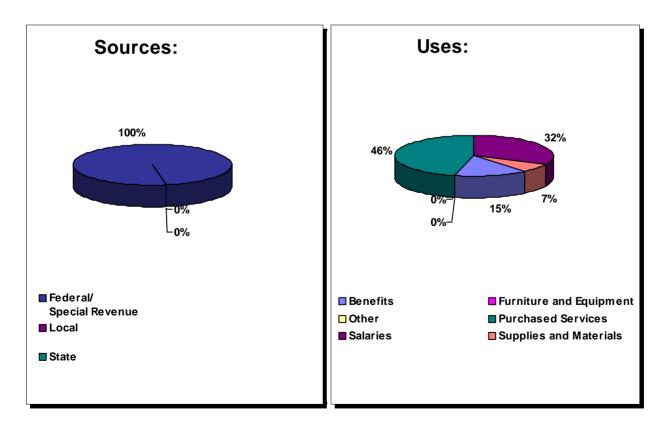
### **BUDGET ACCOUNTABILITY:**

Katie Sunseri Executive Director, Federal Programs

## CHARLOTTE-MECKLENBURG BOARD OF EDUCATION **FEDERAL PROGRAMS**

Expenditures	FY 2023-24 Proposed Budget	FY 2022-23 Adopted Budget	FY 2021-22 Actual Expenditures	FY 2020-21 Actual Expenditures
Salaries	55,800,854	53,763,315	47,043,794	16,894,978
Benefits	26,447,346	26,207,408	11,444,092	6,099,144
Purchased Services	80,231,229	118,210,516	38,682,383	4,197,753
Supplies and Materials	12,356,250	18,558,752	3,356,147	4,435,150
Furniture and Equipment	-	-	54,961	18,242
Other	-	-	-	-
	\$ 174,835,678	\$ 216,739,992	\$ 100,581,378	\$ 31,645,266

Note: Due to departmental realignments, the 2022-23 Adopted Budget and historical expenditures may differ from prior presentations.



## **EXCEPTIONAL CHILDREN SERVICES**

**Description**: Programs for Exceptional Children serves students with disabilities from ages 3-22. Federal, state and local funds provide for the development of special education programs and services in accordance with the Individuals with Disabilities Education Act (IDEA) to locate, identify and evaluate all children with disabilities to ensure each child with a disability receives a free appropriate public education to meet their unique needs and prepare them for further education, employment and independent living. Funds are also utilized to provide communication to schools and the community regarding eligibility for services, the continuum of services and dispute resolution rights. Exceptional Children services also address operational issues, and provide professional development opportunities to teachers/administrators.

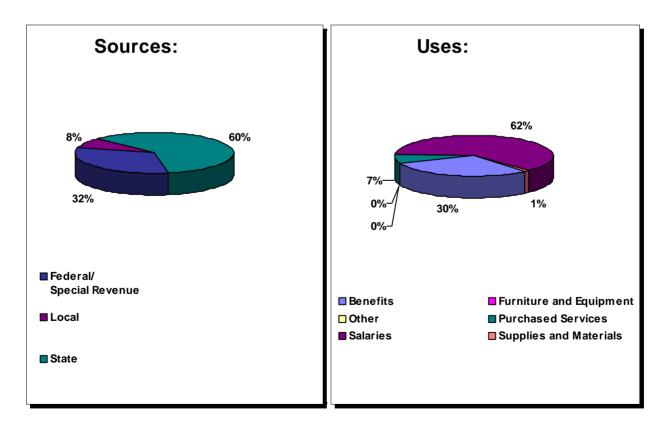
### **BUDGET ACCOUNTABILITY:**

Kimberly Morris Director, Exceptional Children Administrative Services

# CHARLOTTE-MECKLENBURG BOARD OF EDUCATION **EXCEPTIONAL CHILDREN SERVICES**

Expenditures	FY 2023-24 Proposed Budget	FY 2022-23 Adopted Budget	FY 2021-22 Actual Expenditures	FY 2020-21 Actual Expenditures
Salaries	108,469,932	115,904,882	93,783,287	89,689,010
Benefits	53,279,853	53,816,668	38,283,065	35,839,843
Purchased Services	11,842,175	27,301,030	11,242,564	7,276,166
Supplies and Materials	1,738,793	2,288,216	2,134,532	1,887,175
Furniture and Equipment	-	-	7,746	58,019
Other	-	-	-	-
	\$ 175,330,752	\$ 199,310,796	\$ 145,451,195	\$ 134,750,212

Note: Due to departmental realignments, the 2022-23 Adopted Budget and historical expenditures may differ from prior presentations.



### STUDENT SERVICES/STUDENT WELLNESS & ACADEMIC SUPPORT

**Description:** The Division of Student Services provides leadership in the design, planning and implementation of all strategies for the following departments: Exceptional Children, Multilingual Learner Services, Section 504/Hospital Homebound and the Office of Student Wellness and Academic Support (SWAS). There is ongoing effort to increase student access to school social workers, and psychologists, and counselors as well as to maintain services for special atrisk populations including youth in foster care and students with substance use needs. The division also supports alternative programs at Turning Point Academy, monitors accountability standards related to state and federal guidelines and allocates resources to support schools and students.

## BUDGET ACCOUNTABILITY:

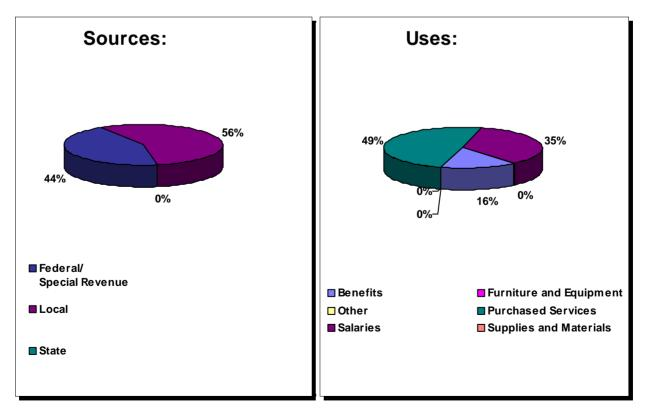
Cotrane Penn Executive Director, Student Services

Note: Changes listed are not intended to agree exactly to variance between budgets.

## CHARLOTTE-MECKLENBURG BOARD OF EDUCATION STUDENT SERVICES/ STUDENT WELLNESS & ACADEMIC SUPPORT

Expenditures	FY 2023-24 Proposed Budget	FY 2022-23 Adopted Budget	FY 2021-22 Actual Expenditures	FY 2020-21 Actual Expenditures
Salaries	6,042,467	14,404,618	7,308,693	4,558,681
Benefits	2,706,071	5,690,862	2,821,210	1,456,821
Purchased Services	9,434,132	9,334,898	8,391,884	8,171,198
Supplies and Materials	2,108,540	4,447,859	710,512	751,963
Furniture and Equipment	-	60,000	-	-
Other	-	-	-	-
	\$ 20,291,210	\$ 33,938,237	\$ 19,232,299	\$ 14,938,664

Note: Due to departmental realignments, the 2022-23 Adopted Budget and historical expenditures may differ from prior presentations.



## **MULTILINGUAL LEARNER SERVICES**

**Description**: The Multilingual Learner (ML) Services department utilizes state, local, and federal funding to deliver specialized services, programs and resources to meet the individual needs of linguistically and culturally diverse students by providing equitable opportunities and advocating for every English learner in every school. The ML Services department empowers all multilingual learners to be globally engaged by meeting their linguistic and academic needs within their socio-cultural contexts. We provide high-quality, rigorous, and engaging instructional supports through research/evidence-based practices. We collaborate with all stakeholders to ensure equitable access that impacts achievement and opportunity gaps, so multilingual learners graduate college and career-ready.

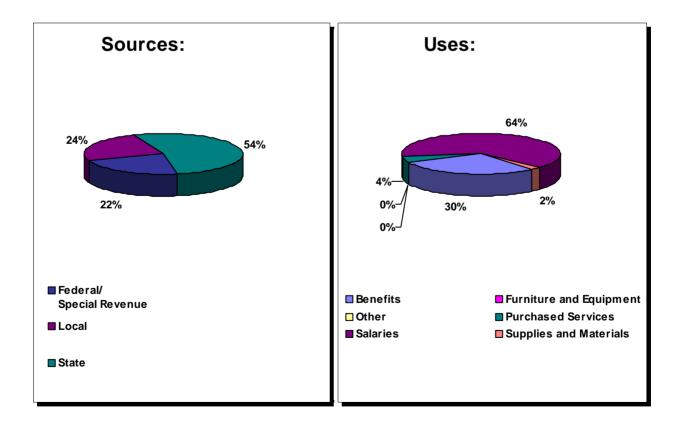
### **BUDGET ACCOUNTABILITY:**

Charlotte Nadja Trez Executive Director, Learning and Language Acquisition

# CHARLOTTE-MECKLENBURG BOARD OF EDUCATION **MUTILINGUAL LEARNER SERVICES**

Expenditures	FY 2023-24 Proposed Budget	FY 2022-23 Adopted Budget	FY 2021-22 Actual Expenditures	FY 2020-21 Actual Expenditures
Salaries	31,883,923	28,991,186	27,376,145	33,500,239
Benefits	14,728,405	12,352,300	9,758,815	10,245,417
Purchased Services	2,216,237	2,681,631	1,520,316	2,432,723
Supplies and Materials	1,054,562	1,900,020	4,371,482	1,399,012
Furniture and Equipment	-	-	-	7,172
Other	-	-	-	-
	\$ 49,883,126	\$ 45,925,137	\$ 43,026,758	\$ 47,584,563

Note: Due to departmental realignments, the 2022-23 Adopted Budget and historical expenditures may differ from prior presentations.



## ATHLETICS, HEALTH AND PHYSICAL EDUCATION

**Description**: The Charlotte Mecklenburg Schools Department of Athletics has evolved over the years and continues to serve as a major ascendancy on student achievement, social well-being and physical health. There are currently 3 staff members who serve the athletic departments of 47 Middle Schools, 19 High School. There are three schools (Olympic Relief, Ardery Kell Relief and the new Waddell High School) are currently scheduled for construction, which will also affect various components of athletics. In addition to athletics, this department is responsible for district wide programming for the Health and Physical Education Department, Drivers Education Department, and the planning and execution of Graduation ceremonies for 32 High Schools. This includes Mid-Year Graduation, End of Year Graduation and Summer Graduation. Our department consists of a Director of Athletics, an Assistant Director of Athletics, a Physical Education Specialist, two Physical Education Resource Teachers, a Drivers Education Director, and a Part-Time Senior Administrative Secretary.

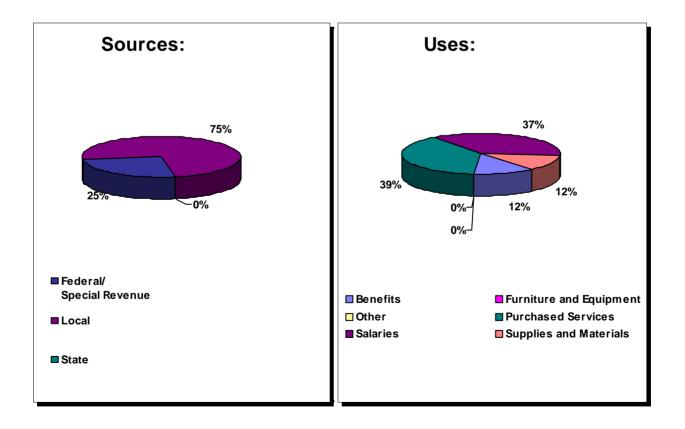
### **BUDGET ACCOUNTABILITY:** Erica Turner Director of Athletics

Note: Changes listed are not intended to agree exactly to variance between budgets.

# CHARLOTTE-MECKLENBURG BOARD OF EDUCATION ATHLETICS, HEALTH & PHYSICAL EDUCATION

Expenditures	FY 2023-24 Proposed Budget	FY 2022-23 Adopted Budget	FY 2021-22 Actual Expenditures	FY 2020-21 Actual Expenditures
Salaries	2,660,884	2,568,137	2,877,604	2,242,414
Benefits	899,350	827,259	893,518	668,957
Purchased Services	2,808,340	3,143,340	3,172,221	1,549,184
Supplies and Materials	899,955	388,276	557,834	2,912,211
Furniture and Equipment	-	-	-	4,840
Other	-	-	-	-
	\$ 7,268,529	\$ 6,927,012	\$ 7,501,177	\$ 7,377,605

Note: Due to departmental realignments, the 2022-23 Adopted Budget and historical expenditures may differ from prior presentations.



## STUDENT DISCIPLINE AND BEHAVIOR SUPPORT

**Description:** The mission of the Student Discipline and Behavior Support Department is to develop a foundation for academic success by providing preventative and responsive behavioral support for all stakeholders. In addition, the department provides services and strategies to impact student achievement by cultivating positive relationships and inclusive environments through student-centered approaches that produce self-efficacy in behavioral education and practices.

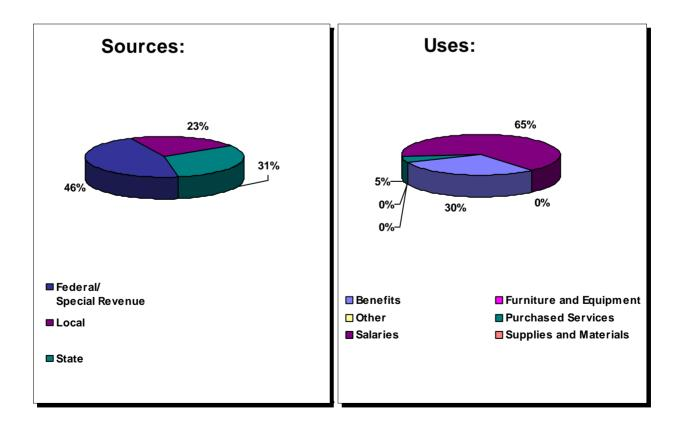
### BUDGET ACCOUNTABILITY:

Lisa Barnes Executive Director of Student Discipline And Behavior Support

# CHARLOTTE-MECKLENBURG BOARD OF EDUCATION STUDENT DISCIPLINE AND BEHAVIOR SUPPORT

Expenditures	FY 2023-24 Proposed Budget	FY 2022-23 Adopted Budget	FY 2021-22 Actual Expenditures	FY 2020-21 Actual Expenditures
Salaries	3,271,613	3,847,163	2,448,735	1,573,710
Benefits	1,489,000	1,695,029	949,415	677,486
Purchased Services	268,559	848,393	392,103	211,460
Supplies and Materials	135	135	27,893	10,065
Furniture and Equipment	-	-	-	-
Other	-	-	-	-
	\$ 5,029,307	\$ 6,390,720	\$ 3,818,146	\$ 2,472,721

Note: Due to departmental realignments, the 2022-23 Adopted Budget and historical expenditures may differ from prior presentations.



#### ACCOUNTABILITY SERVICES

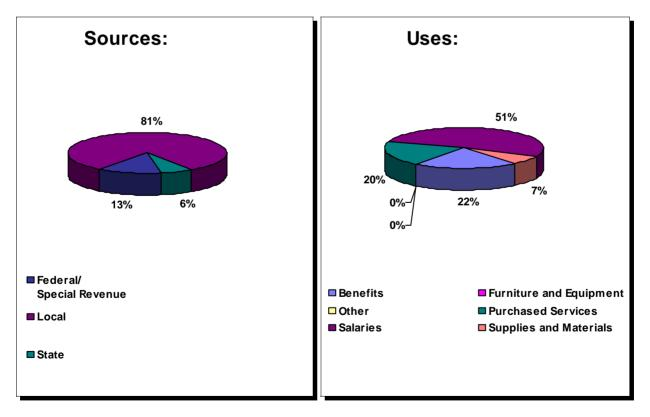
**Description:** The Office of Accountability manages Federal and State Assessments, Research, Evaluation & Analytics, Data Use for School Improvement, Data Quality and Program Evaluation coordination in CMS. The department provides information to improve organizational and instructional practices, including development and implementation of assessment programs, as well as data collection, analysis and reporting of National, State, Local and School accountability programs, and the evaluation of programs and initiatives within CMS. The Office develops and oversees a district-wide data portal for teachers and administrators to assist in making timely and relevant data available to inform instructional and managerial decisions. Staff from the office work directly with teachers and school administrators to access, make meaning of and act on data to maximize student and school performance.

#### **BUDGET ACCOUNTABILITY:** Frank D. Barnes Chief Accountability Officer

## CHARLOTTE-MECKLENBURG BOARD OF EDUCATION ACCOUNTABILITY SERVICES

Expenditures	FY 2023-24 Proposed Budget	FY 2022-23 Adopted Budget	FY 2021-22 Actual Expenditures	FY 2020-21 Actual Expenditures
Salaries	3,133,091	3,376,028	2,419,376	2,568,036
Benefits	1,309,301	1,362,874	914,561	915,636
Purchased Services	1,196,246	1,699,592	1,398,651	1,279,647
Supplies and Materials	445,751	3,312,662	840,472	591,629
Furniture and Equipment	-	-	-	-
Other	-	-	-	-
	\$ 6,084,389	\$ 9,751,156	\$ 5,573,059	\$ 5,354,947

Note: Due to departmental realignments, the 2022-23 Adopted and historical expenditures may differ from prior presentations.



CHARLOTTE-MECKLENBURG BOARD OF EDUCATION

#### CAREER AND TECHNICAL EDUCATION

**Description**: CTE pathways cover a blend of early career discovery and skill development through hands-on courses. Discover your interests, unleash your talents, and soar into your future with a clear and bright direction. CMS offers 19 pathways in CTE to help equip students with the 21st century skills needed for a global economy.

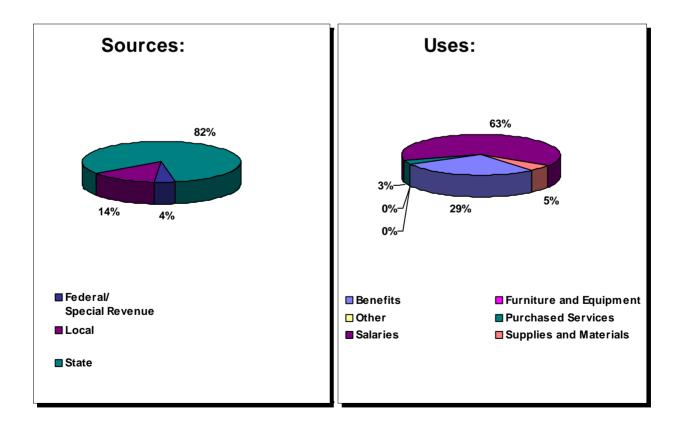
#### **BUDGET ACCOUNTABILITY:**

Ashlee Campbell Director, Career Technical Education

## CHARLOTTE-MECKLENBURG BOARD OF EDUCATION CAREER AND TECHNICAL EDUCATION

Expenditures	FY 2023-24 Proposed Budget	FY 2022-23 Adopted Budget	FY 2021-22 Actual Expenditures	FY 2020-21 Actual Expenditures
Salaries	44,434,258	43,494,049	35,913,139	36,393,438
Benefits	20,133,064	18,827,926	14,372,067	13,867,915
Purchased Services	2,328,320	2,389,019	2,362,003	1,730,117
Supplies and Materials	3,380,961	3,397,604	6,311,464	3,238,347
Furniture and Equipment	-	-	53,846	5,473
Other	-	-	-	-
	\$ 70,276,602	\$ 68,108,598	\$ 59,012,519	\$ 55,235,291

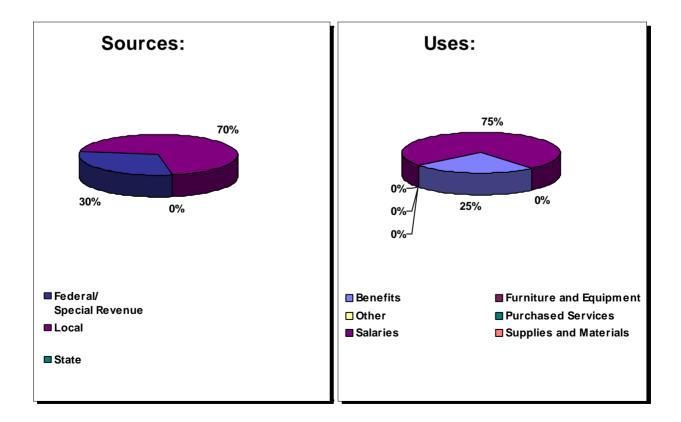
Note: Due to departmental realignments, the 2022-23 Adopted Budget and historical expenditures may differ from prior presentations.



## CHARLOTTE-MECKLENBURG BOARD OF EDUCATION ROTC PROGRAM

Expenditures	FY 2023-24 Proposed Budget	FY 2022-23 Adopted Budget	FY 2020-21 Actual Expenditures	
Salaries	4,595,189	4,569,829	4,473,694	4,442,277
Benefits	1,572,032	1,479,284	,284 1,525,606 1	
Purchased Services	-	-	-	-
Supplies and Materials	-	-	-	-
Furniture and Equipment	-	-	-	-
Other	-	-	-	-
	\$ 6,167,221	\$ 6,049,113	\$ 5,999,301	\$ 5,914,500

Note: Due to departmental realignments, the 2022-23 Adopted Budget and historical expenditures may differ from prior presentations.

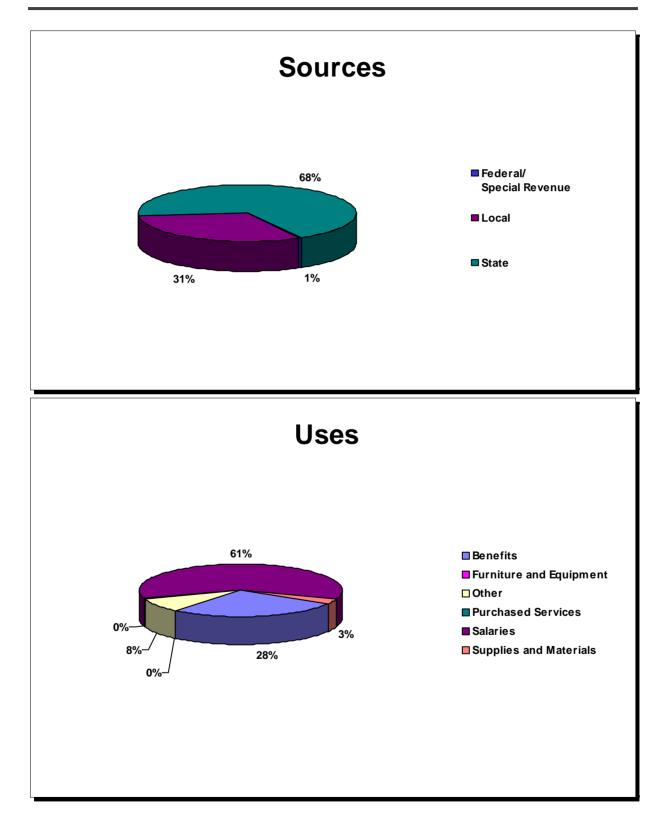


## Schools



Expenditures	FY 2023-24 Proposed Budget	FY 2022-23 Adopted Budget	FY 2021-22 Actual Expenditures	FY 2020-21 Actual Expenditures
Salaries	641,481,418	613,466,344	586,917,066	545,361,247
Benefits	293,718,588	270,260,561	229,682,560	213,971,516
Purchased Services	4,746,324	4,245,496	33,660,364	36,611,465
Supplies and Materials	32,246,409	19,494,844	29,597,532	36,203,699
Furniture and Equipment	301,430	301,430	398,942	855,002
Other	89,178,868	82,364,404	76,710,910	73,783,775
	\$ 1,061,673,037	\$ 990,133,079	\$ 956,967,374	\$ 906,786,704

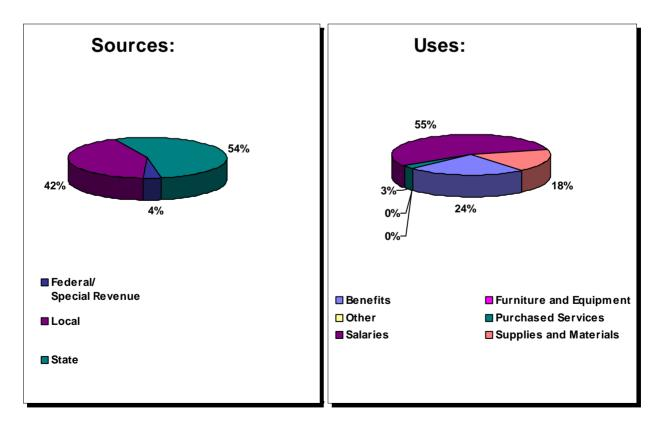
## CHARLOTTE-MECKLENBURG BOARD OF EDUCATION SCHOOLS: SOURCES AND USES



#### CHARLOTTE-MECKLENBURG BOARD OF EDUCATION SCHOOL ADMINISTRATION SUPPORT SERVICES (Principals, Assistant Principals, Clerical)

Expenditures	FY 2023-24 Proposed Budget	FY 2022-23 Adopted Budget	FY 2021-22 Actual Expenditures	FY 2020-21 Actual Expenditures
Salaries	98,288,739	90,628,948	106,705,152	91,567,113
Benefits	42,993,345	38,394,916	41,395,349	33,756,986
Purchased Services	4,746,324	4,245,496	33,590,464	36,510,491
Supplies and Materials	32,246,409	19,494,844	28,543,723	36,115,407
Furniture and Equipment	301,430	301,430	290,552	855,002
Other	-	-	-	-
	\$ 178,576,247	\$ 153,065,634	\$ 210,525,240	\$ 198,804,999

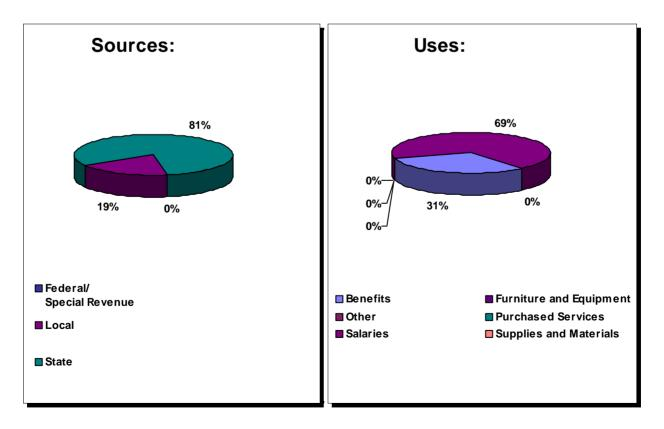
Note: Due to departmental realignments, the 2022-23 Adopted Budget and historical expenditures may differ from prior presentations.



## CHARLOTTE-MECKLENBURG BOARD OF EDUCATION CLASSROOM TEACHERS

Expenditures	FY 2023-24 Proposed Budget	FY 2022-23 Adopted Budget	FY 2021-22 Actual Expenditures	FY 2020-21 Actual Expenditures
Salaries	458,861,422	443,117,274	415,933,306	393,506,815
Benefits	209,063,586	193,194,240	161,172,018	154,747,814
Purchased Services	-	-	1,003,867	85,779
Supplies and Materials	-	-	1,307,119	50,609
Furniture and Equipment	-	-	111,793	-
Other	-	-	-	-
	\$ 667,925,008	\$ 636,311,514	\$ 579,528,103	\$ 548,391,018

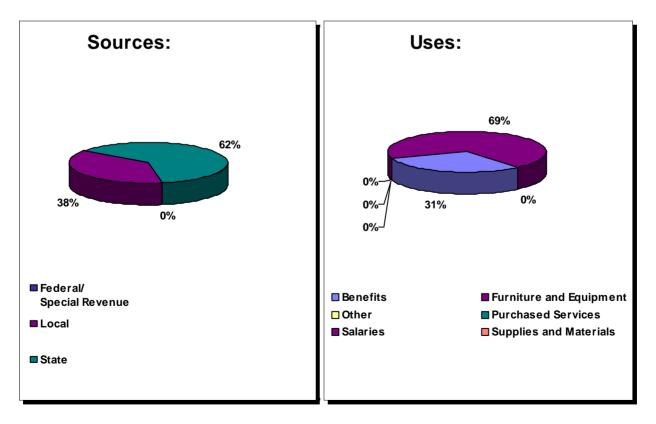
Note: Due to departmental realignments, the 2022-23 Adopted and historical expenditures may differ from prior presentations.



#### CHARLOTTE-MECKLENBURG BOARD OF EDUCATION SUPPORT POSITIONS (Media Specialist, Social Worker, Counselor, Psychologist)

Expenditures	FY 2023-24 Proposed Budget	FY 2022-23 Adopted Budget	FY 2021-22 Actual Expenditures	FY 2020-21 Actual Expenditures
Salaries	57,850,514	54,449,654	46,167,518	42,670,394
Benefits	25,909,798	23,454,148	18,205,953	16,863,978
Purchased Services	-	-	(934,426)	8,485
Supplies and Materials	-	-	(253,309)	37,682
Furniture and Equipment	-	-	(3,402)	-
Other	-	-	-	-
	\$ 83,760,312	\$ 77,903,802	\$ 63,182,332	\$ 59,580,540

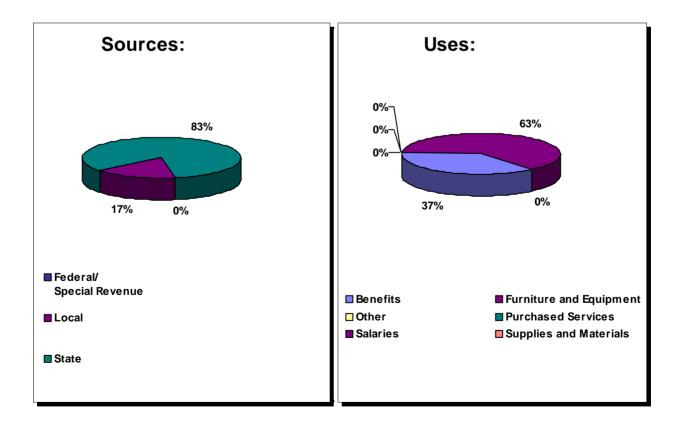
Note: Due to departmental realignments, the 2022-23 Adopted Budget and historical expenditures may differ from prior presentations.



# ASSISTANTS (Teacher Assistants, Media Assistants, Administrative Assistants)

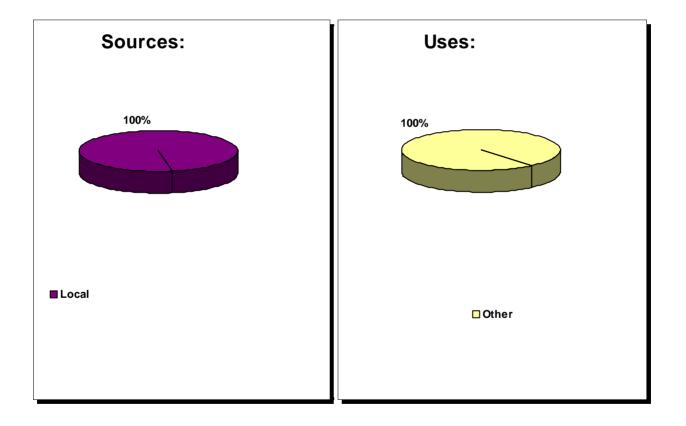
Expenditures	FY 2023-24 Proposed Budget	FY 2022-23 Adopted Budget	FY 2021-22 Actual Expenditures	FY 2020-21 Actual Expenditures
Salaries	26,480,743	25,270,468	18,111,089	17,616,926
Benefits	15,751,859	15,217,257	8,909,240	8,602,737
Purchased Services	-	-	460	6,710
Supplies and Materials	-	-	-	-
Furniture and Equipment	-	-	-	-
Other	-	-	-	-
	\$ 42,232,602	\$ 40,487,725	\$ 27,020,789	\$ 26,226,373

Note: Due to departmental realignments, the 2022-23 Adopted Budget and historical expenditures may differ from prior presentations.



### CHARLOTTE-MECKLENBURG BOARD OF EDUCATION CHARTER SCHOOLS

Expenditures	FY 2023-24 Proposed Budget	FY 2022-23 Adopted Budget	FY 2021-22 Actual Expenditures	FY 2020-21 Actual Expenditures
Other	89,178,868	82,364,404	76,710,910	73,783,775
	\$ 89,178,868	\$ 82,364,404	\$ 76,710,910	\$ 73,783,775



This page left blank intentionally.

## Federal COVID Response Funding



# **ESSER Progress Update**

### **Excerpts from board presentation on March 3,2023**

# **Overall ESSER Context**

- Elementary & Secondary School Emergency Relief (ESSER) Funds is federal funding provided to states and school districts to help safely reopen schools and address the impacts of COVID-19
- We are currently 2 years into the 3-year ESSER window
- Spread over the three years, ESSER approximately doubles the amount of federal funding CMS is typically awarded
- As we know, the pandemic had significant negative effects on our students – across all students, across all subjects – but specifically it hit our highest need students the hardest, especially in Math.
- This influx of funding has the potential to transform our ways of operating and address our students' learning needs head-on...
- ...but we have to plan against the timeline to avoid setting ourselves up for a funding cliff.

# **ESSER Process Timeline**

	20	20		20	21			20	22		20	23	
	Su	F	W	Sp	Su	F	W	Sp	Su	F	W	Sp	
Understand and quantify students' needs													
Grant applications & budgets: Planning, applications, amendments													
Implementation of research-backed, high-impact strategies													
Define success, measure, and adjust													
Participated in the ERS National ESSER Network													
Budget process including stakeholder engagement													

Define success, measure, and adjust includes ongoing monitoring & reporting through public updates to the CMS BOE, EOY reports & planning formal program evaluations The **National ESSER Network** included the ERS ESSER Halftime Review & the progress checks with initiative owners that came out of it

Legend: Su = Summer; F = Fall; Sp = Spring; W = Winter

# COVID-19 PANDEMIC: FEDERAL EMERGENCY RELIEF FUNDS

Elementary & Secondary School Emergency Relief Funds (ESSER)

	ESSER I	ESSER II	ESSER III
	Coronavirus Aid, Relief, & Economic Securities Act (CARES)	Coronavirus Response & Relief Supplemental Appropriations Act (CRRSA)	American Rescue Plan Act (ARP)
Timeline	June 2020 - Sep 2022	June 2021 - Sept 2023	June 2021 - Sept 2024
Initial Grant	\$33.7 M	\$142.2 M	\$319.1 M
Additional Grants	\$7.4 M*	\$9.5 M**	\$30.2 M***
Total	\$41.1 M	\$151.7 M	\$350.1 M
as of Feb 2023		26 grants totaling \$542.1M	

\*Additional CARES grants with specific purposes: tutoring, EC, SEL staff, digital curriculum, learning management system

\*\*Additional CRRSA grants with specific purposes: contracted support staff, summer programming, bonus for school nutrition staff

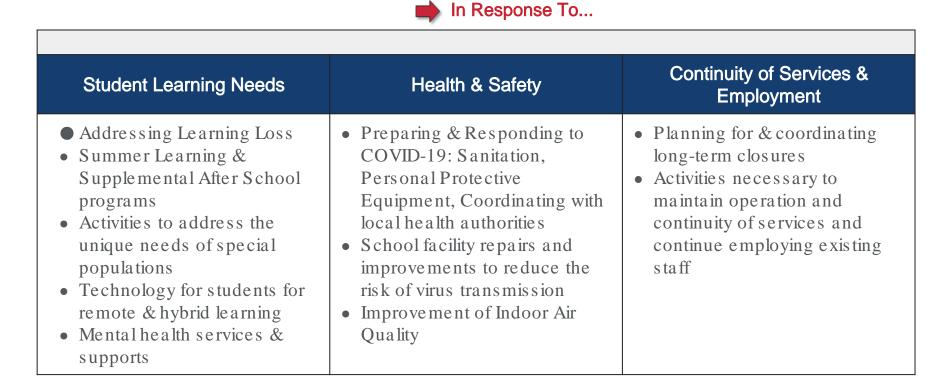
\*\*\*Additional ARP grants with specific purposes: students experiencing homelessness (MCV), Exceptional Children (EC), \$1000 COVID training bonus for teachers & qualifying instructional support staff, cyberbullying & suicide prevention, math enrichment program, summer career accelerator program, identification and location of missing students, driver training, school improvement/leadership

# ELEMENTARY & SECONDARY SCHOOL EMERGENCY RELIEF FUNDS (ESSER)

### Allowable Uses of ESSER I, II, III Funds

Purpose of the COVID-19 Pandemic Funds Prevention Of...

Reduction Of...



# Elementary & Secondary School Emergency Relief Funds (ESSER)

Detailed documents linked here

RP)	ESSER III: American Rescue Plan Act (A June 2021 - Sept 2024	emental	ESSER II: Coronavirus Response & Relief Supple Appropriations Act (CRRSA) June 2021 - Sept 2023	ESSER I: Coronavirus Aid, Relief, & Economic Securities Act (CARES) June 2020 - Sept 2022		
Total \$		Total \$		Total \$		
\$ -	FY 2021 Spent:	\$27.8	FY 2021 Spent:	\$26.5	FY 2020 & FY 2021 Spent:	
\$62.4	FY 2022 Spent:	\$39.4	FY 2022 Spent:	\$4.8	FY 2022 Spent:	
\$102.8	*FY 2023 Spent/Encumbered:	\$29.5	*FY 2023 Spent/Encumbered:	\$2.4	*FY 2023 Spent/Encumbered:	
\$129.7	Planned Initiatives:	\$45.5	Planned Initiatives:	\$ -	Planned Initiatives:	
\$24.2	Available for future needs					
\$319.1	Initial ARP Allotment:	\$142.2	Initial CRRSA Allotment:	\$33.7	Initial CARES Allotment:	
Total \$		Total \$		Total \$		
\$ -	FY 2021 Spent:	\$ -	FY 2021 Spent:	\$0.7	FY 2021 Spent:	
\$11.5	FY 2022 Spent:	\$1.6	FY 2022 Spent:	\$5.8	FY 2022 Spent:	
\$2.3	*FY 2023 Spent/Encumbered:	\$1.5	*FY 2023 Spent/Encumbered:	\$0.9	*FY 2023 Spent/Encumbered:	
\$16.4	Planned Initiatives:	\$6.4	Planned Initiatives:	\$ -	Planned Initiatives:	
\$30.2	****Additional ARP Funds:	\$9.5	***Additional CRRSA Funds:	\$7.4	**Additional CARES Funds:	

\*NOTE: Encumbered/Paid amounts are based on CMS Lawson General Ledger dated 2/1/2023

\*Additional CARES grants with specific purposes: tutoring, EC, SEL staff, digital curriculum, learning management system

\*\*Additional CRRSA grants with specific purposes: contracted support staff, summer programming, bonus for school nutrition st aff

\*\*\*Additional ARP grants with specific purposes: students experiencing homelessness (MCV), Exceptional Children (EC), \$1000 C OVID training bonus for teachers & qualifying instructional support staff, cyberbullying & suicide prevention, math enrichment program, summer caree r accelerator program, identification and location of missing students, driver training, school improvement/leadership

# **Highlights**

63 counselors, social workers, psychologists were hired allowing a 50% increase in social work student contacts & an 11% caseload reduction for school counselors




**1,500** therapy sessions for 290 uninsured or under-insured students were conducted since Summer 2022

**350** college & career coaching sessions were completed in Fall 2022

All data reported out by initiative owners, further details included in individual progress checks

# **Highlights Cont'd**





## 48,000 iPads &

**Chromebooks** were distributed to students for take-home and within-school use

Summer Programs Read to Achieve (2<sup>nd</sup> - 3<sup>rd</sup> grade) & Bridge/Accelerator (9<sup>th</sup> grade) were attended by **3,300** students

All data reported out by initiative owners, further details included in individual progress checks

# **Highlights Cont'd**

2,900 educators have been trained in Orton Gillingham since Sept 2020 It is the intervention for 6,500 plans



The six Data Use for School Improvement specialists have provided 400 PD sessions with 97% of participants rating the session positively



**18,000** staff received the all-staff retention bonus

All data reported out by initiative owners, further details included in individual progress checks



Nurse extenders provided 54,000 hours of additional medical care in SY21-22 & provided coverage to 40 schools

that otherwise would not have had a nurse





All data reported out by initiative owners, further details included in individual progress checks

# Our SY22-23 ESSER initiatives fall primarily into four buckets, which determine SY23-24 plans and investments

### Investments where...

- We are **seeing promising initial data** & will continue to invest (7 investments)
- We are **seeing promising initial data** & will continue to invest but see **opportunities to reallocate a portion of** unused funds (6 investments)
- It is **too soon to tell** (6 investments)
- They are under consideration to deprioritize because the **needs have changed** (3 investments)

### CMS ESSER I - CARES Funding: CMS BOE Update Nov 2022

Note: ESSER I/CARES Act Grants ended Sept 2022

Coronavirus Aid, Relief, and Economic Security Act (CARES Act) K-12 Emergency Relief Fund (PRC 163) Total: \$33,672,077 Funds Available through September 2022	
Teaching & Learning: In response to the pandemic, CARES Act funds have been used to provide resources that support <u>teaching</u> and learning in the remote and hybrid environment. Academics + Technology + Communications Total Amount: \$17,248,397.22	<ul> <li>Total Encumbered/ Paid : \$17,248,397.22 (FY 21- \$15,041,364.13; FY 22 - \$1,510,348.25; FY 23 - \$696,684.84 )</li> <li>23,161 iPads for grades K-2; Additional 500 iPads for grades K-2</li> <li>ZoomEDU platform for all instructional staff and students</li> <li>Over 1 million SORA eBooks for students</li> <li>Online learning tools: DreamBox, iReady</li> <li>AimswebPlus to monitor student academic progress</li> <li>New Advanced Placement textbooks that include online access</li> <li>Flexible Learning &amp; Change Management PD from BetterLesson</li> <li>Elementary Master Scheduling (summer 2020 &amp; summer 2021)</li> <li>Curriculum Development: Canvas Courses K-12</li> <li>Student enrollment campaign</li> <li>ThoughtExchange platform for PD &amp; stakeholder engagement</li> <li>HS Curriculum Development (Math)</li> <li>Summer Professional Development &amp; curriculum revisions</li> </ul>
Health & Safety: In response to the pandemic, CARES Act funds have been used to support <u>health &amp;</u> <u>safety</u> . Operations + Nurse Extenders & Contact Tracers Total Amount: <b>\$9,446,786.45</b>	<ul> <li>Total Encumbered/ Paid: \$9,446,786.45 (FY 21 - \$5,007,402.62; FY 22 - \$2,737,551.67; FY 23 - \$1,701,832.16)</li> <li>Nurse Extenders</li> <li>Contracting with vendors to clean &amp; optimize HVAC systems</li> <li>200+ dehumidifiers, 225 hand dryers, 180+ backpack electrostatic sprayers, 150,000 COVID-19 related safety signage, 80,000+ adult face masks, 1,500 thermometers, 834+ units of gel based hand sanitizer, 400 sets of safety goggles, 600 hand sanitizer dispensers, 1,000 desk shields, 132,000+ units of disinfectant wipes/ spray, 10,000 boxes of vinyl gloves, 400 front office acrylic barriers (2 for every school), 38,000 face shields, 16 stations for transportation sites to mix and dispense disinfectant for the buses, PPE for music classes including singing masks and instrument covers</li> <li>Postage for 10-day absence letters (certified mail)</li> <li>Contact Tracers</li> <li>Bipolar Ionizers &amp; installation</li> <li>Water Bottle Filling Stations</li> <li>Additional PPE including masks, hand sanitizer, disinfectant wipes/spray</li> </ul>
Emergency Leave Total Amount: \$5,530,666.33	<ul> <li>Total Encumbered/ Paid: \$5,530,666.33 (FY 21 \$5,530,666.33; FY 22 \$0; FY 23: \$0)</li> <li>CMS non-exempt employees who were unable to work remotely were eligible for up to 160 hours of leave (80 hours in phase 1 &amp; an additional 80 hours in phase 2)</li> </ul>
Grant Administration Total Amount: \$1,171,958.46	Total Encumbered/ Paid: \$1,171,958.46 (FY 21 \$805,344.94; FY 22 \$332,258.07; FY 23 - \$34,355.45) <ul> <li>Indirect costs &amp; federal programs staff</li> </ul>
Private Schools Total Private School share: \$274,268.54	Total Encumbered/ Paid: \$274,268.54 (FY 21 \$56,528.32; FY 22 \$217,478.65; FY 23: \$261.57) <ul> <li>Equitable services for private schools</li> </ul>

### CMS ESSER I - CARES Funding: CMS BOE Update Nov 2022

Note: ESSER I/CARES Act Grants ended Sept 2022

Coronavirus Aid, Relief, and Economic Security Act (CARES Act) Elementary & Secondary School Education Relief (ESSER I) Total - \$2,235,515 Governors Emergency Education Relief (GEER I) Total - \$5,153,743	
ESSER I Funding:	Allotment: \$518,925
Learning Management System (PRC 166)	<ul> <li>Total Encumbered/Paid: \$518,925 (FY 21: \$0; FY 22: \$518,925; FY 23: \$0)</li> <li>Canvas Learning Management System Licenses</li> </ul>
ESSER I Funding:	Allotment: \$1,067,057 (CMS: \$1,065,538.12, Private School share: \$1,518.88)
Digital Curriculum (PRC 165)	Total Encumbered /Paid: \$1,067,057 (FY 21: \$0; FY 22: \$1,067,057; FY 23: \$0)
	<ul> <li>Edgenuity Online Course Options (6-12) to ensure additional access for students to new coursework &amp; recovery courses</li> </ul>
ESSER I Funding	Allotment: \$649,533
Exceptional Children Grant	Total Encumbered/Paid: \$649,533 (FY 21: \$91,621.56; FY 22: \$546,715.68; FY 23: \$11,215.76)
(PRC 167)	• Support extraordinary costs associated with providing future services and instructional support due to the impacts of COVID-19. for exceptional children who qualify for these services
GEER I Funding:	Allotment: \$3,390,521 (CMS: \$3,388,502.66, Private School share: \$2,018.34)
Specialized Support Personnel (PRC 169)	<ul> <li>Total Encumbered/Paid: \$3,390,521 (FY 21: \$452,694.04; FY 22: \$2,937,826.96)</li> <li>Addition of 35 specialized support personnel to increase student access to support services         <ul> <li>5 school psychologists, 15 social workers, 15 counselors</li> </ul> </li> </ul>
GEER I Funding:	Allotment: \$1,763,222 Total (CMS: \$1,756,720.00, Private School share: \$6,502.00)
Supplemental Instructional Services (PRC 170)	<ul> <li>Total Encumbered/Paid: \$1,763,222 (FY 21: \$174,307.55; FY 22: \$707,492.75; FY 23: \$881,421.70)</li> <li>Fluency Tutoring for K-5 students</li> <li>Advanced Coursework Tutoring for High School Students</li> <li>Summer Tutoring</li> <li>Summer PACE program</li> </ul>

\*NOTE: Encumbered/Paid amounts are based on CMS Lawson General Ledger dated 11/04/2022

Coronavirus Response and Relief Supplemental Appropriations Act, 2021 (CRRSA) ESSER II - K-12 Emergency Relief Fund (PRC 171): \$142,179,665.92 Funds Available through September 2023	
Summer Programming & Afterschool Programming Budgeted Amount: \$42,206,287.64	<ul> <li>Total Encumbered/ Paid*: \$33,429,704.19 (FY 21- \$7,079,847.48; FY 22 - \$20,864,490.83; FY 23 - \$5,485,365.88 )</li> <li>Staffing (Teachers + Site Coordinators + Support Staff)</li> <li>Incentive Pay for staff</li> <li>Instructional Supplies &amp; Materials</li> <li>Transportation, meals &amp; snacks for summer &amp; afterschool programming</li> <li>Planned Initiatives:\$8,776,583.45</li> <li>Continuation of items listed above</li> </ul>
Student Wellness & Academic Support Budgeted Amount: \$7,314,268.27	<ul> <li>Total Encumbered/ Paid*: \$5,659,240.00 (FY 21- \$0; FY 22 - \$3,086,831.42; FY 23 - \$2,572,408.58)</li> <li>Aimsweb Monitoring Tool &amp; Training</li> <li>5 Universal Behavior Support Coordinators</li> <li>2 Intensive Behavior Intervention Coordinators</li> <li>High School SEL Resources</li> <li>Nurse Extenders</li> <li>Summer Extended Employment for MS &amp; HS Counselors</li> <li>SEL Professional Development</li> <li>Summer Enrichment Program for MCV students</li> </ul> Planned Initiatives: \$1,655,028.27 <ul> <li>Continuation of items listed above</li> </ul>
Technology Budgeted Amount: \$8,613,512.00	<ul> <li>Total Encumbered/ Paid*: \$8,403,297.45 (FY 21- \$7,813,512.00; FY 22 - \$299,564.14; FY 23 - \$290,221.31)</li> <li>Student Chromebooks</li> <li>Modernization Contract Extensions</li> <li>Planned Initiatives: \$210,214.55</li> <li>Continuation of items listed above</li> </ul>
Academics Budgeted Amount: \$27,585,320.70	Total Encumbered/ Paid*: \$16,770,969.99 (FY 21- \$336,648.83; FY 22 - \$7,413,858.96; FY 23 - \$9,020,462.20 )         • Social Studies Curriculum Review         • Summer Teacher Institute: English I & Math I Teachers         • School-based support for Middle School Math Curriculum Implementation         • School-based support for High School Math & ELA Curriculum Implementation         • Mastery Connect Platform         • Orton-Gillingham Training for Teachers         • Curriculum Development (High School)         • Math & Literacy Intervention Resources (Dreambox, iReady, etc.)         • CenterPoint Assessments         • Professional Development         • Math curriculum development & professional development         Planned Initiatives: \$10,814,350.71         • Continuation of items listed above         • Tutoring for multilingual students         • Curriculum development & materials for language programs

Health & Safety Budgeted Amount: \$29,013,993.99	<ul> <li>Total Encumbered/ Paid*: \$17,814,487.40 (FY 21- \$0; FY 22 - \$6,079,797.13; FY 23 - \$11,734,690.27)</li> <li>Personal Protective Equipment</li> <li>HVAC Optimization</li> <li>Needlepoint Bipolar Ionization</li> <li>Air Filter Replacements</li> <li>Motion Sensor Fixtures</li> <li>HVAC component replacements &amp; upgrades</li> </ul> Planned Initiatives: \$11,199,506.59 <ul> <li>Continuation of items listed above</li> </ul>
Staffing Budgeted Amount: \$23,228,959.36	<ul> <li>Total Encumbered/ Paid*: \$12,198,846.23 (FY 21- \$11,881,409.00; FY 22 - \$317,437.23; FY 23 - \$0)</li> <li>COVID local leave (phase 3)</li> <li>ASEP/ BSEP</li> <li>Additional Responsibility Stipend for school-based certified staff</li> <li>Planned Initiatives: \$11,030,113.13</li> <li>COVID Recovery Enhancement staffing for 2022-2023 (teacher allocation stabilization)</li> </ul>
Grant Administration Budgeted Amount: \$4,217,323.96	<ul> <li>Total Encumbered/ Paid*: \$2,449,082.47 (FY 21- \$671,539.73; FY 22 - \$1,337,707.12; FY 23 - \$439,835.62)</li> <li>Indirect costs &amp; federal programs staff</li> <li>Planned Initiatives: \$1,768,241.49</li> <li>Indirect costs &amp; federal programs staff</li> </ul>

#### Coronavirus Response and Relief Supplemental Appropriations Act, 2021 (CRRSA) CRRSA - ESSER II: \$9,535,658

Supplemental Contracted Instructional Support (PRC 173)	Allotment: \$947,581 Total Encumbered /Paid*: \$947,581 (FY 22: \$452,503.90 ; FY 23: \$495,077.10) • Nurse Extenders
School Nutrition COVID support (bonus) (PRC 174)	Allotment: \$1,033,390 Total Encumbered /Paid*: \$842,186.34 (FY 22: \$797,057.18; FY 23 - \$45,129.16) • Retention Bonus for School Nutrition Staff - 1st payment Planned Initiatives: \$191,203.66 • Recruitment Bonus for School Nutrition Staff
Learning Loss - Summer Bridge Programs (PRC 176)	Allotment: \$4,068,375 Total Encumbered /Paid*: \$1,068,439.50 (FY 22: \$281,070.29; FY 23: \$787,369.21) • Rising 9th grade summer bridge program (targeted schools) Planned Initiatives: \$2,999,935.50 • Summer Bridge Program (summer 2023)
Learning Loss - Summer Career Accelerator Programs (PRC 177)	Allotment: \$2,624,883 Total Encumbered /Paid*: \$311,464.38 (FY22: \$83,716.42; FY 23: \$227,747.96) • Career Accelerator summer program (targeted schools) Planned Initiatives: \$2,313,418.62 • Summer Career Accelerator (summer 2023)
Competency Based Assessment (summer program) (PRC 178)	Allotment: \$861,429 Planned Initiatives: \$861,429 • MAP Assessment (summer programming)

\*NOTE: Encumbered/Paid amounts are based on CMS Lawson General Ledger dated 2/1/2023

American Rescue Plan Act (ARP) ARP - K-12 Emergency Relief Fund Total: \$319,133,950 Funds Available through September 2024	
Equity & Additional Support Based on Student Needs Budgeted Amount: \$89,938,864.54	Total Encumbered/ Paid*: \$33,883,737.73 (FY 22 - \$2,017,361.26; FY 23 - \$31,866,376.47) <ul> <li>Bilingual Family School Advocates</li> <li>Sr. Administrator: Extended Learning &amp; Partnerships</li> <li>CMS Language Assistance Line</li> <li>Dibels for grades 4 &amp; 5</li> <li>Tutoring Program for 42 low-performing school</li> <li>MTSS Platform</li> <li>MTSS Platform</li> <li>MTSS Facilitators</li> <li>Supplementary Staff for Targeted Schools &amp; CSI Schools</li> <li>Supplementary Staff for Targeted Schools &amp; CSI Schools</li> <li>Support for Attendance and Chronic Absenteeism</li> <li>High School MTSS Resources</li> <li>Family Connect Tool</li> <li>College &amp; Career Coaches</li> </ul> <li>Planned Initiatives: \$56,055,126.81</li> <li>Continuation of items listed above</li>
Health & Safety: Budgeted Amount: \$25,835,987.87	<ul> <li>Total Encumbered/ Paid*: \$1,743,121.55 (FY 22 - \$306,009.23; FY 23 - \$1,437,112.32)</li> <li>COVID-19 Coordinators</li> <li>Vaccine Attestation Contract</li> <li>Coordinated School Health Specialist</li> <li>Indoor Air Quality Improvements (exhaust fans, HVAC Optimization, MERV 10 Filters, Needlepoint Bipolar Ionization for mobile classroom HVAC, HVAC Boilers, Chillers, Unit Ventilators)</li> <li>Planned Initiatives: \$24,092,866.32</li> <li>Continuation of items listed above</li> </ul>
Social Emotional Learning & Mental Health Budgeted Amount: \$15,912,729.16	Total Encumbered/ Paid*: \$4,120,634.35 (FY 22: \$180,432.31; FY 23 - \$3,940,202.04)         • Counselors, Social Workers, & Psychologists         • Crisis Response Coordinator         • School-Based Mental Health         • SEL Coaching & Support         • Behavior Support Technicians         • 504 Program Counselors         • Substance Abuse Counselors         Planned Initiatives: \$11,792,094.81         • Continuation of items listed above
Virtual & Remote Budgeted Amount: \$1,290,005.00	Total Encumbered/ Paid*: \$625,663.46 (FY 22: \$625,589.46; FY 23: \$74.00) <ul> <li>Continue ZoomEDU</li> <li>NCVPS</li> <li>Student Devices: Chromebooks</li> </ul> <li>Planned Initiatives: \$664,341.54 <ul> <li>Continuation of items listed above</li> </ul> </li>
Teacher Professional Development, Coaching, & Support	Total Encumbered/ Paid*: \$1,509,773.45 (FY 22: \$289,595.01; FY 23: \$1,220,178.44) <ul> <li>Orton Training</li> <li>LETRS Training</li> </ul>

Budgeted Amount: \$11,623,310.86	<ul> <li>Substitutes &amp; stipends for Professional Development</li> <li>Data Use for School Improvement Specialists</li> <li>Instructional Leader Professional Development</li> <li>Planned Initiatives: \$10,113,537.41</li> <li>Continuation of items listed above</li> </ul>
Staffing Needs Budgeted Amount: \$138,029,963.07	<ul> <li>Total Encumbered/ Paid*: \$118,727,850.50 (FY 22: \$57,068,322.13; FY 23: \$61,659,528.37)</li> <li>Recruitment &amp; Retention Bonuses: Bus Drivers</li> <li>Recruitment &amp; Retention Bonuses: EC Teachers</li> <li>Recruitment &amp; Retention Bonuses: Instructional Substitutes</li> <li>Recruitment &amp; Retention Bonuses: HVAC Staff</li> <li>Guest Teacher positions</li> <li>All Staff Retention Bonus</li> <li>Human Resources Staff</li> <li>Critical Shortage Pay: EC Teachers, Secondary Math &amp; Science Teachers</li> <li>Recruitment Bonus: Secondary Math &amp; Science Teachers</li> <li>Planned Initiatives: \$19,302,112.57</li> <li>Continuation of items listed above</li> </ul>
Grant Administration Budgeted Amount: \$12,294,893.50	Total Encumbered/ Paid*: \$4,599,197.47(FY 22: \$1,948,448.48; FY 23: \$2,650,748.99) <ul> <li>Indirect Costs</li> <li>Federal Programs Staff</li> <li>Program Evaluation</li> </ul> Planned Initiatives: \$7,695,696.03 <ul> <li>Continuation of items listed above</li> </ul>
Available for future needs (Unbudgeted): \$24,208,196.00	Available for future needs (Unbudgeted): \$24,208,196.00

American Rescue Plan Act (ARP) ARP - ESSER III: \$30,059,829.00	
ARP - ESSER III Homeless 1 (PRC 183)	Allotment: \$150,000 Total Encumbered/ Paid: \$28,065.00 (FY 22: \$0; FY 23: \$28,065.00) • Tutoring services for students experiencing homelessness Planned Initiatives: \$121,935.00 • Services and resources for students experiencing homelessness
ARP - ESSER III Homeless 2 (PRC 184)	Allotment: \$1,602,079.00 Total Encumbered/ Paid: \$111,411.06 (FY 22: \$14,265.43; FY 23: \$97,145.63) • Services and resources for students experiencing homelessness Planned Initiatives: \$1,490,667.94 • Services and resources for students experiencing homelessness

IDEA/American Rescue Plan Act of 2021 (ARP) Basic (PRC 185)	<ul> <li>Allotment: \$7,301,866.00</li> <li>Total Encumbered /Paid: \$2,042,900.15 (FY 22: \$842,200.90; FY23: \$1,200,699.25)</li> <li>Contracting to provide virtual EC teachers</li> <li>Additional Responsibility Stipends to provide EC services</li> <li>Services, Professional Development, &amp; Instructional Materials to address learning loss</li> <li>Behavior Support Technicians</li> <li>EC Teachers</li> <li>Psychologist</li> <li>SBS Transition Facilitator</li> <li>EC Instructional Support</li> <li>Planned Initiatives: \$5,258,965.85</li> <li>Continuation of items listed above</li> </ul>
IDEA/American Rescue Plan Act of 2021 (ARP) Preschool (PRC 186)	Allotment: \$436,800.00 Total Encumbered /Paid: \$127,714.90 (FY 22: \$0; FY23: \$127,714.90) Prek Evaluation Team Prek Teachers Planned Initiatives: \$309,085.10 Continuation of items listed above
\$1000 COVID Training Bonus - Qualifying Staff (PRC 203)	Allotment: \$10,667,789 Total Encumbered /Paid: \$10,667,789 (FY 22: \$10,667,789; FY 23: \$0) \$1000 COVID Training Bonus - qualifying teachers & instructional support staff
Cyberbullying & Suicide Prevention Grants (PRC 192)	<ul> <li>Allotment: \$1,505,400</li> <li>Total Encumbered /Paid: \$262,063 (FY 22: \$0; FY 23: \$262,063.00)</li> <li>Gaggle: technology to mitigate cyberbullying, monitor student internet activity, and assist with suicide prevention services</li> <li>Planned Initiatives: \$1,243,337.00</li> <li>Continuation of Gaggle technology</li> </ul>
Gaggle Grants (PRC 193)	<ul> <li>Allotment: \$470,437</li> <li>Total Encumbered /Paid: \$470,437 (FY 22: \$0; FY 23: \$470,437)</li> <li>Gaggle: technology to mitigate cyberbullying, monitor student internet activity, and assist with suicide prevention services</li> </ul>
Summer Career Accelerator Program (PRC 188)	Allotment: \$3,378,584.00 Planned Initiatives: \$3,378,584.00 • Summer Career Accelerator Program
Math Enrichment Program (PRC 189)	Allotment: \$3,385,383.00 Planned Initiatives: \$3,385,383.00 • Middle School Math Enrichment Program
Identification and Location of Missing Students (PRC 191)	Allotment: \$693,323.00 Planned Initiatives: \$693,323.00 • Contracted support for the identification and location of missing students
School Improvement/ Leadership (PRC 195)	<ul> <li>Allotment: \$407,136.00</li> <li>Total Encumbered / Paid: \$68,126.21 (FY22: \$0; FY 23: \$68,126.21)</li> <li>Planned Initiatives: \$339,009.79</li> <li>Druid Hills Academy - iReady Contract for 22-23 school year; Conference</li> <li>Allenbrook Elementary - Teacher Leader Pathway Positions; Supplies &amp; Materials</li> <li>Bruns Avenue - Classroom Teacher</li> <li>James Martin Middle School - Interventionist Teacher; Supplies &amp; Materials</li> <li>Ranson Middle School: Interpreter/Translator &amp; Family School Advocate; Supplies &amp; Materials</li> </ul>

Driver Training (PRC 205)	Allotment: \$45,222.00 Total Encumbered / Paid: \$45,222.00 • Address the backlog of Driver Training from COVID-19
Principal Retention Supplements	Allotment: \$134,246.00
(PRC 206)	Planned Initiatives: Principal retention supplements for Principals that qualify

\*NOTE: Encumbered/Paid amounts are based on CMS Lawson General Ledger dated 2/1/2023

This page left blank intentionally.

## Appendices



#### Administrative Support Services

Activities concerned with the Board of Education, Executive Administration, and General Administration.

#### American Rescue Plan (ARP) - ESSER III

The American Rescue Plan (ARP) school district allocations may be used for any authorized activity under ESEA, IDEA, Perkins, and Adult Education programs as well as for other authorized expenditures similar to those allowable under the CARES Act. The bill continues to include allowable uses of funds for pandemic response, implementing health protocols, school repair and improvements to reduce risks of viral transmission, environment health hazards, and for student health needs Maintenance, replacement, and upgrading indoor air quality systems as well as window and door replacement is also expressly authorized.

#### Annual Financial Report (AFR)

CMS financial statements that comply with the accounting requirements established by the Governmental Accounting Standards Board (GASB).

#### Appropriation

An allocation of funds for expenditures or to incur obligations for specific purposes. An appropriation is usually limited in amount and as to the time when it may be expended.

#### Average Daily Attendance (ADA)

The aggregate days of attendance for the period divided by the number of days school was actually in session.

#### Average Daily Membership (ADM)

The sum of the number of days in membership for all students in individual school units, divided by the number of school days in the term.

#### <u>Budget</u>

A plan of financial operations embodying an estimate of proposed expenditures for a given period or purpose and the proposed means of funding.

#### Budget Calendar

A budget calendar is included in the School Budget and Fiscal Control Act and prescribes the last day on which certain steps of the budget are to be performed.

#### Budgetary Control

The management of the financial affairs of the school system in accordance with the appropriate laws, regulations, and procedures of the various governing bodies.

#### Business Support Services

Activities concerned with fiscal services, operation of plant, transportation of pupils, plant maintenance, and supply services.

#### Capital Outlay

Expenditures relating to replacement of roofs, heating and air conditioning systems and other fixed assets of the school system including furniture, equipment, and vehicles.

<u>Cares Act-Elementary & Secondary School Education Relief (ESSERF)-Digital Curricula</u> Provides funding for subscriptions to high quality, NC standards aligned digital curriculum packages.

Cares Act-Elementary & Secondary School Education Relief (ESSERF)-Learning Management System

Provides funding to public school units for learning management system licenses.

Cares Act-Elementary & Secondary School Education Relief (ESSERF)-Exceptional Children Grants

Grant to support extraordinary costs associated with providing future services and instructional support due to the impacts of COVID-19 for exceptional children who qualify for these services.

#### Career Development/Performance-Based Accountability Program (PBAP)

An intensive in-service and evaluation program which provides a "career ladder" for teachers leading to salaries equivalent to the mid-management pay range.

#### Categorical Grants

Normally used to describe a grant received from another governmental unit to be used or expended on specific programs or activities.

#### Central Support Services

Activities concerned with directing and managing system-wide programs of personnel management, planning, research, communications, and data processing.

#### School Nutrition Services

Activities concerned with providing food to pupils and staff in a school or local school administrative unit, including the preparation and serving of regular and incidental meals, lunches, or snacks in connection with school activities and the delivery of food.

#### Co-Curricular Instructional Programs

School sponsored activities designed to provide opportunities for pupils to participate in such experiences on an individual or group basis for purposes of motivation, enjoyment, and improvement of skills (e.g., athletics, yearbooks, clubs, etc.).

#### Community Services

Activities not directly related to the provision of education for pupils. These services include community recreational, educational, and cultural programs and activities.

#### Coronavirus Aid, Relief, Economic Security Act (CARES ACT 2020) - ESSER I

The Elementary and Secondary School (K-12) Emergency Relief Fund, authorized by the Coronavirus Aid, Relief and Economic Security Act of 2020 (CARES Act), is intended to assist eligible public school units during the novel coronavirus pandemic (COVID-19).

#### Coronavirus Response & Relief Supplemental Appropriations (CRRSA) - ESSER II

The Elementary and Secondary School (K-12) Emergency Relief Fund, authorized by Section 313 of the Coronavirus Response and Relief Supplemental Appropriations (CCRSA) Act 2021 is intended to assist eligible public school units during and after the coronavirus pandemic.

#### Continuation Budget

A budget which includes the necessary resources for an entity to continue offering the same level of services as was furnished in the prior budget period.

#### Contracted Services

Costs of services performed by outside agencies such as tuition to special schools and institutions, legal and audit costs, consultant services, and contracted repairs on buildings and equipment.

#### Current Expense

Operational costs for the entire school system, including all revenues from State, County, Federal, and other miscellaneous sources. Capital replacement and building program costs are not considered part of current expense.

#### Employee Benefits

Amounts paid by the school system on behalf of their employees. These amounts are not included in the gross salary, but are over and above. They are fringe benefit payments and, while not paid directly to employees, nevertheless, are part of the cost of salaries and benefits when appropriate. Total employee benefit costs are allocated to programs, activities, or functions in proportion to full-time salary costs. Employee benefits include social security, retirement (pensions), health insurance, dental insurance, life insurance, worker's compensation, and unemployment compensation.

#### Entitlement

The amount of payment to which a state, local government, or school system is entitled as determined by the federal government pursuant to an allocation formula contained in applicable statutes.

#### Education Value-Added Assessment System (EVAAS)

A customized software system for K-12 which provides North Carolina's educators with tools to improve student learning and to reflect and improve on their own effectiveness.

#### Fiscal Year

The twelve month period of time to which the annual budget applies. All North Carolina school systems, by law, must observe a fiscal year that begins on July 1 and ends on June 30.

#### <u>Fund</u>

A fund is an independent fiscal and accounting entity consisting of cash and other resources together with all related liabilities, obligations, reserves, and equities which are segregated by appropriate accounting techniques for the purpose of carrying on specific activities or attaining certain objectives in accordance with established legal regulations, restrictions, or limitations.

#### Furniture and Equipment

Expenditures for the acquisition of fixed assets such as equipment, computer hardware, replacement furniture, etc.

#### Generally Accepted Accounting Principles (GAAP)

Standards pertaining to financial accounting and reporting. These standards include the conventions, broad guidelines, rules, procedures, and detailed practices necessary to define acceptable accounting practice.

#### Governor's Emergency Education Relief (GEER)-Student Health Support

Provides funding for employing or contracting with specialized instructional support personnel to provide physical and mental health support services for students in response to COVID-19, including remote and in-person services.

<u>Governor's Emergency Education Relief (GEER)-Supplemental Instructional Services</u> Provides funding for supplemental instructional services for support the academic needs of atrisk students, students in poverty and students with disabilities through additional in-school instructional support.

#### <u>Grant</u>

A contribution or gift of cash or other assets from another party to be used or expended for a specific purpose, activity, or facility. Capital grants are restricted by the grantor for the acquisition and/or construction of fixed (capital) assets. All other grants are operating grants.

#### Graphic Production Center

Furnishes printing, graphic arts, and audiovisual services to the schools and departments.

#### Indirect Cost

Indirect cost represents support costs and incidental supplies furnished by the general support services of the school system to a specific program (usually a grant program).

#### Information Services

Activities concerned with writing, editing, and other preparation necessary to disseminate educational and administrative information to pupils, staff, managers, or to the general public through direct mailing, the various news media, or personal contact.

#### Information Systems

Costs associated with providing computerized records of personnel, financial information, and students for administrative units within the school system.

#### Instructional Operating Costs

Costs of supplies, materials, and other operating expenses related to the instructional program.

#### Instructional Staff Support Services

Activities which provide administration and logistical support to staff instructors. Included are curriculum development, in-service, and media services.

#### Internal Services Fund

The Internal Services Fund reflects costs of services rendered to all departments of the school system by the Maintenance Department, the Data Processing Department, the Graphic Production Center, and the Telecommunications/Copier Department.

#### Maintenance of Plant

Includes the cost of repairs and upkeep of physical facilities, equipment, and vehicles other than buses.

#### Media Operations

Cost of supplies, materials, and other routine expenses required in the operation of the school media centers (libraries).

#### National Board Professional Teacher Standards (NBPTS) Certification

A nationally recognized certification which identifies and recognizes teachers who effectively enhance student learning and demonstrate a high level of skills, abilities and commitments. In order to be certified teachers must have a minimum of three years experience and must complete an extensive 1 to 3 year process of approximately 400 hours of extra performancebased assessments.

#### Object Code

The service or commodity obtained as a result of a specific expenditure.

#### Operation of Plant

Activities dealing with the day-to-day operations of the physical facilities, primarily composed of custodial services, security, and utilities.

#### Other Expenditures

Amounts paid for goods and services which are not classified as salaries, employee benefits, purchased services, supplies and materials, and non-expendables. Items which could be included in this category are indirect costs, insurance, membership dues and fees, depreciation, license and title fees.

#### **Positions**

Positions equate to the full-time equivalent individuals that can be assigned for the employment period represented by the allotment category. For example, a position in the classroom teacher allotment represents an employment period of 10 months. The number of full-time equivalent individuals that can be employed is limited to the number of months associated with the positions allotted by the State.

#### Preaudit of Disbursements and Obligations

Preaudit is defined to mean the verification by the school finance officer that the budget resolution includes an appropriation authorizing the obligation, and that a sufficient unexpended and unobligated balance remains in an appropriation to provide for the liquidation of a liability which is or will be chargeable to a specific appropriation within the current fiscal year.

#### Pupil Support Services

Activities which provide technical, personal and logistical support to facilitate instruction. Included are administrative activities that result in providing pupils with appropriate medical, dental, and nursing services.

#### Purchased Services

Amounts paid for personal services rendered by personnel who are not on the payroll of the local school administrative unit and other services which the local school administrative unit may purchase.

#### Purpose Code

The function, action or purpose for which a person or thing is used or exists (why purchased). Examples of function are: regular instructional programs, special instructional programs, general administration, employee benefits, and community services. See pp. 197-203 for a list of purpose codes.

#### Regular Instructional Programs

Instructional activities designed primarily to prepare pupils for activities as residents, family members, and workers, as contrasted with programs designed to improve skills or overcome handicaps of a physical, mental, social and/or emotional nature. Regular instructional programs include grades K-12.

#### **Salaries**

Amounts paid to persons who are employed by the local school administrative unit in a permanent, temporary, or part-time position or one who substitutes for those in permanent positions.

#### <u>School</u>

An organizational subdivision of a school system consisting of a group of pupils composed of one or more grade groups, organized as an unit with an assigned principal, or person acting in the capacity of principal, to give instruction of the type defined in the N.C. Standard Course of Study, and housed in a school plant of one or more buildings.

#### School Administrative Support Services

Activities concerned with directing and managing the operation of schools. Included are the activities performed by the principal, assistant principals, and other assistants in general supervision and maintenance of the school records and the clerical staff support for these activities.

#### Southern Association Accreditation Standards

Minimum standards set by the Southern Association of Colleges and Schools covering diverse areas of student instruction from student curriculum to physical facilities. All member schools are required to meet Southern Association accreditation standards.

#### Special Instructional Programs

Instructional activities designed primarily to deal with pupils having special needs. The Special Instructional Programs include services for the academically gifted, mentally handicapped, physically handicapped, emotionally disturbed, culturally different, pupils with learning disabilities, and special programs for other pupils.

#### Student Services

Activities concerned with educational media services, social work services, guidance services, health services, psychological services, speech, pathology, and audiology services.

#### Supplies and Materials

A supply item is any article or material which meets any one or more of the following conditions: 1) it is consumed in use; 2) it loses its original shape or appearance with use; 3) it is expendable, that is, if the article is damaged or some of its parts are lost or worn out, it is usually more feasible to replace it with an entirely new unit rather than repair it (which is not true of equipment); 4) it is an inexpensive item, having characteristics of equipment, whose small unit costs makes it inadvisable to capitalize the item; and 5) it loses it's identity through incorporation into a different or more complex unit or substance.

#### Transportation of Pupils

Activities concerned with the conveyance of pupils to and from schools, as provided by state law. Included are trips between home and school and trips to school activities.

#### Tydings Amendment

Federal law provides that certain federal funds not obligated during the first year of allotment shall remain available for obligation and expenditure for one additional year. Federal grant periods vary. Therefore, each grant must be reviewed to determine if the Tydings Amendment will apply. Since the Federal fiscal year begins October 1 and the State fiscal year begins July 1<sup>st</sup>, many grant periods can be active up to 27 months when provisions of the Tydings Amendment are applicable.

#### Uniform Chart of Accounts

In 1975 the General Assembly enacted a law requiring a uniform accounting system for all local school administrative units effective July 1, 1976.

# CHARLOTTE-MECKLENBURG BOARD OF EDUCATION 2022-2023 SCHOOL ALLOTMENT FORMULAS NON-PERSONNEL

#### **SUPPLIES AND OPERATING COSTS:**

School Instructional Supply	\$48.32 per pupil*
School General Supply	<ul><li>\$1.66 per pupil Elementary School*</li><li>\$3.33 per pupil Middle School*</li><li>\$7.02 per pupil Senior High School*</li></ul>
School Telecommunications	<ul> <li>36 per pupil Elementary School*</li> <li>.88 per pupil Middle School*</li> <li>\$1.85 per pupil Senior High School*</li> </ul>
Professional Support Allotment	\$750 per School
School Athletic Supply and Equipment	\$6,373 per Middle School \$6,373 per Senior High School
School Custodial Supply and Summer Cleaning	\$9.07 per pupil

**Note:** The School Instructional Supply allotments are allocated based on Concentration of Need Tiers. Schools are placed into tiers based on Identified Student Percentages (ISP). Tiers 2, 3 and 4 have associated weights (.30, .35 and .40 respectively), which are applied to the " identified students" meaning those who meet certain criteria for economic disadvantaged (homeless, runaway, migrant, Head Start/Even Start, etc.).

## CHARLOTTE-MECKLENBURG BOARD OF EDUCATION 2022-2023 SCHOOL ALLOTMENT FORMULAS ELEMENTARY SCHOOLS

Position	<u>Grade</u>	Teacher/Student Ratio
ADM Teacher - Base Allotment	К	1:17.5 students
[Based on student enrollment (no weight); 1 "base" allotment	1st	1:15.5 students
position may be converted to cash]	2nd-3rd	1:16.5 students
	4th-5th	1:27.5 students
K-3 Teacher Assistant	K-1st	1:27 students
Assistant Principal		1 per school
[Based on weighted student enrollment as determined by Concentration of Need Tiers]		2 per 1,201+ students
Administrative (TAP) Stipend [Based on weighted student enrollment]		1 per 751-1,200 students
Counselor		1 per school
		2 per 476-950
		3 per 951+
Media Coordinator		1 per school
Media Assistant		1 per 1,001+
Elementary Art, Music & P.E. Teacher		.5 per school
[Reflects formula for each arts education area]		1 per 386-770 students
		1.5 per 771-1,155 students
		2 per 1,156-1,540 students
		2.5 per 1,541+ students
Literacy Facilitator		1 per school
Secretaries		2 per school
[ES and PreK-6: one 12 month position; MS and PreK-8: two		3 per 801-1,100 students
12 month positions; HS, 6-12 and PreK-12: three 12 month positions]		4 per 1,101+ students

**Note:** ADM Teacher/SWS Allotment - Student Weighted Staffing (SWS) positions are allocated based on Concentration of Need Tiers. Schools are placed into tiers based on Identified Student Percentages (ISP). Tiers 2, 3 and 4 have associated weights (.30, .35 and .40 respectively), which are applied to the " identified students" meaning those who meet certain criteria for economic disadvantaged (homeless, runaway, migrant, Head Start/Even Start, etc.). The allotment ratio for SWS may vary from year to year based on the number of SWS-eligible students (additional resources based on student need). The current allotment ratio is 1:31. ADM teachers and K-3 TAs are based on enrollment including Montessori Pre-K, excluding Bright Beginnings (BB) Pre-K and excluding Exceptional Children (EC) self-contained students. Elementary Arts Ed. teachers are based on enrollment including BB Pre-K. Other support positions are based on total enrollment.

## CHARLOTTE-MECKLENBURG BOARD OF EDUCATION 2022-2023 SCHOOL ALLOTMENT FORMULAS MIDDLE SCHOOLS

Position	<u>Grade</u>	Teacher/Student Ratio
ADM Teacher - Base Allotment	6th	1:23 students
[Based on student enrollment (no weight); 1 "base" allotment position may be converted to cash]	7th-8th	1:22.5 students
ISS Assistant		1 per school
Assistant Principal		1 per school
[Based on weighted student enrollment as determined by Concentration of Need Tiers]		2 per 1,001+ students
Counselor		1 per school
		2 per 526-1,050 students
		3 per 1,051-1,575 students
		4 per 1,576-2,100 students
		5 per 2,101+ students
Media Coordinator		1 per school
Media Assistant		1 per 1,001+
Academic Facilitator		1 per school
Facilitator (unspecified)		1 per school
Band Teacher		1 per school
Orchestra Teacher		.5 per school
Secretaries		4 per school
[ES and PreK-6: one 12 month position; MS and PreK-8: two		5 per 901-1,500 students
12 month positions; HS, 6-12 and PreK-12: three 12 month positions]		6 per 1,501+ students

Note: ADM Teacher/SWS Allotment - Student Weighted Staffing (SWS) positions are allocated based on Concentration of Need Tiers. Schools are placed into tiers based on Identified Student Percentages (ISP). Tiers 2, 3 and 4 have associated weights (.30, .35 and .40 respectively), which are applied to the " identified students" meaning those who meet certain criteria for economic disadvantaged (homeless, runaway, migrant, Head Start/Even Start, etc.). The allotment ratio for SWS may vary from year to year based on the number of SWS-eligible students (additional resources based on student need). The current allotment ratio is 1:31. ADM teachers and K-3 TAs are based on enrollment including Montessori Pre-K, excluding Bright Beginnings (BB) Pre-K and excluding Exceptional Children (EC) self-contained students. Elementary Arts Ed. teachers are based on enrollment including BB Pre-K. Other support positions are based on total enrollment.

## CHARLOTTE-MECKLENBURG BOARD OF EDUCATION 2022-2023 SCHOOL ALLOTMENT FORMULAS HIGH SCHOOLS

Position	<u>Grade</u>	Teacher/Student Ratio
<b>ADM Teacher - Base Allotment</b> [Based on student enrollment (no weight); 1 "base" allotment position may be converted to cash]	9th 10-12th	1:24.5 students 1:26.5 students
Assistant Principal [Based on weighted student enrollment as determined by Concentration of Need Tiers]		1 per school 2 per 851-1,700 students 3 per 1,701-2,550 students 4 per 2,551+ students
Counselor		1 per school 2 per 376-750 students 3 per 751-1,125 students 4 per 1,126-1,500 students 5 per 1,501-1,875 students 6 per 1,876-2,250 students 7 per 2,251-2,625 students 8 per 2,626-3,000 students 9 per 3,001+ students
Media Coordinator		1 per school
Instructional Acct. Facilitator (IAF)		1 per school
Technology Facilitator		1 per school
Band Teacher		1 per school
Orchestra Teacher		.5 per school
Administrative Student Intervention Assistant		1 per school
<b>Secretaries</b> [ES and PreK-6: one 12 month position; MS and PreK-8: two 12 month positions; HS, 6-12 and PreK-12: three 12 month positions]		5 per school 6 per 1,501-2,500 students 7 per 2,501+ students

Note: ADM Teacher/SWS Allotment - Student Weighted Staffing (SWS) positions are allocated based on Concentration of Need Tiers. Schools are placed into tiers based on Identified Student Percentages (ISP). Tiers 2, 3 and 4 have associated weights (.30, .35 and .40 respectively), which are applied to the " identified students" meaning those who meet certain criteria for economic disadvantaged (homeless, runaway, migrant, Head Start/Even Start, etc.). The allotment ratio for SWS may vary from year to year based on the number of SWS-eligible students (additional resources based on student need). The current allotment ratio is 1:31. ADM teachers and K-3 TAs are based on enrollment including Montessori Pre-K, excluding Bright Beginnings (BB) Pre-K and excluding Exceptional Children (EC) self-contained students. Elementary Arts Ed. teachers are based on enrollment including BB Pre-K. Other support positions are based on total enrollment.

## CHARLOTTE-MECKLENBURG BOARD OF EDUCATION 2022-2023 SCHOOL ALLOTMENT FORMULAS PREK-6TH GRADE SCHOOLS

Position	Grade	Teacher/Student Ratio
ADM Teacher - Base Allotment [Based on student enrollment (no weight); 1 "base" allotment position may be converted to cash]	PreK-K 1st 2nd-3rd 4th-5th 6th	1:17.5 students 1:15.5 students 1:16.5 students 1:27.5 students 1:23 students
K-3 Teacher Assistant	PreK-1	1:27 students
Assistant Principal [Based on weighted student enrollment as determined by Concentration of Need Tiers]		1 per school 2 per 1,201+ students
Administrative (TAP) Stipend [Based on weighted student enrollment]		1 per 751-1,200 students
Counselor		1 per school 2 per 476-950 3 per 951+
Media Coordinator		1 per school
Media Assistant		1 per 1,001+
Elementary Art, Music & P.E. Teacher [Reflects formula for <u>each</u> arts education area]		.5 per school 1.5 per 771-1,155 students 2 per 1,156-1,540 students 2.5 per 1,541+ students (based on PreK-6 enrollment)
Literacy Facilitator		1 per school
Academic Facilitator		.5 per school
Miscellaneous Elective Teachers		1 per school
Secretaries [ES and PreK-6: one 12 month position; MS and PreK-8: two 12 month positions; HS, 6-12 and PreK-12: three 12 month positions]		2 per school 3 per 801-1,100 students 4 per 1,101+ students

Note: ADM Teacher/SWS Allotment - Student Weighted Staffing (SWS) positions are allocated based on Concentration of Need Tiers. Schools are placed into tiers based on Identified Student Percentages (ISP). Tiers 2, 3 and 4 have associated weights (.30, .35 and .40 respectively), which are applied to the " identified students" meaning those who meet certain criteria for economic disadvantaged (homeless, runaway, migrant, Head Start/Even Start, etc.). The allotment ratio for SWS may vary from year to year based on the number of SWS-eligible students (additional resources based on student need). The current allotment ratio is 1:31. ADM teachers and K-3 TAs are based on enrollment including Montessori Pre-K, excluding Bright Beginnings (BB) Pre-K and excluding Exceptional Children (EC) self-contained students. Elementary Arts Ed. teachers are based on enrollment including Montessori Pre-K. Other support positions are based on total enrollment.

#### CHARLOTTE-MECKLENBURG BOARD OF EDUCATION 2022-2023 SCHOOL ALLOTMENT FORMULAS PREK-8/K-8 GRADE SCHOOLS

Position ADM Teacher - Base Allotment [Based on student enrollment (no weight); 1 "base" allotment position may be converted to cash]	<u>Grade</u> K 1st 2nd-3rd 4th-5th 6th 7th-8th	Teacher/Student Ratio 1:17.5 students 1:15.5 students 1:16.5 students 1:27.5 students 1:23 students 1:22.5 students
K-3 Teacher Assistant	K-1	1:27 students
ISS Assistant		1 per school
Assistant Principal [Based on weighted student enrollment as determined by Concentration of Need Tiers]		1 per school 2 per 1,001+ students
Counselor		2 per school (1 Elementary, 1 MS)
		3rd position if: PreK/K-8 Enrollment of 1,001+ (3rd position will be allocated at the grade level with the greatest number of students)
Media Coordinator		1 per school
Media Assistant		1 per 1,001+
Elementary Art, Music & P.E. Teacher [Reflects formula for <u>each</u> arts education area]		1 per school 1.5 per 771-1,155 students 2 per 1,156-1,540 students 2.5 per 1,541+ students (based on K-5 enrollment only)
Literacy Facilitator		1 per school
Academic Facilitator		1 per school
Facilitator (unspecified)		1 per school
Miscellaneous Elective Teachers		3 per school
Secretaries [ES and PreK-6: one 12 month position; MS and PreK-8: two 12 month positions; HS, 6-12 and PreK-12: three 12 month positions]		2 per school 3 per 601-900 students 4 per 901-1,200 students 5 per 1,201+ students

Note: ADM Teacher/SWS Allotment - Student Weighted Staffing (SWS) positions are allocated based on Concentration of Need Tiers. Schools are placed into tiers based on Identified Student Percentages (ISP). Tiers 2, 3 and 4 have associated weights (.30, .35 and .40 respectively), which are applied to the " identified students" meaning those who meet certain criteria for economic disadvantaged (homeless, runaway, migrant, Head Start/Even Start, etc.). The allotment ratio for SWS may vary from year to year based on the number of SWS-eligible students (additional resources based on student need). The current allotment ratio is 1:31. ADM teachers and K-3 TAs are based on enrollment including Montessori Pre-K, excluding Bright Beginnings (BB) Pre-K and excluding Exceptional Children (EC) self-contained students. Elementary Arts Ed. teachers are based on enrollment including Montessori Pre-K. Other support positions are based on total enrollment.

## CHARLOTTE-MECKLENBURG BOARD OF EDUCATION 2022-2023 SCHOOL ALLOTMENT FORMULAS 6TH-12TH GRADE SCHOOLS

Position	Grade	Teacher/Student Ratio
ADM Teacher - Base Allotment [Based on student enrollment (no weight); 1 "base" allotment position may be converted to cash]	6th 7th-8th 9th 10th-12th	1:23 students 1:22.5 students 1:24.5 students 1:26.5 students
ISS Assistant		1 per school
Admininistrative Student Intervention Assistant (ASIA)		1 per school
Assistant Principal		1 per school 2 per 851-1,700 students 3 per 1,701-2,550 students 4 per 2,551+ students
Counselor		2 per school (1 MS, 1 HS) 3rd position if: 6-12 enrollment of 951+ (3rd position will be allocated at the grade level with the greatest number of students)
Media Coordinator		1 per school
Academic Facilitator		1 per school
Facilitator (unspecified)		1 per school
Instructional Acct. Facilitator (IAF)		1 per school
Technology Facilitator		1 per school
Band Teacher		1 per school
Orchestra Teacher		.5 per school
Secretaries [ES and PreK-6: one 12 month position; MS and PreK-8: two 12 month positions; HS, 6-12 and PreK-12: three 12 month positions]		5 per school 6 per 1,501-2,500 students 7 per 2,501+ students

Note: ADM Teacher/SWS Allotment - Student Weighted Staffing (SWS) positions are allocated based on Concentration of Need Tiers. Schools are placed into tiers based on Identified Student Percentages (ISP). Tiers 2, 3 and 4 have associated weights (.30, .35 and .40 respectively), which are applied to the " identified students" meaning those who meet certain criteria for economic disadvantaged (homeless, runaway, migrant, Head Start/Even Start, etc.). The allotment ratio for SWS may vary from year to year based on the number of SWS-eligible students (additional resources based on student need). The current allotment ratio is 1:31. ADM teachers and K-3 TAs are based on enrollment including Montessori Pre-K, excluding Bright Beginnings (BB) Pre-K and excluding Exceptional Children (EC) self-contained students. Elementary Arts Ed. teachers are based on enrollment including Montessori Pre-K. Other support positions are based on total enrollment.

# CHARLOTTE-MECKLENBURG BOARD OF EDUCATION 2022-2023 STATE TEACHER SALARY SCHEDULE NON-NBPTS

#### **BACHELOR "A" CERTIFICATE**

YEARS OF EXPERIENCE	STA	NNUAL TE BASE MOUNT	PERCENT OF ANNUAL STATE BASE AMOUNT	ANNUAL LOCALLY PAID BASE AMOUNT		BASE	TEN MONTH E ANNUAL ALARY
0	\$	37,000.00	17.81%	\$	6,590.00	\$	43,590.00
1	\$ \$	38,000.00	17.36%	\$	6,595.00	\$	44,595.00
2	\$	39,000.00	17.39%	\$	6,782.00	\$	45,782.00
3	\$	40,000.00	17.11%	\$	6,843.00	\$	46,843.00
4	\$	41,000.00	17.39%	\$	7,131.00	\$	48,131.00
5	\$\$\$\$\$\$\$	42,000.00	16.99%	\$ \$ \$ \$ \$ \$ \$ \$	7,136.00	\$	49,136.00
6	\$	43,000.00	17.04%	\$	7,327.00	\$	50,327.00
7	\$	44,000.00	16.66%	\$	7,332.00	\$ \$ \$	51,332.00
8	\$	45,000.00	16.72%	\$	7,522.00	\$	52,522.00
9	\$	46,000.00	16.59%	\$	7,631.00	\$	53,631.00
10	\$	47,000.00	16.75%	\$	7,873.00	\$	54,873.00
11	\$	48,000.00	16.41%	\$	7,878.00	\$	55,878.00
12	\$	49,000.00	16.66%	\$	8,165.00	\$	57,165.00
13	\$	50,000.00	16.37%	\$	8,183.00	\$	58,183.00
14	\$ \$ \$ \$ \$	51,000.00	17.04%	\$ \$ \$ \$ \$ \$	8,689.00	\$	59,689.00
15	\$	52,000.00	16.96%	\$	8,820.00	\$	60,820.00
16	\$	52,000.00	17.97%	\$	9,345.00	\$	61,345.00
17	\$	52,000.00	17.97%	\$ \$	9,345.00	\$	61,345.00
18	\$ \$ \$ \$ \$	52,000.00	18.12%	\$	9,421.00	\$	61,421.00
19	\$	52,000.00	18.60%	\$ \$ \$	9,672.00	\$	61,672.00
20	\$	52,000.00	18.98%	\$	9,871.00	\$	61,871.00
21	\$	52,000.00	18.98%	\$	9,871.00	\$	61,871.00
22		52,000.00	19.36%	\$	10,068.00	\$	62,068.00
23	\$ \$ \$ \$ \$	52,000.00	19.36%	\$	10,068.00	\$	62,068.00
24	\$	52,000.00	20.39%	\$ \$	10,605.00	\$	62,605.00
25	\$	54,000.00	19.66%	\$	10,617.00	\$	64,617.00
26	\$	54,000.00	20.66%	\$	11,157.00	\$	65,157.00
27	\$	54,000.00	20.66%	\$	11,157.00	\$	65,157.00
28	\$	54,000.00	20.66%	\$	11,157.00	\$	65,157.00
29	\$ \$	54,000.00	22.93%	\$ \$	12,382.00	\$	66,382.00
30	\$	54,000.00	22.93%	\$	12,382.00	\$	66,382.00
31	\$	54,000.00	23.94%	\$	12,926.00	\$	66,926.00
32	\$	54,000.00	23.94%	\$	12,926.00	\$	66,926.00
33	\$	54,000.00	23.94%	\$	12,926.00	\$	66,926.00
34	\$ \$ \$ \$	54,000.00	23.94%	\$	12,926.00	\$	66,926.00
35+	\$	54,000.00	23.94%	\$	12,926.00	\$	66,926.00

# CHARLOTTE-MECKLENBURG BOARD OF EDUCATION 2022-2023 STATE TEACHER SALARY SCHEDULE NON-NBPTS

YEARS OF EXPERIENCE	ANNUAL STATE BASE AMOUNT		OF STATE BASE		PERCENT OF ANNUAL STATE BASE AMOUNT	LOCA E	INUAL ILLY PAID BASE IOUNT	BASE	TEN MONTH ANNUAL
0	\$	40,700.00	18.31%	\$	7,453.00	\$	48,153.00		
1	\$	41,800.00	17.84%	\$	7,458.00	\$	49,258.00		
2	\$	42,900.00	17.88%	\$	7,671.00	\$	50,571.00		
3	\$	44,000.00	17.59%	\$	7,739.00	\$	51,739.00		
4	\$	45,100.00	17.87%	\$	8,060.00	\$	53,160.00		
5	\$	46,200.00	17.46%	\$	8,067.00	\$	54,267.00		
6	\$	47,300.00	17.51%	\$	8,282.00	\$	55,582.00		
7	\$	48,400.00	17.13%	\$	8,289.00	\$	56,689.00		
8	\$	49,500.00	17.18%	\$	8,504.00	\$	58,004.00		
9	\$	50,600.00	17.05%	\$	8,625.00	\$	59,225.00		
10	\$	51,700.00	17.21%	\$	8,897.00	\$	60,597.00		
11	\$	52,800.00	16.91%	\$	8,930.00	\$	61,730.00		
12	\$	53,900.00	17.12%	\$	9,228.00	\$	63,128.00		
13	\$	55,000.00	16.94%	\$	9,318.00	\$	64,318.00		
14	\$	56,100.00	17.49%	\$	9,813.00	\$	65,913.00		
15	\$	57,200.00	18.06%	\$ \$	10,331.00	\$	67,531.00		
16	\$	57,200.00	19.09%	\$	10,920.00	\$	68,120.00		
17	\$	57,200.00	19.09%	\$	10,920.00	\$	68,120.00		
18	\$	57,200.00	19.09%	\$	10,920.00	\$	68,120.00		
19	\$	57,200.00	19.09%	\$	10,920.00	\$	68,120.00		
20	\$	57,200.00	19.47%	\$	11,139.00	\$	68,339.00		
21	\$	57,200.00	20.19%	\$	11,550.00	\$	68,750.00		
22	\$	57,200.00	20.19%	\$	11,550.00	\$	68,750.00		
23	\$	57,200.00	20.19%	\$	11,550.00	\$	68,750.00		
24	\$	57,200.00	20.90%	\$	11,957.00	\$	69,157.00		
25	\$	59,400.00	20.15%	\$	11,969.00	\$	71,369.00		
26	\$	59,400.00	21.17%	\$	12,573.00	\$	71,973.00		
27	\$	59,400.00	21.17%	\$	12,573.00	\$	71,973.00		
28	\$	59,400.00	21.17%		12,573.00	\$	71,973.00		
29	\$	59,400.00	23.43%	\$ \$	13,919.00	\$	73,319.00		
30	\$	59,400.00	23.43%	\$	13,919.00	\$	73,319.00		
31	\$	59,400.00	24.44%	\$	14,517.00	\$	73,917.00		
32	\$	59,400.00	24.44%	\$	14,517.00	\$	73,917.00		
33	\$	59,400.00	24.44%	\$	14,517.00	\$	73,917.00		
34	\$	59,400.00	24.44%	\$	14,517.00	\$	73,917.00		
35+	\$	59,400.00	24.44%	\$	14,517.00	\$	73,917.00		

#### **BACHELOR "M" CERTIFICATE**

# CHARLOTTE-MECKLENBURG BOARD OF EDUCATION 2022-2023 STATE TEACHER SALARY SCHEDULE NBPTS

YEARS OF EXPERIENCE	STA	NNUAL TE BASE MOUNT	PERCENT OF ANNUAL STATE BASE AMOUNT	ANNUAL LOCALLY PAID BASE AMOUNT		BAS	TEN MONTH E ANNUAL ALARY
0		N/A	N/A		N/A		N/A
1		N/A	N/A		N/A		N/A
2		N/A	N/A		N/A		N/A
3	\$	44,800.00	17.35%	\$	7,773.00	\$	52,573.00
4	\$	45,920.00	17.39%	\$	7,986.00	\$	53,906.00
5	\$	47,040.00	16.99%	\$	7,993.00	\$	55,033.00
6	\$	48,160.00	17.04%	\$	8,207.00	\$	56,367.00
7	\$	49,280.00	16.66%	\$	8,212.00	\$	57,492.00
8	\$	50,400.00	16.72%	\$	8,426.00	\$	58,826.00
9	\$	51,520.00	16.59%	\$	8,548.00	\$	60,068.00
10	\$	52,640.00	16.75%	\$	8,819.00	\$	61,459.00
11	\$	53,760.00	16.41%	\$	8,824.00	\$	62,584.00
12	\$	54,880.00	16.67%	\$	9,147.00	\$	64,027.00
13	\$	56,000.00	16.34%	\$	9,153.00	\$	65,153.00
14	\$	57,120.00	17.04%	\$	9,732.00	\$	66,852.00
15	\$	58,240.00	16.95%	\$	9,870.00	\$	68,110.00
16	\$	58,240.00	18.03%	\$	10,500.00	\$	68,740.00
17	\$	58,240.00	18.03%		10,500.00	\$	68,740.00
18	\$	58,240.00	18.12%	\$	10,551.00	\$	68,791.00
19	\$	58,240.00	18.60%	\$ \$ \$	10,833.00	\$	69,073.00
20	\$	58,240.00	18.98%	\$	11,055.00	\$	69,295.00
21	\$	58,240.00	18.98%	\$	11,055.00	\$	69,295.00
22	\$	58,240.00	19.36%	\$	11,278.00	\$	69,518.00
23	\$	58,240.00	19.36%	\$	11,278.00	\$	69,518.00
24	\$	58,240.00	20.39%	\$	11,878.00	\$	70,118.00
25	\$	60,480.00	19.66%	\$	11,891.00	\$	72,371.00
26	\$	60,480.00	20.66%	\$	12,497.00	\$	72,977.00
27	\$	60,480.00	20.66%	\$	12,497.00	\$	72,977.00
28	\$	60,480.00	20.66%	\$	12,497.00	\$	72,977.00
29	\$	60,480.00	22.93%	\$ \$	13,868.00	\$	74,348.00
30	\$	60,480.00	23.94%	\$	14,477.00	\$	74,957.00
31	\$	60,480.00	23.94%	\$	14,477.00	\$	74,957.00
32	\$	60,480.00	23.94%	\$	14,477.00	\$	74,957.00
33	\$	60,480.00	23.94%	\$	14,477.00	\$	74,957.00
34	\$	60,480.00	23.94%	\$	14,477.00	\$	74,957.00
35+	\$	60,480.00	23.94%	\$	14,477.00	\$	74,957.00

#### **BACHELOR "A" CERTIFICATE**

#### NBPTS: National Board Professional Teaching Standards certification

# CHARLOTTE-MECKLENBURG BOARD OF EDUCATION 2022-2023 STATE TEACHER SALARY SCHEDULE NBPTS

YEARS OF EXPERIENCE	STA	NNUAL TE BASE MOUNT	PERCENT OF ANNUAL STATE BASE AMOUNT	LOCA E	ANNUAL LOCALLY PAID BASE AMOUNT		TEN MONTH E ANNUAL ALARY
0		N/A	N/A		N/A		N/A
1		N/A	N/A		N/A	N/A	
2		N/A	N/A		N/A		N/A
3	\$	48,800.00	17.83%	\$	8,701.00	\$	57,501.00
4	\$	50,020.00	17.87%	\$	8,941.00	\$	58,961.00
5	\$	51,240.00	17.46%	\$	8,947.00	\$	60,187.00
6	\$	52,460.00	17.51%	\$	9,186.00	\$	61,646.00
7	\$	53,680.00	17.13%	\$	9,193.00	\$	62,873.00
8		54,900.00	17.18%	\$ \$	9,432.00	\$	64,332.00
9	\$ \$	56,120.00	17.05%		9,567.00	\$	65,687.00
10	\$	57,340.00	17.21%	\$	9,869.00	\$	67,209.00
11	\$	58,560.00	16.91%	\$	9,904.00	\$	68,464.00
12	\$	59,780.00	17.12%	\$	10,235.00	\$	70,015.00
13	\$	61,000.00	16.94%	\$	10,335.00	\$	71,335.00
14	\$ \$	62,220.00	17.49%	\$	10,884.00	\$	73,104.00
15	\$ \$	63,440.00	18.05%	\$	11,450.00	\$	74,890.00
16	\$	63,440.00	19.12%	\$	12,128.00	\$	75,568.00
17	\$	63,440.00	19.12%	\$	12,128.00	\$	75,568.00
18	\$	63,440.00	19.12%	\$	12,128.00	\$	75,568.00
19	\$	63,440.00	19.12%	\$	12,128.00	\$	75,568.00
20	\$	63,440.00	19.47%	\$	12,354.00	\$	75,794.00
21	\$	63,440.00	20.19%	\$	12,810.00	\$	76,250.00
22	\$	63,440.00	20.19%	\$	12,810.00	\$	76,250.00
23	\$	63,440.00	20.19%	\$	12,810.00	\$	76,250.00
24	\$	63,440.00	20.91%	\$	13,263.00	\$	76,703.00
25	\$ \$	65,880.00	20.15%	\$	13,276.00	\$	79,156.00
26	\$	65,880.00	21.17%	\$	13,945.00	\$	79,825.00
27	\$	65,880.00	21.17%	\$	13,945.00	\$	79,825.00
28	\$	65,880.00	21.17%	\$	13,945.00	\$	79,825.00
29	\$	65,880.00	23.43%	\$	15,438.00	\$	81,318.00
30	\$	65,880.00	23.43%	\$	15,438.00	\$	81,318.00
31	\$	65,880.00	24.44%	\$	16,102.00	\$	81,982.00
32	\$	65,880.00	24.44%	\$	16,102.00	\$	81,982.00
33	\$	65,880.00	24.44%	\$	16,102.00	\$	81,982.00
34	\$	65,880.00	24.44%	\$	16,102.00	\$	81,982.00
35+	\$	65,880.00	24.44%	\$	16,102.00	\$	81,982.00

#### MASTER "M" CERTIFICATE

#### NBPTS: National Board Professional Teaching Standards certification

# CHARLOTTE-MECKLENBURG BOARD OF EDUCATION 2022-2023 STATE PSYCHOLOGIST SALARY SCHEDULE

## MASTER "M" CERTIFICATE

YEARS OF EXPERIENCE	STA	NNUAL TE BASE MOUNT	BASE STATE BASE BASE		M BASE	AL TEN ONTH ANNUAL ALARY	
0	\$	49,700.00	21.03%	\$	10,452.00	\$	60,152.00
1	\$	50,800.00	21.09%	\$	10,713.00	\$	61,513.00
2	\$	51,900.00	21.14%	\$	10,974.00	\$	62,874.00
3	\$	53,000.00	21.20%	\$	11,235.00	\$	64,235.00
4	\$	54,100.00	21.25%	\$ \$ \$	11,496.00	\$	65,596.00
5	\$	55,200.00	22.33%	\$	12,325.00	\$	67,525.00
6	\$	56,300.00	22.38%	\$	12,598.00	\$	68,898.00
7	\$	57,400.00	22.43%		12,872.00	\$	70,272.00
8	\$	58,500.00	22.47%	\$ \$	13,147.00	\$	71,647.00
9	\$	59,600.00	22.52%	\$	13,421.00	\$	73,021.00
10	\$	60,700.00	23.06%	\$	13,998.00	\$	74,698.00
11	\$	60,700.00	24.30%	\$	14,753.00	\$	75,453.00
12	\$	60,700.00	24.30%	\$	14,753.00	\$	75,453.00
13	\$	60,700.00	24.30%	\$	14,753.00	\$	75,453.00
14	\$	60,700.00	24.30%	\$ \$ \$	14,753.00	\$	75,453.00
15	\$	60,700.00	24.30%	\$	14,753.00	\$	75,453.00
16	\$	60,700.00	25.26%	\$	15,330.00	\$	76,030.00
17	\$	60,700.00	25.26%	\$ \$	15,330.00	\$	76,030.00
18	\$	60,700.00	25.26%		15,330.00	\$	76,030.00
19	\$	60,700.00	25.26%	\$ \$	15,330.00	\$	76,030.00
20	\$	62,900.00	24.37%		15,330.00	\$	78,230.00
21	\$	62,900.00	25.37%	\$	15,960.00	\$	78,860.00
22	\$	62,900.00	25.37%	\$ \$ \$	15,960.00	\$	78,860.00
23	\$	62,900.00	25.37%	\$	15,960.00	\$	78,860.00
24	\$	62,900.00	25.37%	\$	15,960.00	\$	78,860.00
25	\$	67,620.00	24.84%	\$	16,800.00	\$	84,420.00
26	\$	67,620.00	25.47%	\$	17,220.00	\$	84,840.00
27	\$	67,620.00	25.47%	\$	17,220.00	\$	84,840.00
28	\$	67,620.00	25.47%	\$	17,220.00	\$	84,840.00
29	\$	67,620.00	25.47%	\$	17,220.00	\$	84,840.00
30	\$	67,620.00	25.47%	\$ \$ \$ \$ \$ \$	17,220.00	\$	84,840.00
31	\$	67,620.00	25.47%	\$	17,220.00	\$	84,840.00
32	\$	67,620.00	25.47%	\$	17,220.00	\$	84,840.00
33	\$	67,620.00	25.47%	\$	17,220.00	\$	84,840.00
34	\$	67,620.00	25.47%	\$	17,220.00	\$	84,840.00
35+	\$	67,620.00	25.47%	\$	17,220.00	\$	84,840.00

CHARLOTTE-MECKLENBURG BOARD OF EDUCATION

# AFTER SCHOOL ENRICHMENT, TUTOR, TITLE I AND AVID PROGRAM SALARY SCHEDULE FOR 2021-2022

# After School Enrichment Program

Site Coordinator	Entry	\$19.35	per hour
Lead Associate	Entry	\$16.50	per hour
Teaching Associate	Entry	\$15.89	per hour
Assistant	Entry	\$15.00	per hour
Tutor		\$19.77	per hour

## **AVID Program**

Tutor	\$13.22	per hour

#### SENIOR HIGH SCHOOL PROGRAMS COACHING STIPENDS 2022-23

		СІ	<b>WS</b> ***	Wake County	Guilford County	Cumberland County	Winston/ Forsyth County	Gaston County
Athletic Director		w/CAA w/C 11-mont +\$1,60 AD A Positior	20; 7657.20 CMAA; ths; ½ load; 0/mileage. ssistant n 600 each t season	(1) 12 mos. + 17,310-22,257 ½ load	(1) 12mos. + 3800-5800 ½ load (may use opt. Coach)	(1) 12 mos. Asst. Principal's are A. D.'s they also receive an additional \$300 a month	(1) 12 MOS. + 8400-16,020 ½ load (1) 4240-8090	(1) 5000-6250 11 months + teach one class
	lleed	(1)	5,006	(1) 5,770-7,419	(1) 3,400-5,700+	(4) 0.005 0.740*	(4) 0.040.0405	(4) 0 500 4 075
Football	Head	. ,	2,446	(5) 4,328-5,976	(2) 1,800-2,700+	<ul> <li>(1) 2,805-3,718*</li> <li>(7) 4,570,0,400*</li> </ul>	(1) 3,216-6,125	(1) 3,500-4,375
	Assistant	(0)	2,440	(0) 4,020 0,010	(3) 1,300-2,700+	(7) 1,570-2,123*	<ul><li>(1) 2,020-3,860</li><li>(8) 1,841,2,510</li></ul>	(1) 2,000-2,500
Basketball Hea	Head	(2)	3,453	(2) 4,328-5,976	(2) 2,300-4,000	(2) 2,189-3,410*	<ul><li>(8) 1,841-3,510</li><li>(1) 2,608-4,964*</li></ul>	(2) 2,300-2,875
Daskeiball	Asst	(2)	1,798	(2) 2,885-4,534	(4) 1,200-2,100	(4) 1,012-1,470*	<ul><li>(1) 2,000-4,904</li><li>(3) 1,420-2,700*</li></ul>	<ul><li>(2) 2,300-2,073</li><li>(4) 900-1,500</li></ul>
	Head	(1)	3,453	(1) 4,328-5,976	(1) 1,800-3,000	(1) 1,507-2,123*	(1) 1,883-3,591	(1) 2,000-2,500
Daseball	Assistant	(2)	1,798	(1) 2,885-4,534	(2) 900-1,750	<ul><li>(1) 1,307-2,123</li><li>(2) 759-1,067*</li></ul>	(1) 1,088-2,086	<ul><li>(1) 2,000-2,300</li><li>(2) 900-1,500</li></ul>
Track	Head	(3)	3,453	(2) 4,328-5.976	(2) 1,500-2,500	(2) 1,254-1,551*	(1) 1,876-3,567	(2) 2,000-2,500
HACK	Assistant		1,798	(2) 2,885-4,534	(2) 900-1,850	(2) 759-1,067*	(3) 1,087-2,086	<ul><li>(2) 2,000 2,000</li><li>(2) 900-1,500</li></ul>
Wrestling	Head	(1)	3,453	(1) 4,328-5,976	(1) 1,800-2,700	(1) 1,250-1,551*	(1) 2,155-4,104	(2) 2,000-2,500
	Assistant	(1)	1,798		(1) 900-1,700	(1) 759-1,067*	(2) 1,244-2,384	(2) 900-1,125
Soccer	Head	(1)	3,453	(1) 4,328-5,976	(1) 1,500-2,250+	(1) 1,001-1,342*	(1) 1,876-3,567	(1) 2,000-2,500
	Assistant	(1)	1,798	(1) 2,885-4,534	(2) 900-1,600+	(1) 759-1,067*	(2) 1,088-2,086	(2) 900-1,500
Softball	Head	(1)	3,453	(1) 4,328-5,976	(1) 1,800-3,000	(1) 1,507-2,123*	(1) 1,883-3,591	(1) 2,000-2,500
	Assistant	(2)	1,798	(1) 2,885-4,534	(2) 900-1,750	(2) 759-1,067*	(2) 1,088-2,086	(2) 900-1,500
Swimming	Head	(1)	3,453	(1) 4,328-5,976	(1) 1,500-2,250	(2) 770-1067*	(1) 1,888-3,608	(1) 1,200-1,500
-	Assistant	(1)	1,493+		(1) 800-1,200			(1) 900-1,125
Tennis		(1)	2,158	(1) 2,885-4,534	(1) 1,000-2,000+	(1) 847-1,144*	(1) 1,155-2,202	(1) 1,200-1,500
Golf		(1)	2,158	(1) 2,885-4,534	(1) 900-1,750	(1) 847-1,144*	(1) 1,155-2,202	(1) 1,200-1,500
Cross Country	Head	(2)	2,158	(1) 2,885-4,534	(1) 1,000-1,900+	(2) 847-1,144*	(2) 1,876-3,567	(2) 1,200-1,500
,					(1) 700-1,050		(1) 1,087-2,086	
Volleyball	Head	(1)	3,453	(1) 4,328-5,976	(1) 1,400-2,200+	(1) 847-1,144*	(1) 1,595-3,048	(1) 2,000-2,500
	Assistant	(1)	1,798	(2) 2,885-4,534	(1) 800-1,600+	(1) 605-902*	(2) 1,015-1,936	(1) 1,200-1,500
Cheerleader Coach	Varsity	(2)	2,158	(1) 8,656-11,952	(1) 2,000-3,400+	(1) 1,419-1,881*	(1) 2,520-4,802	(1) 1,200-1,500
		(2)	1,223	(1) 5,770-9,068	(1) 1,500-2,400+	(1) 1,100-1,628*	(2) 1,820-3,458	(1) 900-1,125
Athletic Trainers Ctfd./Non-ctfd.	Assistant	(1)	2,589	(1) 17,310-22,257	(1) 4,800-7,200+	(2) 3,839-4,455+*	(1) 4,125-7,865	(1) 650-2,500
				(1) 12,984-17,298	(1) 3,600-5,400+	(1) 2,904-3,520*	(1) 2,664-5,085	
					(1) 1,900-2,850+			

() = # of Allotted Coaches

+ = Pre-Season Supplement also. (Cumberland -  $\frac{1}{2}$  to  $\frac{1}{3}$  mo. Pay)

\* = Post-Season Supplement also (Cumberland - 10% of listed supplement per week inplayoffs)

This page left blank intentionally.



Board of Education 600 East Fourth Street Charlotte, NC 28202 Phone: 980-343-5139 Fax: 980-343-7128 www.cms.k12.nc.us